1.General Information4a.Purpose4b.Applicability4c.Furlough Resources4d.Reasons for Furlough4	
b.Applicability4c.Furlough Resources4	
c. Furlough Resources 4	
d Descons for Furlough 4	
u. Reasons for Furiougn 4	
e. Guide to Processing Personnel Actions (GPPA) Instructions 6	
f.DCPDS Functionality8	
g. Steps to Processing a Furlough 10	
2.DCPDS Employee Statuses13	
3.Assignment Effective Start Date13	
4.Furlough Indicator EIT14	
a. Furlough Indicator EIT General Information 14	
b. Furlough Indicator EIT Tables 14	
c. Shutdown Furlough Indicator Data Element 17	
d. Shutdown Furlough Excepted Indicator Data Element 18	
e. Shutdown Furlough Exempt Indicator Data Element 19	
f.Administrative Furlough Indicator Data Element21	
g. Administrative Furlough Excepted Indicator Data Element 22	
h. Furlough Indicator – Pay500 Data Element 23	
i. Furlough Action Effective Date Data Element 24	
j. Furlough NTE Date Data Element 24	
k. Furlough Start Date – Non-continuous Furlough Data Element 25	
I.Furlough End Date – Non-continuous Furlough Data Element25	
m. Furlough Hours – Non-continuous Furlough Data Element 26	
5. Additional Leave Info EIT 27	
a. Additional Leave Info EIT General Information 27	
b. Furlough Used PP 27	
c. Furlough Accumulated Hours 27	
6. Furlough Indicator RPA Update EIT 28	_
a. Furlough Indicator RPA Update EIT 28	
b. RPA Families 28	
c. Furlough Indicator RPA Update EIT Business Rules 28	

Page 1 As of February 27, 2024

Secti	ion			Page #					
7.	Mas	s Furlou	1gh Process	32					
	a.	Mass 1	Furlough Process General Information	32					
	b.	Furlou	ugh Indicator Mass Update Process General Information	32					
	c.	Furlou	ugh Indicator Mass Upload Process	33					
		(1) F	Furlough Indicator Mass Upload Process General Information	33					
		(2) F	Furlough Indicator Mass Upload Process File Format	33					
		(3) F	Furlough Indicator Mass Upload Page	34					
		(4) E	Executing the Process	34					
		(5) P	Process Log Entries	35					
			Population of the Furlough Indicator Mass Update Process Preview Screen	38					
	d.		ugh Indicator Mass Update Process	39					
	u .		Furlough Indicator Mass Update Process General Information	<u> </u>					
	+		Furlough Indicator Mass Update Process Region	<u> </u>					
	+		Furlough Indicator Mass Update Process Selection Criteria	<u> </u>					
			Region	41					
		(4) F	Furlough Indicator Mass Update Process Preview Button	42					
		(5) F	Furlough Indicator Mass Update Process Execute Button	47					
		(6) F	Furlough Indicator Mass Update Process Log	47					
8.	Non Pay/Duty RPA (Manual RPA Process)								
	a.	a. Legal Authority Codes that apply to both NOA 471 and 472							
	b.								
	c.	NOA 472 – Furlough NTE (Continuous Furlough)							
	d.	Remai	rks for NOA 471 and NOA 472	56					
9.	Mass Furlough Process – Pay500 Only								
	a.	Mass 1	Furlough Process – Pay500 Only General Information	57					
		(1) P	Purpose of the Mass Furlough Process – Pay500 Only	57					
		(2) (2)	Cancellation/Return to Duty Action (RTD)	57					
			Automatic Record Selection	57					
		(4) T	Type of Actions	58					
			Navigation Screen for the Mass Furlough Process – Pay500 Only	58					
	b.	-	Furlough Process – Pay 500 Region	59					
	c.		Furlough Process – Pay500 Only Selection Criteria Region	60					
	d.		Furlough Process – Pay500 Only Preview Button	61					
	e.		Furlough Process – Pay500 Only Execute Button	64					
	f.		Furlough Process – Pay500 Only Process Log	67					
	g.		0 Screenshots	68					
10.	Mas	s Load N	Non-Continuous Furlough Dates Process	70					
	a.	Mass 1	Load Non-Continuous Furlough Dates Process General	70					
	 h	Inforn Magal		70					
	b.		Load Non-Continuous Furlough Dates Upload File	70					
11.	с.		Load Non-Continuous Furlough Dates Page ay Duty Status Process (NOA 471 and 472)	<u>71</u> 76					

Page 2 As of February 27, 2024

Secti	ion		Page #
	a.	Mass Non Pay Duty Status Process General Information	76
	b.	Mass Non Pay Duty Status Process Region	78
	c.	Mass Non Pay Duty Status Process Source Criteria Region	81
	d.	Mass Non Pay Duty Status Process LACs/Remarks	83
	e.	Mass Non Pay Duty Status Process Preview Button	86
	f.	Mass Non Pay Duty Status Process Execute Button	92
	g.	Mass Non Pay Duty Status Process Log	94
	h.	Mass Non Pay Duty Status Process Consummation of RPAs	97
12.	Ma	ss Return to Duty (NOA 292)	98
	a.	Mass Return to Duty (NOA 292) General Information	98
	b.	Mass Return to Duty Process Region	98
	c.	Mass Return to Duty Process Source Criteria Region	99
	d.	Mass Return to Duty Process LACs/Remarks	100
	e.	Mass Return to Duty Process Preview Button	101
	f.	Mass Return to Duty Process Execute Button	102
	g.	Mass Return to Duty Process Log	103
	h.	Mass Return to Duty Process Consummation of RPAs	103
13.	CR	T/SCR/PR	104
14.	Glo	ssary of Changes	110
Inde	x		112

1. General Information

a. **Purpose** – The purpose of this users guide is to provide HR Specialists with the information needed in order to effectively track employees and process actions on employees subject to furlough. This guide provides the steps necessary to process a furlough as well as information on the data elements and processes associated with furlough.

b. Applicability

- (1) All of the data fields are available to all serviced agencies
- (2) The business rules apply only to DoD agencies. This excludes BBG(SOID = "VO") and EOP (SOID "EO")
- (3) This applies only to Position Type = "APPR" and "TECH" LN, NAF, AGR, EXT and MIL positions are excluded.

c. Furlough Resources

- (1) OPM Furlough Guidance <u>https://www.opm.gov/policy-data-oversight/pay-leave/furlough-guidance/</u>
- (2) 5CFR 351.604 Use of Furlough
- (3) 5CFR 752 Subpart D Regulatory Requirements for Removal, Suspension for More than 14 Days, Reduction in Grade or Pay, Furlough for 30 Days or Less
- (4) Guide to Processing Personnel Actions (GPPA) Chapters 15 and 16
- (5) Deputy Secretary of Defense Furlough Guidance https://www.dcpas.osd.mil/policy/compensation/furlough
- (6) 31 USC 1341(c) Limitations on expending and obligating amounts –
 (Public Law 116-1 Government Employee Fair Treatment Act of 2019 dated January 1, 2016)
- **d. Reasons for Furlough** There are two different reasons for furlough: Shutdown Furlough (Lapse of Appropriations Furlough) and Administrative Furlough (Sequestration).
 - (1) Shutdown/Lapse of Appropriations Furlough
 - (a) Definition When an agency no longer has the necessary funds to operate and must shut down those activities which are not excepted pursuant to the Antideficiency Act. This normally occurs when funds are not available through an appropriations law or continuing resolution.
 - (b) Types of employees:
 - 1. Excepted Employees: Employees whose positions are funded through annual appropriations who are nonetheless

Page 4 As of February 27, 2024

Section 1 – General Information

excepted from the furlough because they are performing work that, by law, may continue to be performed during a lapse in appropriations. Excepted employees include employees who are performing emergency work involving the safety of human life or the protection of property or performed certain other types of excepted work.

- 2. Exempt Employees: Employees whose positions are not funded by annual appropriated funds.
- 3. Neither Excepted nor Exempt Employees who are funded through annual appropriations but are not designated as excepted are barred from working during a shutdown, except to perform minimal activities as necessary to execute an orderly suspension of agency operations related to non-excepted activities. These employees will be furloughed.
- Public Law 116-1 Government Employee Fair Treatment Act of 2019 dated January 1, 2019
 - 1. Applies to any lapse in appropriations that begins on or after December 22, 2018
 - 2. Each employee of the United States Government or of a District of Columbia public employer furloughed as a result of a covered lapse in appropriations shall be paid for the period of the lapse in appropriations and each excepted employee who is required to perform work during a covered lapse in appropriations shall be paid for such work, at the employee's standard rate of pay, at the earliest date possible after the lapse in appropriations ends, regardless of scheduled pay dates, and subject to the enactment of appropriations Acts ending the lapse.
- (2) Administrative Furlough (Sequestration)
 - (a) Definition: An administrative furlough is a planned event by the agency which is designed to absorb reductions necessitated by downsizing, reduced funding, lack of work, or any other budget situation other than a lapse in appropriations.
 - (b) Types of Employees: Agencies are responsible for identifying the employees affected by administrative furloughs based on budget conditions, funding sources, mission priorities (including the need to perform emergency work involving the safety of human life or protection of property), and other factors.
 - (c) Documentation of an Administrative Furlough

Page 5 As of February 27, 2024

- 1. Per OPM instructions, SF-50s are generated at the on-set of the furlough.
- During an Administrative Furlough either a NOA 471 Furlough (non-continuous) or NOA 472 – Furlough NTE can be used.

e. Guide to Processing Personnel Actions (GPPA) Instructions

- (1) There are two different NOAs associated with Furlough:
 - (a) NOA 471 Furlough (Non-continuous)
 - 1. Definition: Furlough that occurs during parts of one or more pay periods which is interrupted by days in a pay and duty status (i.e., furlough on non-consecutive days).
 - Use of NOA 471 NOA 471 is only appropriate for an Administrative Furlough and is not used for a Lapse of Appropriations Furlough
 - NOA 292 Return to Duty from Nonpay Status a Standard Form 50 Return to Duty is not needed for a noncontinuous furlough IAW GPPA Chapter 16

4. Required Remarks

- a. M72 Reason for Furlough: (_____) AND
- b. M73 To be furloughed (*list dates*) for a total of (*number*) hours *OR*
- c. M75 On March 29, 2013, OPM issued GPPA Update 62 effective April 7, 2013 adding this remark – To be furloughed on discontinuous days between (*beginning date of furlough period*) and (*ending date of furlough period*) not to exceed a maximum of (*number of hours*) during the furlough period. You will be notified of the specific date(s) that you will be furloughed during each pay period.
- 5. Additional Remarks The following remarks are required if the following conditions are met:
 - a. G33 If Nature of action code is 430, 450, 452, 460, 471 or 472 and the employee is on a full-time or part-time work schedule, then the required remark is G33 Service credit for retirement, reduction in force, and leave accrual continues for up to a maximum of 6 calendar months of nonpay time per calendar year.
 - b. B72 If Nature of action code is 430, 450, 452, 460, 471 or 472 and the employee has Federal Employees Group Life Insurance coverage then the

Page 6 As of February 27, 2024

Section 1 – General Information

required remark is B72 –FEGLI coverage continues until your time in nonpay status totals 12 months. (If while in nonpay status you receive pay during any part of a pay period, you are not considered to be in nonpay status for FEGLI purposes). Contact your servicing Human Resources Office or see the FEGLI Handbook at <u>http://www.opm.gov/insure</u> for detailed information.

- c. B42 If Nature of Action code is 430, 450, 460, 471 or 472 and the employee has Federal Employees Health Benefits Program coverage and is a Schedule D work-study employee who is expected to be in pay status at least one-third of the total time between appointment and completion of the work-study program (see 5CFR 890.303(e)(2)) then the required remark is B42 Health benefits will continue as long as you participate in the work-study program if you pay the employee's share of costs. Contact your serving Human Resources Office or see the FEHB Handbook at https://www.opm.gov/insure for detailed information.
- d. B72 – If Nature of Action code is 430, 450, 460, 471 or 472 and the employee has Federal Employees Health Benefits Program coverage, then the required remark is B72 – If you enter a leave without pay status or any other type of nonpay status or your pay is insufficient to cover your FEHB premium, then you must elect to either: (1) terminate your enrollment in FEHB, or (2) continue it for up to 354 days and agree to pay the premium or incur a debt. If you do not elect to terminate or continue your enrollment, it automatically terminates at the end of the last pay period in which you paid premiums. Contact your servicing Human Resources Office or see the FEHB Handbook at http://www.opm.gov/insure for detailed information.
- (b) NOA 472 Furlough NTE (Continuous)
 - 1. Definition: Furlough on one or more consecutive or continuous days.
 - 2. Use of NOA 472 NOA 472 can be used for either a Lapse of Appropriations or an Administrative Furlough.

Page 7 As of February 27, 2024

Section 1 – General Information

- Return to Duty from Nonpay Status a Standard Form 50 Return to Duty is required for a continuous furlough IAW GPPA Chapter 16.
- 4. Required Remarks:
 - a. M72 Reason for Furlough: (_____).
- Additional Remarks See the remarks as listed in Section 1.e.(1)(a)5. for additional remarks.

f. DCPDS Functionality

- (1) DPCDS Data Elements There are eleven different data elements that are available to track/record whether an employee is subject to furlough. The purpose of and business rules for each data element are explained further in this guide.
 - (a) Furlough Indicator EIT (Person \rightarrow Assignment) (See Section 4)
 - 1. Shutdown Furlough Indicator
 - 2. Shutdown Furlough Excepted Indicator
 - 3. Shutdown Furlough Exempt Indicator
 - 4. Administrative Furlough Indicator
 - 5. Administrative Furlough Excepted Indicator
 - 6. Furlough Indicator Pay500
 - 7. Furlough Action Effective Date
 - 8. Furlough NTE Date.
 - 9. Furlough Start Date Non-continuous Furlough
 - 10. Furlough End Date Non-continuous Furlough
 - 11. Furlough Hours Non-continuous Furlough
 - (b) Additional Leave Info EIT (Person → Others → Finance Info) (See Section 5)
 - 1. Furlough Used PP
 - 2. Furlough Accumulated Hours
- (2) Mass Processes There are five separate mass processes available to HR specialists that can be used in conjunction with furlough. The purpose of and business rules for each mass process are explained further in this guide.
 - (a) Furlough Indicator Mass Upload Process (See Section 7.c.) This process allows users to update employee records through the use of pipe delimited file containing a list of employee records.
 - (b) Furlough Indicator Mass Update Process (See Section 7.d.) This process allows users to update employee records to identify whether an employee is subject to furlough through the use of selection criteria.

Page 8 As of February 27, 2024

- (c) Furlough Indicator Process Pay500 (See Section 9) This process flows an action to DFAS through the Pay500 process to identify those employees subjected to furlough (employees with a Furlough Indicator = "F" or "X") without generating an SF-50 during a Lapse of Appropriations Furlough.
- (d) Mass Load Non-Continuous Furlough Dates (See Section 10) This process allows users to upload a text file containing furlough dates that can be used to populate the M73 Remark in the Mass Non Pay Duty Status Process for NOA 471.
- Mass Non Pay Duty Status Process (See Section 11) This process allows users to process non pay actions when employees are subjected to furlough (NOA 471 or 472).
- (f) Mass Return To Duty Process (See Section 12) This process returns employees to duty status following a continuous furlough (NOA 472).
- (3) Standard DCPDS functionality
 - (a) Searching for specific records within a mass process click F11, enter the name (use % as a wildcard) and click CTRL F11 to find the specific record/records)

Name 📕	FI-KAC-MASS-FURLOUGH	Fulough Action Effective Date	UG-2012	Fulough NTE Date 15-S	EP-2012	Name MFI.	KAC-MASS-FURLOUGH	Effective Date 15 AUC	-2012 Fubs	ugh NTE Date 15.	SEP-2012
3	© <u>A</u> ll Records	O Processed Reco	nis (D Unprocessed Records			Cernberger.	Operations	. O g		
		Empl ID	CPCN	PP-SRS-GR	Furlough Indic	Selection	Name	Empl ID	CPCN	PP-SRS-GR	Futough In
								364227	PTH01.529736	WG-4749-07	
								364341	PTH01.529737	WG-4749-07	
		1						364343	PTH02.529747	GS-8383-86	
						2		364344	PTH04.529766	GS-8322-81	
								364345	PTH04.529767	GS-8322-81	
				_		2		364346	PTH84.529768	GS-8322-81	
					1			364417	PTH02.529825	GS 4399-06	
								364456	PTH02.529826	GS-8399-86	
Ι ο								364457	PTH02.529827	GS-8399-86	
								364458	PTH02.529828	GS-8399-86	1
Î 🗆								364459	PTH02.529829	GS-0399-06	
								364462	PTH03.529758	GS-0802-09	
			_ वार	- 1			Select / Deselect All		CITE CONTRACTO		

Page 9 As of February 27, 2024

Section 1 – General Information

g. Steps to Processing a Furlough

(1) Lapse of Appropriations Furlough Steps

A. Potential Lapse of Appropriations Furlough

B. Lapse of Appropriations Decision Made – Place employees in a non-pay status only – no SF-50s are produced at this time 1. Update/verify Furlough Indicator for all employees (F, X, E)

2. Process Mass Furlough Indicator – Pay500 (Flows a NOA 472 to Payroll Only)
(If Shutdown Furlough Indicator = "F" – Furlough then update Furlough Indicator = Pay500 to "N"
(If Furlough Indicator = "E" – Excepted then update Furlough Indicator – Pay500 to "E"
(Furlough Action Effective Date: 10/2/2015)
(Furlough NTE Date: 10/31/2015

C. Lapse of Appropriations Furlough Ended – Congressional Decision – pay furloughed employees – cancels the furlough action for furloughed and excepted employees

3. Process Mass Furlough Indicator = Pay500 (Flows a NOA 001/472 with the original effective date to Payroll Only) (Furlough Indicator – Pay500 – null)

Section 1 – General Information

(2) Administrative Furlough Steps

A. Potential Administrative Furlough Announced

1. Update/verify Furlough Indicator for all employees (F, E, Null)

B. Administrative Furlough Decision Made – Continuous Furlough – Process SF-50s on employees 2. Process Mass Non-Pay Action NOA 472 for furloughed employees
 Effective Date: 10/1/2015/Furlough NTE 10/15/2015
 M72 Remark: Reason for furlough: (state reason) And
 3. Process Mass Return to Duty Action NOA 292 for furloughed employees

Effective Date: 10/16/2015

OR

Page 11 As of February 27, 2024

Section 1 – General Information

C. Administrative Furlough Decision Made – Non-Continuous Furlough - Process SF-50s on employees

3. Upload Non-continuous Furlough Hours (optional) 4. Process Mass Non-Pay Action NOA 471 for furloughed employees M72 Remark: Reason for furlough: (state reason) M73 Remark: To be furloughed (list dates) for a total of (number) of hours or M75 Remark: To be furloughed on discontinuous days between (beginning date of furlough period) and (ending date of furlough period) not to exceed a maximum of (number of hours) during the furlough period. Prior to the beginning of each pay period your supervisor will inform you of the specific date(s) that you will be furloughed during the pay period." Effective Date: 4/1/2015 Furlough Start Date: 4/1/2015 Furlough End Date: 9/30/2015 **Furlough Hours: 80**

Section 2 – DCPDS Employee Statuses Section 3 – Assignment Effective Start Date

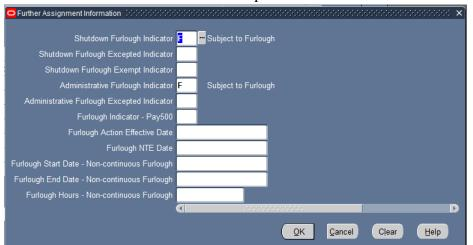
2. DCPDS Employee Statuses – There are four DCPDS employee statuses that may be affected by NOA 471 and NOA 472. Below explains when and how the statuses are changed when processing furlough actions.

Type of Status	NOA 471	NO	A 472
Assignment Status	Remains as is	(1)	Changes to 29 – Furlough
			NTE
		(2)	NOA 292 is required to
			change the Assignment Status
Pay Status	Remains as is	(1)	Changes to G - Nonpay
			Status/Furlough NTE
		(2)	NOA 292 is required to
			change the Pay Status
Duty Status	Remains as is	(1)	Changes to 21 – Over 30 days
			or $22 - 30$ days or less
		(2)	NOA 292 is required to
			change the Duty Status
Type of Employment	Manual RPA process – the user	(1)	User input is required – value
	is required to input a value;		depends on the number of
	however the value should remain		days to be furloughed: $F - 31$
	as it was prior to the furlough		or more consecutive days, S –
	action.		1-14 days or T – 15-30 days
	Mass RPA process – the Type of	(2)	NOA 292 is required to
	Employment remains as is.		change the Type of
			Employment

3. Assignment Effective Start Date – The Assignment Effective Start Date is designed to capture within the employee record every time any changes are made in the assignment or assignment related items. At a minimum, the types of actions captured are all actions where the employee changes positions (promotions, reassignment, change to lower grade), and all actions related to placing an employee in a continuous non-pay status or returning an employee to duty (LWOP, furlough, suspension, sabbatical), change in duty station, and realignments. NOA 471 – Furlough is a non-continuous furlough process where employees are in both a pay and non-pay status during the furlough period and in accordance with OPM guidance, a return to duty is not processed at the end of the furlough period. Prior to DCPDS being modified, the Assignment Effective Start Date was changed when the NOA 471 was processed. DCPDS was modified on December 1, 2013 to not change the Assignment Effective Start Date when a NOA 471 is processed.

4. Furlough Indicator EIT

a. Furlough Indicator EIT General Information– The Furlough Indicator EIT is located in Person \rightarrow Assignment \rightarrow Extra Information and contains the following data elements. Each data element is explained further in this section.



- (1) Shutdown Furlough Indicator
- (2) Shutdown Furlough Excepted Indicator
- (3) Shutdown Furlough Exempt Indicator
- (4) Administrative Furlough Indicator
- (5) Administrative Furlough Excepted Indicator
- (6) Furlough Indicator Pay500
- (7) Furlough Action Effective Date
- (8) Furlough NTE Date
- (9) Furlough Start Date Non-continuous Furlough
- (10) Furlough End Date Non-continuous Furlough
- (11) Furlough Hours Non-continuous Furlough

b. Furlough Indicator EIT Tables

 (1) GHR_US_FURLOUGH_IND Lookup Table – The GHR_US_FURLOUGH_IND Table is used by both the Shutdown Furlough Indicator and Administrative Furlough Indicator data elements.

Section 4 – Furlough Indicator EIT

4	Oracle Application	ons - R1	L2SQT (For Official	Use Only - Privacy Act of 1	.974)						
E	le ⊑dit ⊻iew F		Tools <u>W</u> indow	Help							
	aj 🏷 🚳 I 🤇	9 @	- ۱ 🌾 🕹 🕼	X 🗘 🛱 🖉 📈 I ,	1 🗇 🌔	🇿 🖉 හි	1 ?				
G	Application Utilit	lies Loo	kups (PhylePhyle)	*********************						× 1	র × ন ২
		Туре	GHR_US_FURL	OUGH_IND				ss Level			
	Me	aning	GHR US FURLO	DUGH IND			©∐s	er tensible			
	Applic		US Federal Hu	man Resources			O⊑⊻ OSy				
	Descri	iption	Furlough Indic	ator				stern			
						- Effective	e Dates -		E	nabl	
	Code	Meani	ing	Description	Tag						
	E	Exem	pt from Furlou	Exempt from Furlough						2	
	F	Subje	ct to Furlough	Subject to Furlough]				2	
	Ν	<u> </u>		Not Subject to Furloug		02-JAN-1	951				
	Х	Excep	oted from Furlo	Excepted from Furlou							
		<u> </u>				<u> </u>		<u> </u>		1	
						<u> </u>		<u> </u>		-	
		<u> </u>									
							_		-	- [

(a) E - Exempt from Furlough

- 1. This code is only appropriate for a Shutdown/Lapse of Appropriations Furlough. During an actual furlough period, the employee's position is not subject to annual Congressional Action. Employee will continue to work and will continue to receive pay during the furlough period.
- Employee records coded with this value will not be brought into either the Mass Furlough Indicator Process – Pay500 or the Mass Non Pay Duty Status Process.
- (b) F Subject to Furlough
 - This code is appropriate for either a Shutdown/Lapse of Appropriations or Administrative Furlough. Employee is subject to furlough. During a Lapse of Appropriations Furlough period, the employee will not work and will d not be paid. Dependent upon Congressional action at the end of a lapse of appropriations the employee may or may not be paid for the furloughed period.
 - This code is used as a screen out factor for the Mass Furlough Indicator Process – Pay500 and the Mass Non Pay Duty Status Process.
- (c) X Excepted from Furlough
 - 1. This code is appropriate for either a Shutdown/Lapse of Appropriations or Administrative Furlough. During an actual furlough period, the employee will continue to work during a Shutdown/Lapse of Appropriations; however, they will not receive pay until the furlough period has been concluded.

Page 15 As of February 27, 2024

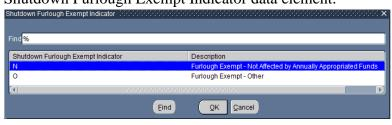
- 2. The Shutdown Furlough Excepted Indicator is required if the employee's record is coded with this value.
- 3. This code is used as a screen out factor for the Mass Furlough Indicator Process – Pay500.
- (d) N Not Subject to Furlough
 - 1. This code is not appropriate for a Shutdown/Lapse of Appropriations Furlough.
 - 2. This code is used to identify those employees who have been determined that will not be subject to a furlough during the current administrative furlough period. This will help components identify those employees who will not be furloughed vs those employees whose records have not been reviewed (i.e., new employees).
 - 3. Employee records coded with this value will not be brought into either the Mass Furlough Indicator Process – Pay500 or the Mass Non Pay Duty Status Process.
- (2) CIVDOD_FURLOUGH_EXCEPTED_IND Lookup Table The CIVDOD_FURLOUGH_EXCEPTED_IND Lookup Table is used by both the Shutdown Furlough Excepted Indicator and Administrative Furlough Excepted Indicator data elements. The values for this data element are dictated by the Contingency Plan Guidance for Continuation of Essential Operations in the Absence of Available Appropriations, dated November 2023.

Shutdown Fu	Description
A	Furlough Excepted: Acquisition and Logistic Support
F	Furlough Excepted: Financial Management
G	Furlough Excepted: Legislative and Public Affairs Support
1	Furlough Excepted: Audit and Investigation Community
L	Furlough Excepted: Legal Activities
M	Furlough Excepted: Medical/Dental Care
0	Furlough Excepted: Other
P	Furlough Excepted: Safety of Human Life/Protection of Property (Nat'l Security)
R	Furlough Excepted: Morale, Welfare & Recreation/NAF
S	Furlough Excepted: Safety of Human Life or Protection of Property
т	Furlough Excepted: Education and Training
U	Furlough Excepted: Activities Funded with Unobligated, Unexpired Balances
W	Furlough Excepted: Working Capital Fund/Revolving Funds

- (a) A Furlough Excepted: Acquisition and Logistic Support
- (b) F Furlough Excepted: Financial Management
- (c) G Legislative and Public Affairs Support
- (d) I Furlough Excepted: Audit and Investigation Community
- (e) L Furlough Excepted: Legal Activities
- (f) M Furlough Excepted: Medical/Dental Care
- (g) O Furlough Excepted: Other (Note: This value is only to be used when the Deputy Secretary has added additional reasons for exceptions and DCPDS has not yet been updated).
- (h) P Furlough Excepted: Safety of Human Life or Protection of Property (National Security)

Page 16 As of February 27, 2024

- (i) R Furlough Excepted: Morale, Welfare & Recreation/NAF
- (j) S Furlough Excepted: Safety of Juman Life or Protection of Property
- (k) T Furlough Excepted: Education and Training
- (l) U Furlough Excepted: Activities Funded with Unobligated, Unexpired Balances
- (m) W Furlough Excepted: Working Capital Fund/Revolving Funds
- (3) **CIVDOD_FURLOUGH_EXEMPT_IND Lookup Table** The CIVDOD_FURLOUGH_EXEMPT_IND Lookup Table is used by the Shutdown Furlough Exempt Indicator data element.



- (a) N Furlough Exempt Not Affected by Annually Appropriated Funds
- (b) O Furlough Exempt Other

c. Shutdown Furlough Indicator Data Element

- (1) The Shutdown Furlough Indicator data element will be used to identify whether an employee could be impacted should a shutdown or lapse of appropriations furlough occur.
- (2) This data element is required. If the field is currently blank, once the user enters the EIT, the data element will automatically be populated with a value of "F". The user must exit the data field and click the SAVE ICON on the menu bar to retain the auto-populated values. See Section 4.c.(5) for business rules associated with this data element.
- (3) This data element may be manually updated by the HR Specialist through direct data update or through the Furlough Indicator Mass Upload Process or Furlough Indicator Mass Update Process (See Section 6).

(4) Shutdown Furlough Indicator Values – The Shutdown Furlough Indicator and the Administrative Furlough Indicator both use the GHR_US_FURLOUGH_IND Lookup Table. Only the values of "F", "E", and "X" are valid values for the Shutdown Furlough Indicator data element.

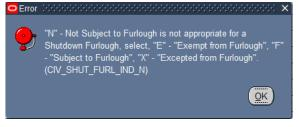
- (5) Shutdown Furlough Indicator Business Rules
 - (a) CIV_SHUT_FURL_IND_REQD Error Message If the user fails to update the Shutdown Furlough Indicator, upon selecting the Save ICON display the following message: "The Shutdown

Page 17 As of February 27, 2024

Furlough Indicator is a required field, please update with an appropriate value." OKAY.



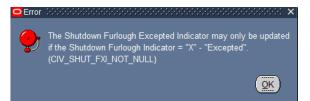
 (b) CIV_SHUT_FURL_IND_N Error Message – Only the values of "E" – Exempt from Furlough, "F" – Subject to Furlough" or "X" Excepted from Furlough are allowed. If the user selects a value of "N" – Not Subject to Furlough, display the following message: "N" – Not Subject to Furlough is not appropriate for a Shutdown Furlough, select "E" – Exempt from Furlough, "F" – Subject to Furlough, "X" – Excepted from Furlough.



d. Shutdown Furlough Excepted Indicator Data Element

- (1) The Shutdown Furlough Excepted Indicator data element will be used to identify the type of exception due to a Shutdown/Lapse of Appropriations Furlough.
- (2) This data element is required if the Furlough Indicator = "X" Excepted.
- (3) This data element may be manually updated by the HR Specialist through direct data update or through the Furlough Indicator Mass Upload Process or Furlough Indicator Mass Update Process (See Section 6).
- (4) Shutdown Furlough Excepted Indicator Values The Shutdown Furlough Excepted Indicator and the Administrative Furlough Excepted Indicator both use the CIVDOD_FURLOUGH_EXCEPTED_IND Lookup Table.
- (5) Shutdown Furlough Excepted Indicator Business Rules:
 - (a) CIV_SHUT-FXI_NOT_NULL Error Message If the user attempts to update the Shutdown Furlough Excepted Indicator to any value and the Shutdown Furlough Indicator <>= "X" "Excepted from Furlough, then the following message will be displayed: "The Shutdown Furlough Excepted Indicator may only be updated if the Shutdown Furlough Indicator = "X" Excepted from Furlough." OKAY

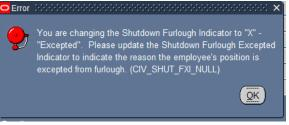
Page 18 As of February 27, 2024



(b) CIV_SHUT_FXI_REM Error Message – If the user changes the Shutdown Furlough Indicator from "X" – Excepted from Furlough to another value, display the following message: "You are changing the Shutdown Furlough Indicator from "X" – Excepted from Furlough to another value. The Shutdown Furlough Excepted Indicator of "XX" (display the value) will be removed. Do you wish to continue?" YES/NO. Note: The user must exit completely out of the Extra Information Area and re-enter the data element to verify that the value was removed.



(c) CIV_SHUT_FXI_NULL Error Message – If the user changes the Shutdown Furlough Indicator to "X" – Excepted from Furlough and fails to update the Shutdown Furlough Excepted Indicator, the following message will be displayed: "You are changing the Shutdown Furlough Indicator to "X" – Excepted from Furlough. Please update the Shutdown Furlough Excepted Indicator to indicate the reason the employee's position is excepted from furlough." OK

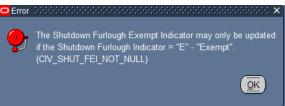


e. Shutdown Furlough Exempt Indicator Data Element

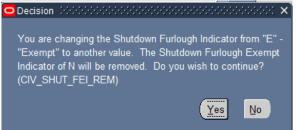
- (1) The Shutdown Furlough Exempt Indicator data element will be used to identify the type of exemption due to a Shutdown/Lapse of Appropriations Furlough.
- (2) This data element is required if the Furlough Indicator = "E" Excepted.

Page 19 As of February 27, 2024

- (3) This data element may be manually updated by the HR Specialist through direct data update or through the Furlough Indicator Mass Upload Process or Furlough Indicator Mass Update Process (See Section 6).
- Shutdown Furlough Exempt Indicator Values The Shutdown Furlough Exempt Indicator use the CIVDOD_FURLOUGH_EXEMPT_IND Lookup Table.
- (5) Shutdown Furlough Exempt Indicator Business Rules:
 - (a) CIV_SHUT_FEI_NOT_NULL Error Message If the user attempts to update the Shutdown Furlough Exempt Indicator to any value and the Shutdown Furlough Indicator <>= "E" Exempt from Furlough, then the following message will be displayed:
 "The Shutdown Furlough Exempt Indicator may only be updated if the Shutdown Furlough Indicator = "E" Exempt from Furlough." OKAY



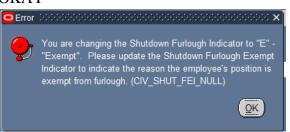
(b) CIV_SHUT_FEI_REM Error Message – If the user changes the Shutdown Furlough Indicator from "E" – Exempt from Furlough to another value, display the following message." "You are changing the Shutdown Furlough Indicator from "E" – Exempt from Furlough to another value. The Shutdown Furlough Exempt Indicator of "XX" (display the value) will be removed. Do you wish to continue?" YES/NO. If the user selects YES, then remove the value from the Shutdown Furlough Exempt Indicator field.



(c) CIV_SHUT_FEI_NULL Error Message – If the user changes the Shutdown Furlough Indicator to "E" – Exempt from Furlough and fails to update the Shutdown Furlough Exempt Indicator, the following message will be displayed: "You are changing the Shutdown Furlough Indicator to "E" – Exempt from Furlough. Please update the Shutdown Furlough Exempt Indicator to indicate

Page 20 As of February 27, 2024

the reason the employee's position is exempt from furlough. OKAY



f. Administrative Furlough Indicator Data Element

- (1) The Administrative Furlough Indicator data element will be used to identify whether an employee could be impacted should an administrative furlough occur.
- (2) This data element is required. If the field is currently blank, once the user enters the EIT, the data element will automatically be populated with a value of "F". The user must exit the data field and click the SAVE ICON on the menu bar to retain the auto-populated values. See Section 4.f.(5) for business rules associated with this data element.
- (3) This data element may be manually updated by the HR Specialist through direct data update or through the Furlough Indicator Mass Upload Process or Furlough Indicator Mass Update Process (See Section 6).
- (4) Administrative Furlough Indicator Values The Shutdown Furlough Indicator and the Administrative Furlough Indicator both use the GHR_US_FURLOUGH_IND Lookup Table. Only the values of "F", "E", and "N" are valid values for the Administrative Furlough Indicator data element.
- (5) Administrative Furlough Indicator Business Rules:
 - (a) **CIV_ADMIN_FURL_IND_REQD Error Message** If the user fails to update this data field upon selecting the Save Icon, display the following message: "The Administrative Furlough Indicator is a required field, please update with an appropriate value." OKAY



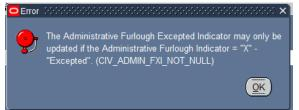
(b) CIV_ADMIN_FURL_IND_E Error Message – If the user selects a value of "E" – Exempt from Furlough, display the following message: "E" – Exempt from Furlough is not appropriate for an Administrative Furlough, select "N" – Not

Page 21 As of February 27, 2024

Subject to Furlough, "F" – Subject to Furlough, "X" – Excepted from Furlough." OKAY

g. Administrative Furlough Excepted Indicator Data Element

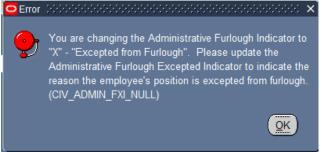
- (1) The Administrative Furlough Excepted Indicator data element will be used to identify the type of exception due to an administrative furlough.
- (2) This data element is required if the Administrative Furlough Indicator = "X" Excepted.
- (3) This data element may be manually updated by the HR Specialist through direct data update or through the Furlough Indicator Mass Upload Process or Furlough Indicator Mass Update Process (See Section 6).
- (4) Administrative Furlough Excepted Indicator Values The Shutdown Furlough Excepted Indicator and the Administrative Furlough Excepted Indicator both use the CIVDOD_FURLOUGH_EXCEPTED_IND Lookup Table.
- (5) Administrative Furlough Excepted Indicator Business Rules:
 - (a) CIV_ADMIN_FXI_NOT_NULL Error Message If the user attempts to update the Administrative Furlough Excepted Indicator with any value and the Administrative Furlough Indicator <>= "X", then display the following message: "The Administrative Furlough Excepted Indicator may only be updated if the Administrative Furlough Indicator = "X" Excepted from Furlough.



(b) CIV_ADMIN_FXI_REM Error Message – If the user attempts to change the Administrative Furlough Indicator from "X" – Excepted from Furlough to any other value, display the following message: "You are changing the Administrative Furlough Indicator from "X" – Excepted from Furlough to another value. The Administrative Furlough Excepted Indicator of "XX" (display the value) will be removed. Do you wish to continue?" YES/NO. If the user selects YES, then remove the value from the Administrative Furlough Excepted Indicator field.



(c) CIV_ADMIN_FXI_NULL Error Message – If the user attempts to update the Administrative Indicator to "X" – Excepted from Furlough and fails to update the Administrative Furlough Excepted Indicator, then display the following message: "You are changing the Administrative Furlough Indicator to "X" – Excepted from Furlough. Please update the Administrative Furlough Excepted Indicator to indicate the reason the employee's position is excepted from furlough." OKAY

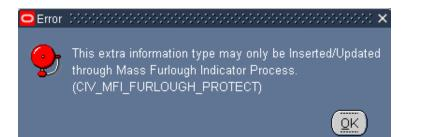


h. Furlough Indicator – Pay500 Data Element

- (1) The Furlough Indicator Pay500 data element indicates those employees where a furlough action has been sent to DFAS through the Mass Furlough Indicator – Pay500 Process and no SF-50 has been produced.
- (2) Furlough Indicator Pay500 Values These values will help the HR Specialist distinguish between employees who are excepted from furlough and furloughed in the event that at the conclusion of the furlough period, Congressional decision is to not pay furloughed employees.
 - (a) E Excepted from Furlough
 - (b) N Nonexempt from Furlough (furloughed)
- (3) Business Rule This data element may only be updated through the Mass Furlough Indicator Process – Pay500.
 - (a) CIV_MFI_FURLOUGH_PROTECT Error Message If the user attempts to update the Furlough Indicator Pay500, the following error message will be displayed. Click OK. (See Section 7)

Page 23 As of February 27, 2024

Section 4 – Furlough Indicator EIT



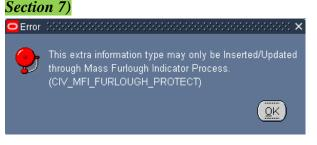
i. Furlough Action Effective Date Data Element

- (1) The Furlough Action Effective Date indicates the effective date an action was flowed through the Pay500 to indicate an employee was placed in a non-pay status as a result of a lapse of appropriations furlough.
- (2) Business Rule This data element may only be updated through the Mass Furlough Indicator Process – Pay500.
 - (a) **CIV_MFI_FURLOUGH_PROTECT Error Message** If the user attempts to update the Furlough Indicator Pay500, the following error message will be displayed. Click OK. *(See*



j. Furlough NTE Date Data Element

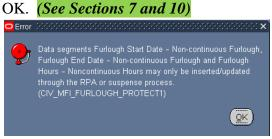
- (1) The Furlough NTE Date indicates the NTE of the action that placed an employee in a non-pay status through the Pay500 as a result of a lapse of appropriations furlough.
- (2) Business Rule This data element may only be updated through the Mass Furlough Indicator Process – Pay500.
 - (a) CIV_MFI_FURLOUGH_PROTECT Error Message If the user attempts to update the Furlough Indicator Pay500, the following error message will be displayed. Click OK. (See Section 7)



Page 24 As of February 27, 2024

k. Furlough Start Date – Non-continuous Furlough Data Element


- (1) The Furlough Start Date Non-continuous Furlough data element is used to identify those employees where a NOA 471 RPA has been processed documenting a non-continuous furlough and shows the first date of the furlough period.
- (2) Business Rule This data element is not updatable through the employee record and is only updated when a NOA 471 RPA has been processed.
 - (a) **CIV_MFI_FURLOUGH_PROTECT1 Error Message** If the user attempts to update the Furlough Start Date Non-continuous Furlough, the following error message will be displayed. Click



(3) If Remark M75 is selected during both the manual RPA process and the mass process, this data field will be used to populate the remark when the action is consummated. *(See Sections 7 and 10)*

I. Furlough End Date – Non-continuous Furlough Data Element

- (1) The Furlough End Date Non-continuous Furlough data element is used to identify those employees where a NOA 471 RPA has been processed documenting a non-continuous furlough and shows the last date of the furlough period.
- (2) Business Rule This data element is not updatable through the employee record and is only updated when a NOA 471 RPA has been processed.
 - (a) **CIV_MFI_FURLOUGH_PROTECT1 Error Message** If the user attempts to update the Furlough End Date Non-continuous Furlough, the following error message will be displayed. Click



(3) If Remark M75 is selected during both the manual RPA process and the mass process, this data field will be used to populate the remark when the action is consummated. *(See Sections 7 and 10)*

Page 25 As of February 27, 2024

m. Furlough Hours – Non-continuous Furlough Data Element

- (1) The Furlough Hours Non-continuous Furlough data element is used to identify those employees where a NOA 471 RPA has been processed documenting a non-continuous furlough and is used to show the total number of hours an employee could be furloughed.
- (2) Business Rule This data element is not updatable through the employee record and is only updated when a NOA 471 RPA has been processed.
 - (a) CIV_MFI_FURLOUGH_PROTECT1 Error Message If the user attempts to update the Furlough Hours Non-continuous Furlough, the following error message will be displayed. Click OK. (See Sections 7 and 10)

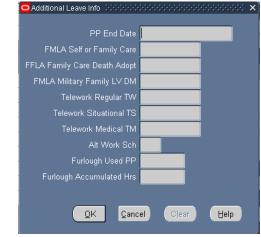


(3) If Remark M75 is selected during both the manual RPA process and the mass process, this data field will be used to populate the remark when the action is consummated. *(See Sections 7 and 10)*

5. Additional Leave Info EIT

a. Additional Leave Info EIT General Information

- (1) The Additional Leave Info EIT in the Person \rightarrow Other \rightarrow Financial Info and contains two data elements associated with furlough.
 - (a) Furlough Used PP
 - (b) Furlough Accumulated Hours



b. Furlough Used PP

- (1) The Personnel/Pay Application Data (PAD) Interface File has been modified to include the number of hours an employee is furloughed and has added a data element called Furlough Used PP. The Furlough Used PP can be found in position # 1553 – 1557 of the PAD.
- (2) Each pay period an employee is placed in a furlough status, the furlough hours are fed from the PAD into the Furlough Used PP EIT.
- (3) The PAD is normally received from DFAS on the Thursday following the end of a pay period but can be received as late as the following Thursday.

c. Furlough Accumulated Hours

- (1) This data element will be used to accumulate the total number of hours an employee is in a furlough status during a specified period of time.
- (2) Each pay period an employee is placed in a furlough status, the hours are fed from the PAD into the Furlough Used PP and will be added into this data element.
- (3) A change request (CRT) will be required in order to zero out the hours when the criteria has been determined to stop accumulating hours.

Page 27 As of February 27, 2024

Section 6 – Furlough Indicator RPA Update EIT

6. Furlough Indicator RPA Update EIT

Extra PA Request Information: 15-APR-2016(D)	CPAS-CRANFORD, RAJAH/Conv to Career Appoi 🗹 🛪 🗙
_	and Address
Type Furlough Indicator RPA Up	vdato
Driarity Placement Progra	
Extra PA Request Information (2000)00000000	
Shutdown Furlough Indicator X	Excepted from Furlough (will work for delayed pay)
Shutdown Furlough Excepted Indicator A	Furlough Excepted: Acquisition and Logistic Support
Shutdown Furlough Exempt Indicator	
Administrative Furlough Indicator F	Subject to Furlough
Administrative Furlough Excepted Indicator	
C C	
	QK <u>C</u> ancel Clear <u>H</u> elp

a. Furlough Indicator RPA Update EIT contains the following data elements. The business rules associated with the data elements are discussed below:

- (1) Shutdown Furlough Indicator required field
- (1) Shutdown Furlough Indicator required F
 (2) Shutdown Furlough Excepted Indicator
- (3) Shutdown Furlough Exempt Indicator
- (4) Administrative Furlough Indicator required field
- (5) Administrative Furlough Excepted Indicator

b. RPA Families – The Furlough Indicator RPA Update EIT is located in following RPAs Families in the Extra Information Area.

- (1) Appointment (NOA 1XX)
- (2) Cancellation/Correction (NOA 001/002)
- (3) DoD Correction process (NOA C002)
- (4) Change Appointment Office
- (5) Transfer Interagency
- (6) Conversion to Appointment (NOA 5XX)
- (7) Federal Position Change (NOA 740, 741)
- (8) Reassignment (NOA 721)
- (9) Salary Change
 - (a) Change to Lower Grade, Level or Band (NOA 713)
 - (b) Promotion (NOA 702)

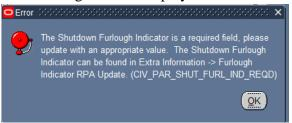
c. Furlough Indicator RPA Update EIT Business Rules

(1) The Shutdown Furlough Indicator and the Administrative Furlough Indicator data elements will be required to be updated for each RPA identified in section 6.b. above.

Page 28 As of February 27, 2024

Section 6 – Furlough Indicator RPA Update EIT

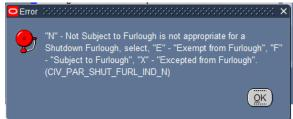
- (2) Auto-populate both the Shutdown Furlough Indicator and Administrative Furlough Indicator with a value of "F". User must enter the EIT in order for the auto-population to take place. Click the OK Button and then click the SAVE Icon to save the entry.
- (3) Furlough Indicator EIT Values currently stored in the employee record in the Person → Assignment → Extra Information → Furlough Indicator EIT are not brought into this EIT.
- (4) Upon successful Update HR, populate the data contained in the Furlough Indicator RPA Update into the respective data fields contained in the Person → Assignment → Furlough Indicator EIT.
- (5) **CIV_PAR_SHUT_FURL_IND_REQD Error Message** If the Shutdown Furlough Indicator is blank upon Update HR, the following error message will be displayed:



(6) **CIV_PAR_ADMIN_FURL_IND_REQD Error Message** – If the Administrative Furlough Indicator is blank upon Update HR, the following error message will be displayed:




 (7) CIV_PAR_SHUT_FURL_IND_N Error Message – If the Shutdown Furlough Indicator value = "N", upon Update HR, the following error message will be displayed:

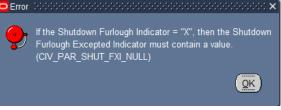


(8) CIV_PAR_SHUT_FXI_NOT_NULL Error Message – If the Shutdown Excepted Indicator is updated to any value and the Shutdown Furlough Indicator <>= "X", then the following error message will be displayed:

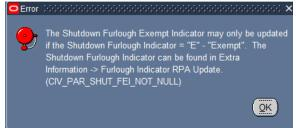
Section 6 – Furlough Indicator RPA Update EIT



(9) **CIV_PAR_SHUT_FXI_NULL Error Message** – If the Shutdown Furlough Indicator = "X" and the Shutdown Furlough Excepted Indicator does not contain a value, then display the following error message:



(10) CIV_PAR_SHUT_FEI_NOT_NULL Error Message – If the Shutdown Furlough Exempt Indicator is updated with any value and the Shutdown Furlough Indicator <>= "E", then the following error message will be displayed:



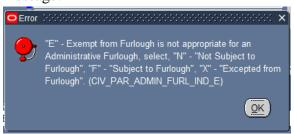
(11) CIV_PAR_SHUT_FEI_NULL Error Message – If the Shutdown Furlough Indicator = "E" and the Shutdown Furlough Exempt Indicator is null, then display the following error message:



Section 6 – Furlough Indicator RPA Update EIT

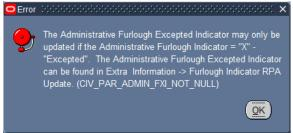
(12) **CIV_PAR_ADMIN_FURL_IND_E Error Message** – If the

Administrative Furlough Indicator = "E", then display the following error message:



(13) CIV_PAR_ADMIN_FXI_NOT_NULL Error Message – if the Administrative Furlough Indicator is updated with any value and the Administrative Furlough Indicator <>= "X", then display the following

error message:



(14) **CIV_PAR_ADMIN_FXI_NULL Error Message** – If the Administrative Furlough Indicator = "X" and the Administrative Furlough Excepted Indicator does not contain a value, then display the following error

message:



7. Mass Furlough Process

- Mass Furlough Process

Furlough Indicator Mass Update Process Furlough Indicator Mass Upload Process Mass Furlough Process - Pay500 Only

a. Mass Furlough Process General Information

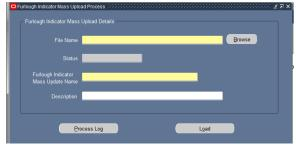
- (1) The Mass Furlough Process contains three functionalities.
 - (a) Furlough Indicator Mass Upload Process The Furlough Indicator Mass Upload Process uses a pipe delimited file that can be used to create the Furlough Indicator Mass Update Process.
 - (b) Furlough Indicator Mass Update Process The Furlough Indicator Mass Update Process and the Furlough Indicator Mass Upload Process are discussed in this section.
 - Mass Furlough process Pay500 Only Process The Mass
 Furlough Process Pay500 Only process is discussed in Section 9.

b. Furlough Indicator Mass Update Process General Information

- (1) The Furlough Indicator Mass Update Process contains two different functionalities:
 - (a) Furlough Indicator Mass Upload Process The Furlough Indicator Mass Upload Process uses a pipe delimited file that contains a listing of employees that the agency needs to update the furlough indicator code. Once uploaded, it creates the Furlough Indicator Mass Update Process.
 - (b) Furlough Indicator Mass Update Process The Furlough Indicator Mass Update Process is used to update employee records to identify which employees could be impacted should a furlough be announced. This process can use either a pipe delimited file containing a list of employee records, or use selection criteria within the process to identify the records that need to be updated.
- (2) Responsibilities this mass update is available through the following responsibilities:
 - (a) US Federal HR Manager
 - (b) CIVDOD Personnelist

Page 32 As of February 27, 2024

c. Furlough Indicator Mass Upload Process



(1) Furlough Indicator Mass Upload Process General Information

- (a) This process, once executed will create the Furlough Indicator Mass Update Process.
- (b) A pipe-delimited file will be used to upload the list of employees.

(2) Furlough Indicator Mass Upload Process File Format

- (a) File must be in a pipe-delimited format
- (b) File must contain either an EDIPI and/or Oracle Employee # for each record in the file
- (c) File must contain a value in either the Shutdown Furlough Indicator and/or Administrative Furlough Indicator

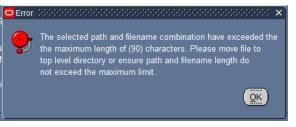
Maximum		
Field Length	Value	Comments
30	EDIPI	
	Pipe Delimiter	
20	Oracle Employee Number	
	Pipe Delimiter	
1	Shutdown Furlough Indicator	Populate into the "New Shutdown FI" Column
	Pipe Delimiter	
1	Shutdown Furlough	Populate into the "New Shutdown FXI"
	Excepted Indicator	Column
	Pipe Delimiter	
1	Shutdown Furlough Exempt	Populate into the "New Shutdown FEI" Column
	Pipe Delimiter	
1	Administrative Furlough	Populate into the "New Administrative FI"
	Indicator	
	Pipe Delimiter	
	Administrative Furlough	Populate into the "New Administrative
	Excepted Indicator	"FXI"
	Pipe Delimiter	

SAMPLE FILE

FILE FORMAT	DESC	CRIPTION
12345678912345 45678 F	(1)	Shutdown Furlough fields: Populates the New
		Shutdown FI" column with "F" in the "New
		Shutdown FI" and populates "Null" in the "New
		Shutdown FXI" and "New Shutdown FEI" Columns
		in the Preview Screen.
	(2)	Administrative Furlough fields: Administrative
		Furlough fields are not updated
23456789123456 23456 F X A	(1)	Shutdown Furlough fields: Updates "New
		Shutdown FI" to "F" and "New Shutdown FXI" and
		"New Shutdown FEI" columns
	(2)	Administrative Furlough fields: Updates "New
		Administrative FI" to "X" and "New Administrative
		FXI" to "A"
34567891234567 34567 E U F	(1)	Shutdown Furlough fields: Updates "New
		Shutdown FI" to "E" and "New Shutdown FEI" to
		"U" and "New Shutdown FXI" to "Null"
	(2)	Administrative Furlough fields: Updates "New
		Administrative FI" to "F" and "New Administrative
		FXI" to "Null

(3) Furlough Indicator Mass Upload Page – The following fields are available on the upload process screen

(a) File Name – This area will be used to identify the file that will be uploaded. Users will need to navigate to browse/search for the file that needs to be uploaded. Field size, including directories and file name is limited to 90 characters



- (b) Status
- (c) Furlough Indicator Mass Update Name: The name identified here will be used to create the Furlough Indicator Mass Update Process.

(4) Executing the Process

(a) Once the File Name has been identified and the Furlough Indicator Mass Update Process Name has been input, select the Load Button

Load

Page 34 As of February 27, 2024

b)	
O Note	>>>>>>>>>>>>>>>>>>>>>>>>>>>>>>>>>>>>>>
	Furlough Indicator Mass Upload Process successfully submitted, Request ID : 7934195. Records retrieved : 47. Details can be found in process log: KAC-131258-UPLOADFILE-1 7934195.(CIV FIMU LOAD SUBMIT)

(c) If there are any errors, the Status will read Error. To view the status of the upload process, click the Process Log Button.

Process Log

(5) **Process Log Entries**

- (a) Record Not Found in DCPDS: or only EDIPI or only Oracle
 Employee Number was included in the upload but not found in the database fail the record to the process log.
 - 1. If the EDIPI and Oracle Employee Number were included in the file and the combination was not found in DCPDS, then display the following process log: "EDIPI/Employee Number (EDIPI/Employee #) combination not found in the database, by-passing the record."
 - If only the EDIPI was included in the file and not found in DCPDS, then display the following process log message:
 "EDIPI (EDIPI) not found in the database, by-passing the record."
 - 3. If only the EDIPI was included in the file and more than one active record was found, then display the following process log message: "More than one record with the same EDIPI (EDIPI) was found in the database, by-passing the record."
 - 4. If only the Oracle Employee Number was included in the file and not found in DCPDS, then display the following process log message: "Employee Number (Employee #) not found in the database, by-passing the record."
- (b) Shutdown Furlough Indicator and Administrative Furlough Indicator = Blank. If both the Shutdown Furlough Indicator and the Administrative Furlough Indicator are blank, fail the record to the process log and display the following process log message: "EDIPI/Employee Number (EDIPI/Employee #): Either the Shutdown Furlough Indicator or the Administrative Furlough Indicator must contain a value, by-passing the record."

Page 35 As of February 27, 2024

- (c) Shutdown Furlough Indicator >>= "F", "E", "X", or blank. If the Shutdown Furlough Indicator >>= "F", "E", "X", or blank, then fail the record to the process log and display the following process log message: "EDIPI/Employee Number (EDIPI/Employee #): Shutdown Furlough Indicator must equal "F", "E", "X", or blank, by-passing the record."
- (d) Shutdown Furlough Indicator = "X" and Shutdown Furlough Excepted Indicator does not contain a value. If the Shutdown Furlough Indicator = "X" and the Shutdown Furlough Excepted Indicator does not contain a value, then fail the record to the process log and display the following process log message: "EDIPI/Employee Number (EDIPI/Employee #): If Shutdown Furlough Indicator = "X", then the Shutdown Furlough Excepted Indicator must contain a value, by-passing the record."
- (e) Shutdown Furlough Indicator = "X" and Shutdown Furlough Excepted Indicator cannot be found on the Furlough Excepted Indicator Table, then fail the record to the process log and display the following message: "EDIPI/Employee Number (EDIPI/Employee #): Shutdown Furlough Indicator = "X"; value identified in the Shutdown Furlough Excepted Indicator cannot be found on the Furlough Excepted Indicator Table, by-passing the record.
- (f) Shutdown Furlough Indicator <>= "X" and Shutdown Furlough Excepted Indicator contains a value. If the Shutdown Furlough Indicator <>= "X" and the Shutdown Furlough Excepted Indicator contains a value, then fail the record to the process log and display the following process log message: "EDIPI/Employee Number (EDIPI/Employee #): If the Shutdown Furlough Indicator <>= "X", then the Shutdown Furlough Excepted Indicator must be blank, by-passing the record."
- (g) Shutdown Furlough Indicator = "E" and Shutdown Furlough Exempt Indicator does not contain a value. If the Shutdown Furlough Indicator = "E" and the Shutdown Furlough Exempt Indicator does not contain a value, then fail the record to the process and display the following process log message: "EDIPI/Employee Number (EDIPI/Employee #): If Shutdown Furlough Indicator = "E", then the Shutdown Furlough Exempt Indicator must contain a value, by-passing the record."
- (h) Shutdown Furlough Indicator = "E" and Shutdown Furlough Exempt Indicator cannot be found on the Furlough Exempt

Page 36 As of February 27, 2024

Indicator Table, then fail the record to the process log and display the following message: "EDIPI/Employee Number (EDIPI/Employee #): Shutdown Furlough Indicator = "E"; value identified in the Shutdown Furlough Exempt Indicator cannot be found on the Furlough Exempt Indicator Table, by-passing the record.

- (i) Shutdown Furlough Indicator <> "E" and Shutdown Furlough Exempt Indicator contains a value. If the Shutdown Furlough Indicator <> "E" and the Shutdown Furlough Exempt Indicator contains a value, then fail the record to the process log and display the following process log message: "EDIPI/Employee Number (EDIPI/Employee#): If the Shutdown Furlough Indicator <>= "E", then the Shutdown Furlough Exempt Indicator must be blank, bypass the record."
- (j) Administrative Furlough Indicator <>= "F", "X", "N" or blank. If the Administrative Furlough Indicator <>= "F", "X", "N" or Blank, then fail the record to the process log and display the following process log message: "EDIPI/Employee Number (EDIPI/Employee #): Administrative Furlough Indicator must equal "F", "X", "N", or blank, by-passing the record."
- (k) Administrative Furlough Indicator = "X" and Administrative Furlough Excepted Indicator does not contain a value. If the Administrative Furlough Indicator = "X" and the Administrative Furlough Excepted Indicator does not contain a value, then fail the record to the process log and display the following process log message: "EDIPI/Employee Number (EDIPI/Employee #): If Administrative Furlough Indicator = "X", then the Administrative Furlough Excepted Indicator must contain a value, by-passing the record.
- (1) Administrative Furlough Indicator = "X" and Administrative Furlough Excepted Indicator cannot be found on the Furlough Excepted Indicator Table, then fail the record to the process log and display the following message: "EDIPI/Employee Number (EDIPI/Employee #): Administrative Furlough Indicator = "X"; value identified in the Administrative Furlough Excepted Indicator cannot be found on the Furlough Excepted Indicator Table, bypassing the record.
- (m) Administrative Furlough Indicator <>= "X" and
 Administrative Furlough Excepted Indicator contains a value.
 If the Administrative Furlough Indicator <>= "X" and the

Page 37 As of February 27, 2024

Administrative Furlough Excepted Indicator contains a value, then fail the record to the process log and display the following process log message: "EDIPI/Employee Number (EDIPI/Employee #): If the Administrative Furlough Indicator <>= "X", then the Administrative Furlough Excepted Indicator must be blank, by-passing the record.

- (n) Employee is not an APPR/TECH employee If the Employee Type <> APPR or TECH employee, then fail the record to the process log and display the following process log message: EDIPI/Employee Number (EDIPI/Employee #): not an APPR/TECH employee, by-passing the record.
- (o) Duplicate Rows Found If more than one record is found with the same EDIPI/Employee Number, then fail the record to the process log and display the following process log message: EDIPI/Employee Number (EDIPI/Employee #): duplicate rows, by-passing the record.
- (p) Line not in the correct format If the record does not contain the correct number of pipe delimiters, the fail the record to the process log and display the following process log message: Error loading line: EDIPI/Employee# F||||| .Line not in correct format bypassing record.
- (6) Population of the Furlough Indicator Mass Update Process Preview Screen from the Furlough Indicator Mass Upload Process
 - (a) With the exception of the population rules listed below, if a field does not contain a value in the Furlough Indicator Mass Upload Process, when the record is populated into the Furlough Indicator Mass Update Process Preview Screen, the field should be left blank.
 - (b) If the Shutdown Furlough Indicator field contains a value of "F", then automatically populate the "New Shutdown FXI" column, and "New Shutdown FEI" column with a value of "Null" in the Furlough Indicator Mass Update Process Preview Screen.
 - (c) If the Shutdown Furlough Indicator contains a value of "X", then automatically populate the "New Shutdown FEI" column "Null" in the Furlough Indicator Mass Update Process Preview Screen.
 - (d) If the Shutdown Furlough Indicator contains a value of "E", then automatically populate the "New Shutdown FXI" column "Null" in the Furlough Indicator Mass Update Process Preview Screen.
 - (e) If the Administrative Furlough Indicator contains a value of "F" then automatically populate the "New Administrative FXI" column

Page 38 As of February 27, 2024

Section 7 – Mass Furlough Process

with a value of "Null" in the Furlough Indicator Mass Update Process Preview Screen.

Furlough Indicator Mass Update Process Furlough Indicator Mass Update Unprocessed Process Date fective Dat tion Criteria vicina Office ID onnel Office ID gh Indicato oministrative ough <u>Indicato</u> Execute Process Log Preview (1)

d. **Furlough Indicator Mass Update Process**

Furlough Indicator Mass Update Process General Information

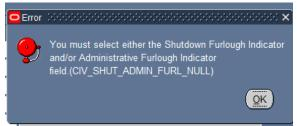
- The Furlough Indicator Mass Update Process allows agencies to (a) update the Furlough Indicator through a mass process.
- The Furlough Indicator Mass Upload Process uses a pipe delimited (b) file to identify which employee records are updated.
- If the Furlough Indicator Mass Upload Process is used to create the (c) Furlough Indicator Mass Update Process, then the Name, Shutdown Furlough Indicator and the Administrative Furlough Indicator fields will be grayed out.

(2)**Furlough Indicator Mass Update Process Region**

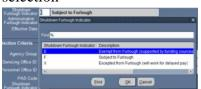
- (a) Name – Required – limited to 30 characters – no required naming convention. If the Furlough Indicator Mass Upload Process is used, the name will be created when the Furlough Indicator Mass Update Process is executed.
- (b) Description – optional
- Shutdown Furlough Indicator and Administrative Furlough (c) Indicator
 - 1. If the Furlough Indicator Mass Upload Process is used, the Shutdown Furlough Indicator and Administrative Furlough Indicator will not be available for selection.
 - 2. **CIV SHUT ADMIN FURL NULL** Error Message – If the Furlough Indicator Mass Upload Process is not used, either the Shutdown Furlough Indicator or the Administrative Furlough Indicator Field must be selected.

Page 39 As of February 27, 2024

If the user attempts to Preview or Execute the process without selecting one of the values, then the following message will be displayed: "You must select either the Shutdown Furlough Indicator and/or Administrative Furlough Indicator field." OKAY



- User will be able to select values from one or both of the Shutdown Furlough Indicator or the Administrative Furlough Indicator.
- (d) Shutdown Furlough Indicator
 - 1. If the Furlough Indicator Mass Upload Process was not used to create the Furlough Indicator Mass Update Process:
 - a. "F", "E", "X" will be the only values available for selection



- b. The value selected will be populated in the New Shutdown FI field in the Preview Screen if a value is selected.
- (e) Administrative Furlough Indicator

1.

- If the Furlough Indicator Mass Upload Process was not used to create the Furlough Indicator Mass Update Process:
 - a. "F", E", "N" will be the only values available for selection



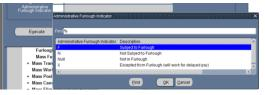
b. The value selected will be populated in the New Administrative Furlough Indicator field in the Preview Screen if a value is selected.

Page 40 As of February 27, 2024

- (f) Effective Date self explanatory
- (g) Process Date If left blank or with a previous date, the actions will process immediately. If the date is a future date, the process will be held in abeyance until the process date is reached.
- (3) Furlough Indicator Mass Update Process Selection Criteria Region
 - (a) If the Furlough Indicator Mass Upload Process was used to create the Furlough Indicator Mass Update Process, none of the fields in the Selection Criteria Region will be available.
 - (b) If the Furlough Indicator Mass Upload Process was not used to create the Furlough Indicator Mass Update Process, then at least one of the following fields must be selected.
 - (1) Agency Group
 - (2) Servicing Office ID
 - (3) Personnel Office ID
 - (4) PAS Code
 - (5) UIC
 - (6) Shutdown Furlough Indicator
 - a. Only the following values will be available for selection: "F", "E", "X", "Null"



- If no value is input, then all records that meet the other criteria in the Selection Criteria Region will be available in the Preview Screen.
- (7) Administrative Furlough Indicator Field
 - a. Only the following values will be available for selection: "F", "E", "N", "Null".



- b. If no value is input, then all records that meet the other selection criteria in the Selection Criteria Region will be available in the Preview Screen.
- (c) Selecting more than one field serves as an "AND" function.
- (d) **CIV_MFI_SEL_REQUIRED_DATA Error Message** If the user attempts to Preview or Execute the process and at least one of the fields identified in Section (3)(b) above, then the following

Page 41 As of February 27, 2024

Preview

error message will be displayed: One of the fields listed in the Selection Criteria must be entered



(4) Furlough Indicator Mass Update Process Preview Button

(a) Initial Build of the Preview

Execute

- Once the Furlough Indicator Mass Update Process Region and the Selection Criteria Region has been completed, you are ready to create the Preview. Select the Preview Button.
- Upon clicking the Preview Button for the first time, the status will change from Unprocessed to Submitted.

Process Log



3. The Preview will not be available until the Status changes from Submitted to Preview Ready. To view the status of the preview, Click the F11 Button and reenter the mass process name in the Name area and click Ctrl F11 to view the Status. This may need to be done several times until the Status changes to Preview Ready.

Status Preview Ready

4. To view/select/update records, click the Preview Button. The following window will be displayed:



a. Keep Existing Button – Selecting the Keep Existing Button will retain that records and the data that was extracted from DCPDS at the time the Preview was executed.

Page 42 As of February 27, 2024

 Rebuild Button – Selecting the Rebuild Button will re-query DCPDS based on the values input in the Selection Criteria. Any changes made in DCPDS will be brought into the Preview. Any record selections/updates made in the previous Preview will be removed.

			(b)	Pr	eview	Scree	en							
	- R12SQT (For Official Use Only - I er Tools Window Help	Privacy Act of 1974)			NO DOM: NO	ngtana ba	aller T. M	under die Verlagen	4907 M	Carlos No.	-			
🖂 🏷 🕲 í 冷 🤅	ass Update Process (Preview)) 🖉 🙀 [🍰]	🗊 🕘 🧷 🍫	1 🗄 😁 🐺 [🕇										∡ л ×
	1258-UPLOADFILE-2			*****		******		******						
	● <u>∆</u> ll Records ● <u>₽</u>		OUn											
												-		
	PAS-CRANFORD, LILO	EDIPI	Empl ID 558583	CPCN EH001.2507404	PP-SRS-GR GG-0201-15	Current Shutdo N	Vew Shutdown	Current Shutd	New Shutdown	Current Shutdown Ft	New Shutdown Ft	U Current Administrative F	F	Current Administrative FXI N
✓ DCP	PAS-CRANFORD, LOUIE		545817	05X56.2493110	GS-0201-11								F	
	PAS-CRANFORD, MICKEY PAS-CRANFORD, MINNIE		545818 545819	05X56.2493105 05X56.2493106				<u> </u>	<u> </u>				F	
	PAS-CRANFORD, PLUTO		545820	05X56.2493107				<u> </u>	<u> </u>				F	
		1400258739	178205	0310.449875	TP-1701-CL		-							
		2167460697 2127708289	535933 513103	9T373.2433544 DS11097.228910		X X	(:	P	D		B			
			509683	D1618000.227476		F			<u> </u>		B			
			498108	277375.2208654		F							x	D
	RIS Aaemk, Cvzyfbbz X RIS Aafkve, Jxjimmlbbn F		503258 493866	60974.2235844 223515.2182520	GS-0861-15	F	(<u> </u>	D				x	D
	elect / Deselect All	2203014343	455000	(00-0344-03	l. lv	.			1	1	1	1	
	- R12SQT (For Official Use Only - I	Privacy Act of 1974)	_		No. of Concession, Name	naphiliae hi	an - 1 a	contration Turks	an 10107 (m	Case of the local division of the local divi	-			
	er Iools Window Help													ORACLE
👒 🏷 🕲 । 🎸 🖗	े 🔍 🎝 🖗 🕅 🔏 🕼		500	1 🗄 📾 🐺 [🕇	?									
Furlough Indicator Ma	lass Update Process (Preview)	000000000000		80008008800	\$6566666666666		000000000	50003500035	000000000000	80000000000000000	000000000000000000000000000000000000000	000000000000000000000000000000000000000	4400544005440054600	000000000000000000000 🗹 🖬 🗙
Name KAC-1312	1258-UPLOADFILE-2													
	© All Records O P		Our											
3														
				CPCN	PP-SRS-GR	Current Shutdo N	lew Shutdow	Current Shutd	New Shutdown	Current Shutdown FE	New Shutdown FE	El Current Administrative F	New Administrative FI	Current Administrative FXI N
	PAS-CRANFORD, LILO PAS-CRANFORD, LOUIE		558583 545817	EH001.2507404									F	[^]
DCF	PAS-CRANFORD, LOUIE PAS-CRANFORD, MICKEY		545818	05X56.2493110 05X56.2493105	GS-0201-11 GS-0201-11				<u> </u>				F	
	PAS-CRANFORD, MINNIE		545819	05X56.2493106	GS-0201-11								F	
	PAS-CRANFORD, PLUTO A Hipuj, Eipomwo		545820 178205	05X56.2493107 0310.449875	GS-0201-07 TP-1701-CI								F	
		2167460697	535933	9T373.2433544		XXX	(P	D					
EHR	RIS Aacbic, Ehuapjmd P	2127708289	513103	DS11097.2289103	WG-6914-04	F			-		В			
			509683	D1618000.227476		F					В			
			498108 503258	277375.2208654 60974.2235844		F			<u> </u>				X	D
	RIS Aafkve, Jxjimmlbbn F		493866	223515.2182520		F X	(D					
	elect / Deselect All			(4		timen and the	65. 							d d
	- R12SQT (For Official Use Only - I	Privacy Art of 1974)	_		100 (100 (100 (100 (100	- applications - The	an - 1 a			Logolda Marca	1.04			
	er Iools Window Help	,,												ORACLE
🚙 🏷 🕲 । 🏈 🖗	े 🔍 🎝 🖗 🕅 🕅) 🖉 🙀 (🔏)	90/%	16 📾 🐺 (1	?									
Furlough Indicator Ma	lass Update Process (Preview)	oodoocaacoad	000000000000000000000000000000000000000	80000000000000	999999999999999	900090000000000	80000000	50000500000	000000000000	800000000000000000	000000000000000000000000000000000000000	000000000000000000000000000000000000000		x n ⊻ 1000000000000000 ⊻ n ×
Name KAC-1312	1258-UPLOADFILE-2													
3	●Al Receils ○2		oya											
	ime		Empl ID		PP-SRS-GR	Current Shutdo N	lew Shutdow	Current Shutd	New Shutdown	Current Shutdown FE	New Shutdown FE	El Current Administrative F	New Administrative FI	Current Administrative FXI N
	PAS-CRANFORD, LILO PAS-CRANFORD, LOUIE		558583 545817	EH001.2507404									F	
	PAS-CRANFORD, LOUIE PAS-CRANFORD, MICKEY		545817 545818	05X56.2493110 05X56.2493105									F	
DCF	PAS-CRANFORD, MINNIE		545819	05X56.2493106	GS-0201-11								F	
	PAS-CRANFORD, PLUTO		545820	05X56.2493107									F	
			178205 535933	0310.449875 9T373.2433544	TP-1701-CL WS-2610-13	X	(P	D					
EHR		2127708289	513103	DS11097.228910		F E					В			
EHR	RIS Aackah, Ncbcien R	2299917157	509683	D1618000.227476	GS-2210-11	F E					В			
			498108 503258	277375.2208654 60974.2235844		F						-	X	D
	RIS Aaemk, Cvzynbz X RIS Aafkve, Jxjimmlbbn F		493866	223515.2182520		F X	(D				-	
				C								-		6
Se	elect / Deselect All													

Page 43 As of February 27, 2024

Section 7 – Mass Furlough Process

	Oracle Applications - R12SQT (For Official Use Onl a Edit View Folder Tools Window Help 4 🏷 😳 Г 🔗 😒 🚳 🎝 🕼 / 🐊 /			(10 m 2 [?		Name Ton								ORACLE
	Furlough Indicator Mass Update Process (Preview					0000000000	00000000000	0000000000	000000000						and a second
		2 <u>Processed</u> Record	e oy												
		EDIPI				Current Shutd	lo New Shutdow	r Current Shutd	New Shutdow	n I Current Shutdow	n FEI New Shutdown i	FEI Current Admi	inistrative FI New Adm	inistrative FI Current	Administrative FXI N
	DEFASCRAIFORD, LOUIL												F		
													F		
	DLA Hipuj, Eipomwo	1400258739				x	F	P	D						
	EHRIS Aacbic, Ehuapjmd P		513103	DS11097.228910	WG-6914-04	F			-		B				
	EHRIS Aaelbx, Nfflogr P	2228691093	498108	277375.2208654	GS-1102-13	F	C				в		x		D
						F	x		D				x		
	Select / Doselect All			4											
	e Edit Yiew Folder Tools Window Help			(10 m 2) (1	?	a grad an	Name and			a Canada Cal	and the	-	-	-	ORACL
	Furlough Indicator Mass Update Process (Preview		000000000000000000000000000000000000000			********		60000000000	0050000000	*********					2000-000-000 2 न
		Densessed Record	e oy												
<complex-block></complex-block>		EDIPI		rent Administrativ	FI New Administr	rative FI Curr	rent Administrativ	ve FXI New Ad	ministrative FXI						Duty Station I
	DCPAS-CRANFORD, LOUIE		545817		F					VALID	Leave Without P	ay US AF09	2323 9P	485635029	RANDOLPH
	DCPAS-CRANFORD, MINNIE		545819		F					VALID	Active Appointm	ent AF09	2323 9P	485635029	RANDOLPH
<complex-block><complex-block><complex-block></complex-block></complex-block></complex-block>	DLA Hipuj, Eipomwo	1400258739			F	-				VALID	Temp. Appointm	ent N DD16			RANDOLPH / TAEGU / KOP
<complex-block></complex-block>	EHRIS Aabuin, Riifkmty	2167460697	535933							VALID	Active Appointm	ent AF0J	2151 4L	400122065	ALTUS AFB
<complex-block><complex-block></complex-block></complex-block>	EHRIS Aackah, Nobcien R	2299917157	509683		x			D		VALID	Leave Without F	ay US NGAR	3360 UG	294040051	JEFFERSON
<complex-block><complex-block><complex-block></complex-block></complex-block></complex-block>	EHRIS Aaemk, Cvzyfbbz X	2256610260	503258		x					VALID	Active Appointm	ent AF1S	2510 8Y	350455001	KIRTLAND A
<form><complex-block></complex-block></form>		2263614549	493066	٥						VALID	Active Appointm	ARTC	2209 51	040185005	FORT HUACI
	Selection Name C DCPAS CRAINFORD, LLO C DCPAS CRAINFORD, LLO C DCPAS CRAINFORD, LLO C DCPAS CRAINFORD, MININE C HIRIS Aachus, Hicksion R C HIRIS Aachus, Hicksion R C HIRIS Aachus, Michaelin X C HIRIS Aachus, Julianniblan	EDIPI EDIPI 1400258739 2167460697 2127708289 2299917157 2228691093 22256610260	Empl D 558583 545817 545818 545819 545820 178205 535933 513103 509683 498108 503258	hutdi New Shutdi 		B	utdown FEI Cu Cu Cu Cu Cu Cu Cu Cu Cu Cu	rrent Administrat	ive FI New Ac F F F F F F F F X X		Current Administrative I	Exit New Administ Administration Adm	INVALID VALID VALID VALID VALID VALID VALID VALID VALID VALID	Active Appo Leave With Active Appo Active Appo Temp. Appo Active Appo Active Appo Active Appo Leave With Active Appo Active Appo	hut Pay US AF09 intment AF09 intment AF09 intment DD16 intment DD34 intment D034 intment DD63 intment DD63 intment AF1S
Control Nume EDP (reg 1) CPCN (reg 20115) Control Number (reg 20115)	Edit View Folder Tools Window Help So V O V) & Q [] &	() () () () () () () () () ()							200000000000000000000000000000000000000					ORACL
P CPAS CRANFORD, ULO S9593 (PH0129744) GC 20113 Image: Control of Cont	©∆i Racorda (≝														
DCRASCRANFORD, INNER DODAGASING G SQUITI D F DCRASCRANFORD, INNER SSS681 GSS6242116 G SQUITI F F DCRASCRANFORD, INNER SSS681 GSS6242116 G SQUITI F F F DCRASCRANFORD, INNER SSS681 GSS6242116 G SQUITI F F F F DCRASCRANFORD, INNER SSS681 GSS6242116 G SQUITI F	ber Ho-eronin onto, Eleo	EDIPI	558583	EH001.2507404	GG-0201-15	Current Shutd	lo New Shutdow	Current Shutd	New Shutdow	n r Current Shutdow	n FEI New Shutdown I	Current Admi	Inistrative FI New Adm	inistrative FI Current	Administrative FXI N
0 CrA5 CRAMFORD, PLUTO \$4920 0559.147 0 0 0 0 0 0 0 CrA5 CRAMFORD, PLUTO 1400281729 172265 0314.48975 17711.L F 0 0 0 0 0 0 CrA5 CRAMFORD, PLUTO 1400281729 172265 0314.48975 17711.L F 0 0 0 0 0 CrA5 Actine, Riting, Eigenwo 1400281729 172265 031097.220164 F E 0 0 0 0 0 0 CrA5 Actine, Riting, Eigenwo 1501097.220165 S5103.3 X X P 0 0 0 0 0 0 CrA5 Actine, Riting, PL 228891093 689188 277375.220654 S5102.13 F 0 0 X 0 0 CrA5 Actine, Riting, PL 228691026 651022.23 G5 4981.5 F 0 0 X 0 0 CrA5 Actine, Riting, PL 228691026 65122.23 G 63544.49 F X 0 X 0 0 CrA5 Actine, Riting, Bachen, Crynthy, X 228691026 65122.23 G 63544.49 F X 0 X 0 0 CrA5 Actine, Riting, Bachen, Crynthy, X 228691026 65122.23 G 63544.	DCPAS-CRANFORD, MICKEY		545818	05X56.2493105	GS-0201-11								F		
E1885 Aubuin, Rillinny 20640607 33933 91273.243544 WS 2618.13 X X P D B D	DCPAS-CRANFORD, PLUTO		545820	05X56.2493107									F		
V DHB15 Acable, Neckein R 229901737 500633 D11007.20141 F E B C B E EHB15 Acable, Neckein R 229901737 500633 D110000.20147(GS 21611 F E B C C D E EHB15 Acable, Neckein R 22080173 500633 D11007.20147(GS 21611 F E B C C D E EHB15 Acable, Neckein R 220801735 500633 D11007.20147(GS 216113 F E B C C D E EHB15 Acable, Neckein R 220801735 500633 051102.31 F C D X D D E EHB15 Acable, Neckein R 220801735 93258 0974.223644 GS 5081.55 F X D X D X D X D X D X D X D X D X D X X D X D X D X X D X X D X X X D X X X X <td< td=""><th>and the provide states of the states of the</th><td></td><td></td><td></td><td></td><td>x</td><td>F X</td><td>P</td><td>D</td><td></td><td></td><td></td><td></td><td></td><td></td></td<>	and the provide states of the					x	F X	P	D						
EHRIS Aaentik. Utflogr P 22801003 40110 27715/2208064 05 1102.13 F I	EHRIS Aacbic, Ehuapjmd P	2127708289	513103	DS11097.228910	WG-6914-04	F	E								
THEIR Anthree, Jugimmitishe F 2253614549 453866 222515.2182520 GG-0544.09 F X 0	EHRIS Aaelbx, Nfflogr P	2228691093	498108	277375.2208654	GS-1102-13	F	-						X		D
Page 44						F	x		D				X		P
	Select / Deselect All														Þ
							Pa	ge 44	Ļ						
					Δ	s of I		-		2024					

- 1. The only fields that will be available for update in this mass process are as follows:
 - a. New Shutdown FI
 - b. New Shutdown FXI
 - c. New Shutdown FEI
 - d. New Administrative FI
 - e. New Administrative FXI
- 2. Population of the furlough columns
 - a. Current Shutdown FI Column this field is populated with the value found in the Person → Assignment → Furlough Indicator → Shutdown Furlough Indicator
 - b. New Shutdown FI Column this field is populated as follows:
 - (1) from either the Furlough Indicator Mass
 Upload Process Shutdown Furlough
 Indicator field or from the Furlough
 Indicator Mass Update Region Shutdown
 Furlough Indicator
 - (2) If no value is brought in from either the Furlough Indicator Mass Upload Process or from the Furlough Indicator Mass Update Region, then no update is performed when the process is executed.
 - c. Current Shutdown FXI Column this field is populated with the value found in the Person → Assignment → Furlough Indicator → Shutdown Furlough Excepted Indicator.
 - d. New Shutdown FXI Column this field is populated as follows:
 - if the Furlough Indicator Mass Upload Process is used, then this column is updated with the value contained in the Shutdown Furlough Excepted Indicator column, if provided.
 - (2) if the Furlough Indicator Mass Upload Process is not used, then the user will need to manually update this column if the New Shutdown FI Column = "X".

Page 45 As of February 27, 2024

- e. Current Shutdown FEI Column this field is populated with the value found in the Person → Assignment → Furlough Indicator → Shutdown Furlough Exempt Indicator.
- d. New Shutdown FEI Column this field is populated as follows:
 - (1) if the Furlough Indicator Mass Upload Process is used, then this column is updated with the value contained in the Shutdown Furlough Exempt Indicator column, if provided.
 - (2) if the Furlough Indicator Mass Upload Process is not used, then the user will need to manually update this column if the New Shutdown FI Column = "E".
- e. Current Administrative FI Column this field is populated with the value found in the Person → Assignment → Furlough Indicator → Administrative Furlough Indicator
- f. New Administrative FI Column this field is populated as follows:
 - (1) from either the Furlough Indicator Mass
 Upload Process Administrative Furlough
 Indicator field or from the Furlough
 Indicator Mass Update Region –
 Administrative Furlough Indicator
 - If no value is brought in from either the Furlough Indicator Mass Upload Process or from the Furlough Indicator Mass Update Region, then no update is performed when the process is executed.
- g. Current Administrative FXI Column this field is populated with the value found in the Person →
 Assignment → Furlough Indicator →
 Administrative Furlough Excepted Indicator.
- d. New Administrative FXI Column this field is populated as follows:
 - (1) if the Furlough Indicator Mass Upload
 Process is used, then this column is updated
 with the value contained in the

Page 46 As of February 27, 2024

DCPDS FURLOUGH USERS GUIDE Section 7 – Mass Furlough Process Administrative Furlough Excepted Indicator column, if provided. (2)if the Furlough Indicator Mass Upload Process is not used, then the user will need to manually update this column if the New Administrative FI Column = "X". Select/Deselect – Records can be selected/deselected as needed. (3) Only those records selected (records with a check-mark) will be processed. (4) Once all records have been updated/selected/deselected, click the SAVE ICON and then click the X Button to return to the Region Screen. 🍐 🔞 i 🔀 👘 🖆 💋 🛃 i 🥔 🖉 🌾 i 5 ? ass Furlough indicator Process (Preview) 🔅 **Furlough Indicator Mass Update Process Execute Button** (5) Execute Process Log Preview (1)Once all records have been updated/selected/deselected, the process is ready to be executed. (2) Upon selecting the Execute Button, if the Process Date is a current or past date, the user will receive the following message. Click OK to continue. This job will execute immediately. Do you Continue? ∕!∖ <u>O</u>K <u>Cancel</u> (3) Upon selecting the OK Button the following message will be displayed. Note Mass Action Final Process successfully submitted, Request ID is 2584973 (CIVDOD MASS ACTON FINAL SUBMIT). QK) (6) **Furlough Indicator Mass Update Process Log** Execute Process Log Preview KAC-TESTFIMU 11-OCT-2012 **Process Errored** rocess Success Total Preview Records Total Selected Records To view the status of the records selected once the process has (1)been executed, click the Process Log Button. Page 47 As of February 27, 2024

Section 7 – Mass Furlough Process

- (2) Process Errored shows the records that errored during the process
 - (a) Employee record had a value in the Furlough Indicator as of October 11, 2012 and this process attempted to update the employee record with September 15, 2012 date.



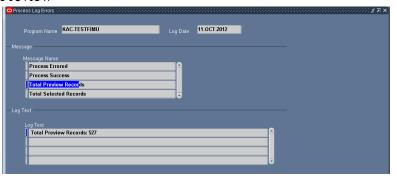
(b) User failed to update the New FEI when the New Furlough Indicator = "X"

Editor	×
Errored Record : NAME:EMP_NUMBER: 58201 SOID: QH PERSON_ID: 73901 POS_ID: 108856 Check Alert_messages in Preview. Error: User- Defined Exception	- 10 B
	J
QK Cancel Search	

(3) Process Success – shows the records that were successfully processed.

Program Name KAC-TESTFIMU	Log Date 11-OCT-2012
	Editor
fessage Name	Furlough Indicator successfully updated : NAME: EMP_NUMBER: 60637
Process Errored	SOID: QH PERSON_ID: 77164 POS_ID: 111942
Process Success	
Total Preview Records	
Total Selected Records	
ext Log Text	QK Çancel Search
Furlough Indicator successfully updated : NAME:	EMP_NUMBER: 60637 SOID: C
Furlough Indicator successfully updated : NAME:	EMP_NUMBER: 60642 SOID: Q
Furlough Indicator successfully updated : NAME:	EMP_NUMBER: 60364 SOID: (
Furlough Indicator successfully updated : NAME:	EMP_NUMBER: 60365 SOID: C -

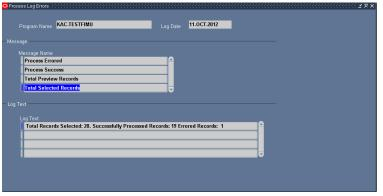
(4) Total Preview Records – shows the number of records in the Preview



Page 48 As of February 27, 2024

Section 7 – Mass Furlough Process

 (5) Total Selected Records – shows the total number of selected records, number of records processed successfully and the number of errored records.

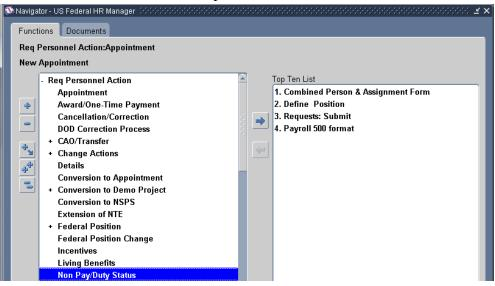


Page 49 As of February 27, 2024

8. Non Pay/Duty Status RPA (Manual RPA process) – This process allows the user to process single actions placing employees in a non pay status. This users guide will only address those NOAs necessary for a furlough (NOA 471 and NOA 472)

a. Legal Authority Codes that apply to both NOA 471 and NOA 472

- (1) VDR SES Employees Furlough that occurs during parts of one or more pay periods which is interrupted by days in pay and duty status (i.e., furlough on nonconsecutive days) And Employee is a Senior Executive Service appointee.
- (2) USM DCIPS Employees and employees not covered under 5 U.S.C. chapter 75 – Furlough that occurs during parts of one or more pay periods which is interrupted by days in pay and duty status (i.e., furlough on nonconsecutive days) And Is for more than 30 calendar days (or 22 workdays) or less and is effective under other than 5 U.S.C. chapter 75.
- (3) VAJ All employees covered under 5 U.S.C. chapter 75 Furlough that occurs during parts of one or more pay periods which is interrupted by days in pay and duty status (i.e., furlough on nonconsecutive days) And Is for more than 30 calendar days (or 22 workdays) or less and is effective under 5 U.S.C. chapter 75.



b. NOA 471 – Furlough (Non-continuous Furlough)

- (1) Data Elements:
 - (a) Type of Employment Extra Information → US Federal Non Pay or Non Duty – The Non Pay/Duty Status RPA Process requires the user to manually enter the Type of Employment. A review of the employee's record is required to determine the current value. For a NOA 471, the value should remain the current value.

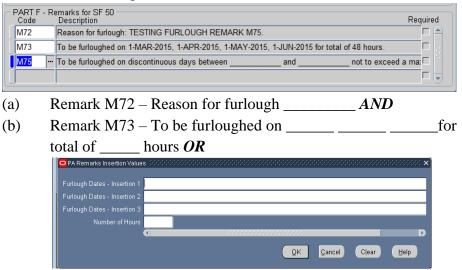
Page 50 As of February 27, 2024

Section 8 – Non Pay/Duty RPA (Manual RPA Process)

Extra PA Request Info	rmation: 16-DEC-2012(DCPAS-PATHWAYS, EMPLOYEE0001/Furlough) ゴカン
	and Address
	ýpe Eed Non Pay or Non Duty
🗢 Extra PA Request Info	mation in the construction of the constructio
Type of Er	nolovment a
Adverse Act	
Cause of Disciplin	
Date of Adve	
Days S	Suspended
Date Suspension Ove	er 30 Days
Date Suspension Unde	er 30 Days
PIP Ac	tion Taken
PIP Beg	jining Date
	nding Date
⊦ Pay Status USER	PIP Length RA Status Pay Status
Tay Status COEN	
	QK <u>Cancel</u> Clear <u>Help</u>
b) Extra	Information \rightarrow Furlough Indicator EIT
	Furlough Indicator
🖸 Extra P.	A Request Information - 2000/2000/2000/2000/2000/2000/2000/20
Eurlough	n Start Date - Non-continuous Furlough
	h End Date - Non-continuous Furlough
	ough Hours - Non-continuous Furlough
	QK Cancel Clear Help
1.	There are three data elements within this EIT that are
	required. These data elements are used to track when a
	-
	non-continuous furlough is processed on an employee.
	a. Furlough Start Date – Non-continuous Furlough
	b. Furlough End Date – Non-continuous Furlough
	c. Furlough Hours – Non-continuous Furlough.
2.	If one of Non-continuous data elements are not updated, the
۷.	• •
	following error message will be displayed when the user
	attempts to Update HR:
	Ch. Data segments Furlough Start Date, Furlough End Date and
	Furlough Hours found in Furlough Indicator DDF cannot be null when doing a NOA 471. (CIV PAR FURLOUGH IND REQU)
2	If Demonia M75, in calented during the DDA manage of
3.	If Remark M75 is selected during the RPA process, these
	data elements will be used to auto-populate the remark.
	The user will not be able to update the insertion values.
	Page 51

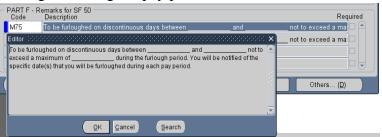
As of February 27, 2024

(2) Required Remarks – M72 is required and either Remark M73 or Remark M75 Remark are required.



Note: The insertion fields for the Furlough Dates are text fields and the text will appear exactly as entered. Users should ensure the dates entered in the insertion fields are uniform and consistent.

(c) Remark M75 – To be furloughed on discontinuous days between (beginning date of furlough period) and (ending date of furlough period) not to exceed a maximum of (number of hours) during the furlough period. Prior to the beginning of each pay period your supervisor will inform you of the specific date(s) that you will be furloughed during the pay period.

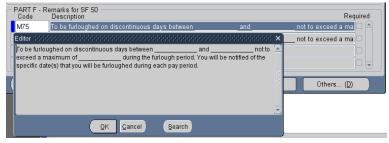


Note 1: When selecting M75, the insertion screen will not appear. When the remark appears on the RPA before it is processed, the fields will appear to be blank. The insertion values for M75 will be populated from the Furlough Indicator in the Extra Information \rightarrow Furlough Indicator EIT and will be populated into the RPA and NPA upon update HR.

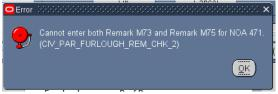
(d) CIV_PAR_FURLOUGH_REM_CHK_1 – If the user attempts to update HR without selecting either M73 or M75, the following error message will be displayed.

Page 52 As of February 27, 2024

Section 8 – Non Pay/Duty RPA (Manual RPA Process)



(e) CIV_PAR_FURLOUGH_REM_CHK_2 – If the user attempts to update HR after selecting both M73 and M75, the following error message will be displayed.



CIV_PAR_FURLOUGH_IND_REQU – If the user attempts to update HR without updating the Furlough Indicator DDF, the following error message will be displayed.

Extra PA Request Information: 01-OCT-2023(DCPAS-CRANFOR	RD, BANKJOB BEAGLE/Furlough 🗹 켜 🗙
Туре	
NAWC Lab Demo Appraisal	^
Print Auto-Generated Reports	
NSPS RIF Tenure	
US Federal Pay Pool History	
NSPS Information	
Demo Project Information	
Furlough Indicator	
Extra PA Request Information 3dddddddddddddddddddddddddddddddddddd	**************
Furlough Start Date - Non-continuous Furlough	
Furlough End Date - Non-continuous Furlough	
Furlough Hours - Non-continuous Furlough	
QK Cancel Cle	ear Help
Error 0000000000000000000000000000000000	0000000000000 ×
Data segments Furlough Start Date, Furlough Er	nd Date and
Furlough Hours found in Furlough Indicator DDF	
null when doing a NOA 471. (CIV_PAR_FURLO	
	<u>OK</u>

(3) Employee Statuses

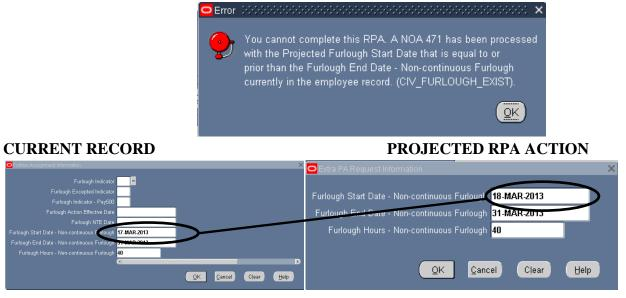
(f)

- (a) Assignment Status Remains as is
- (b) Pay Status Remains as is
- (c) Duty Status Remains as is

Page 53 As of February 27, 2024

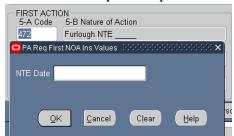
Section 8 – Non Pay/Duty RPA (Manual RPA Process)

- (d) Type of Employment User input is required. This value should not change. The user should input the same value as is currently in the employee record.
- (4) Overlapping Furlough Periods
 - (a) CIV_FURLOUGH_EXIST The following message will be displayed if the user attempts to update HR when the employee's projected Furlough Start Date Non-continuous Furlough data element is equal to or prior to the current Furlough End Date Non-continuous Furlough:



c. NOA 472 – Furlough NTE (Continuous Furlough)

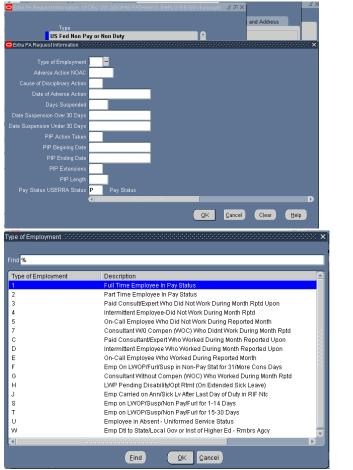
(1) NTE Date – Required input



- (2) Data Elements:
 - (a) Type of Employment Extra Information → US Federal Non Pay or Non Duty → Type of Employment The value input will depend on the length of the furlough

Page 54 As of February 27, 2024

Section 8 – Non Pay/Duty RPA (Manual RPA Process)



- 1. F Emp on LWOP/Furl/Susp in Non-Pay Stat for 31/More Cons Days
- 2. S Emp on LWOP/Susp/NonPay/Furl for 1-14 Days
- 3. T Emp on LWOP/Susp/NonPay/Furl for 15-30 Days
- (3) Required Remarks Remark M72 is required.

PART F - R Code	emarks for SF 50 Description								Required	1
M72	Reason for furlou	gh:								
PA Remark	ks Insertion Values							********		\cdot ×
Reason for F	Furlough									
						<u>0</u> κ	Cancel	Clear	Help)
	Code M72 PA Remari	M72 Reason for furlou	Code Description M72 Reason for furlough: PA Remarks Insertion Values 000000000000000000000000000000000000	Code Description M72 Reason for furlough:	Code Description M72 Reason for furlough: PA Remarks Insertion Values 000000000000000000000000000000000000	Code Description M72 Reason for furlough: PA Remarks Insertion Values PXXXXXXXXXXXXXXXXXXXXXXXXXXXXXXXXXXXX	Code Description MZ2 Reason for furlough:	Code Description M72 Reason for furlough: PA Remarks Insertion Values DOCUMENTATION Values Reason for Furlough	Code Description M72 Reason for furlough: PA Remarks Insertion Values >>>>>>>>>>>>>>>>>>>>>>>>>>>>>>>>	Code Description Required M72 Reason for furlough:

(a) Remark M72 – Reason for Furlough ____

- (4) Employee Statuses A NOA 292 is required to return the employee to a pay status and change the following statuses once the furlough has been concluded.
 - (a) Assignment Status Automatically changes to 29 Furlough NTE.

Page 55 As of February 27, 2024

Section 8 – Non Pay/Duty RPA (Manual RPA Process)

- (b) Pay Status Automatically changes to G Nonpay Status/Furlough NTE
- (c) Duty Status Automatically changes based on the number of days of the furlough 21 Over 30 days or 22 30 days or less
- (d) Type of Employment User input is required; value depends on the length of the furlough – F - 31 or more consecutive days, S - 1-14 days; T - 15-30 days.
- **d. Remarks for NOA 471 and NOA 472** The following remarks should be documented on the RPA based on the following conditions. Users should check employee records to determine which remarks are applicable and must be manually added by the user.
 - Remark G33 If the employee's current work schedule is "F" Full-time, "P" – Part-time, "S" – Part-time – Job Share, "B" – Baylor Plan, "G" – Full-Time Seasonal, "Q" – Part-Time Seasonal, T – Part-Time Seasonal Job Sharer.
 - (2) Remark B72 If the employee's current FEGLI Code does not equal "00", "05", "B0".
 - (3) Remark B41 If the employee's current Legal Authority Code equals "YEA", "YEF", or "YEG" and the employee's current FEHB Enrollment Code does not equal "X", "Y", or "Z"
 - (4) Remark B71 If the employee's current FEHB Enrollment Code does not equal "X", "Y", or "Z"

Page 56 As of February 27, 2024

Section 9 – Mass Furlough Process – Pay500 Only

9. Mass Furlough Process – Pay500 Only

Mass Furlough Process - Pay5	OD Only isobolocies because the second seco	in X
Mass Furlough Indicator		
Name	Status Unprocessed	
	Nonovomet from Eurlough	
Effective Date		
Process Date		
Selection Criteria		
Agency Group		
Servicing Office ID		
Personnel Office ID		
PAS Code		
UIC		
Furlough Indicator - Pay500		
Execute	Process Log	
2200ard	Eleview D	
	Mass Furlough Indicator Name Description Furlough Indicator - Pay500 Furlough Action Effective Date Process Date Selection Criteria Agency Group Servicing Office ID Personnel Office ID PAS Code UIC	Name Status Unprocessed Description Description Furlough Indicator - Pay500 N Nonexempt from Furlough Furlough Action Furlough NTE Date Process Date Selection Criteria Servicing Office ID Personnel Office ID PAS Code UIC Process Date

a. Mass Furlough Process – Pay500 Only General Information

- (1) Purpose: This process is used to flow a NOA 472 Furlough NTE to payroll at the beginning of a Lapse of Appropriations furlough to prevent employees from being paid and is not intended to be used for an Administrative furlough. This will allow agencies to place employees in a non-pay status at Payroll without generating SF-50s. Public Law 116-1, dated 1/16/2019 indicates that furloughed and excepted employees shall be paid during a covered lapse of appropriations. At the end of the the action is cancelled and the employees are placed back in a pay status effective at the beginning of the furlough period.
- (2) **Cancellation/Return To Duty Action (RTD):** A cancellation or Return to Duty action to remove the information from the Furlough Indicator EIT must be processed through this mass process at the end of the furlough period regardless of whether SF-50 furlough actions and RTD action are processed.

(3) Automatic Record Selection:

- (a) Furlough Indicator Values Only those employee records where the Shutdown Furlough Indicator have been coded with a value of "F" – Subject to Furlough or "X" – Excepted from Furlough will be available for processing through this mass process. Employees whose records are coded with an "E" – Exempt from Furlough, "N" – Not Subject to Furlough or whose records are null will not be brought into this process.
- (b) Assignment Status In addition, employees with the following assignment statuses will not be available in this process:
 - 1. 2 Suspend Assignment

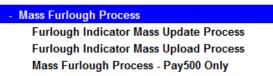
Page 57 As of February 27, 2024

Section 9 – Mass Furlough Process – Pay500 Only

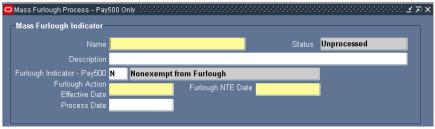
- 2. 28 Furlough
- 3. 29 Furlough NTE
- 4. 32 Leave Without Pay NTE
- 5. 34 Non Pay
- 6. 37 -Suspension NTE
- 7. 38 Suspension Indefinite
- 8. 159 Military Furlough
- 9. 162 LWOP Workers' Compensation
- 10. 193 Leave Without Pay US.
- (4) Types of Actions: There are four types of actions that can be processed through this mass process and will flow a Pay500 process to DFAS. *(See Section 9)*
 - (a) Placing an employee in a furlough (non-pay) status NOA 472
 - 1. Current Furlough Indicator Pay500 = Null
 - 2. New Furlough Indicator Pay500 = N or E
 - (b) Extending an employee in a furlough status NOA 002 corrects the original furlough action with a new NTE date
 - 1. Current Furlough Indicator Pay500 = N or E
 - 2. New Furlough Indicator Pay500 = N or E
 - 3. New Furlough Action Effective Date = Current Furlough Indicator Effective Date
 - 4. New Furlough NTE Date is greater than the Current Furlough NTE Date
 - (c) Cancelling a furlough action Return to duty an employee designated as Excepted at the end of the furlough and/or when Congressional action indicated that employees would be paid for the time they were furloughed – NOA 001.
 - 1. Current Furlough Indicator Pay500 = N or E
 - 2. New Furlough Indicator Pay500 = Null
 - 3. Current Furlough Action Effective Date is the same as the New Furlough Action Effective Date
 - (d) Returning employees to a pay status after being furloughed –
 Congressional action indicated that the employees would not be paid for the time they were furlough NOA 292.
 - 1. Current Furlough Indicator Pay500 = N or E
 - 2. New Furlough Indicator Pay500 = Null
 - 3. Current Furlough Action Effective Date is less than the New Furlough Action Effective Date

Page 58 As of February 27, 2024

(5) Navigation Screen for the Mass Furlough Process – Pay500 Only can be found under the Mass Furlough Process Menu Item on the Navigator Screen.



b. Mass Furlough Indicator – Pay500 Only Region



- (1) Name
 - (a) This field is required, must begin with MFI and is limited to 30 characters. Make a note of the name you type in as you will use it later when querying the process.
 - (b) CIV_MFI_NAME_CHECK Error Message If the name does not begin with MFI and the user attempts to move off of the field, the following error message will be displayed and upon clicking OK, the name will automatically be changed to include MFI at the beginning and will truncate to the name to 30 characters if necessary.



- (2) Status displays the status of the mass process.
 - (a) Unprocessed
 - (b) Submitted
 - (c) Preview Ready
 - (d) Processed
- (3) Description optional
- (4) Furlough Indicator Pay500

Page 59 As of February 27, 2024

Furlough Indicator - Pay500	>>>>>>>>>>>>>>>>>>>>>>>>>>>>>>>>>>>>>>
Find %	
Furlough Indicator - Pay50	0 Description
E	Excepted
N	Nonexempt from Furlough
	D
	Eind OK Cancel

- (a) Default value = "N" Nonexempt from Furlough
- (b) In addition to the values shown above, the user may blank out the field.
- (c) The value selected will populate into each employee record in the New FI-Pay500 Column in the Preview.
- (d) This field in combination with the Furlough Action Effective Date will drive the type of action that will be processed *(See Section 7.h.)*
- (5) Furlough Action Effective Date
 - (a) This field is required
 - (b) This field in combination with the Furlough Indicator Pay500 field will drive the type of action that will be processed (See Section 7.i.)
 - (c) This value will be populated in the New FI Action Effective Date Column in the Preview.
- (6) Furlough NTE Date
 - (a) This field is required when the Furlough Indicator Pay500 = "N" or "E"
 - (b) This value will be populated in the New Furlough NTE Date Column in the Preview
- (7) Process Date If left blank or with a previous date, the actions will process immediately. If the date is a future date, the process will be held in abeyance until the process date is reached.

c. Mass Furlough Process – Pay500 Only Selection Criteria Region

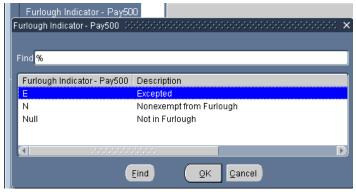


Page 60 As of February 27, 2024

 CIV_MFI_SEL_REQUIRED_DATA Error Message – At least one field must be populated in order for the process to execute. If the user fails to input at least one field, the following error message will be displayed.



- (2) Selecting more than one field serves as an "AND" function.
- (3) Furlough Indicator Pay500



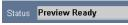
(a) If no value is selected from the Furlough Indicator – Pay500, then all records meeting the other values selected in the Selection Criteria will be brought through. If a value is selected, then only those records meeting the Furlough Indicator – Pay500 value in the Selection Criteria Region plus the other selection criteria will be brought through the process.

d. Mass Furlough Process – Pay500 Only Preview Button



Page 61 As of February 27, 2024

- (b) The Preview will not be available until the Status changes from Submitted to Preview Ready.
- (c) To view the status of the preview, click the F11 Button and reenter the mass process name in the Name area and click Ctrl F11 to view the Status. This may need to be done several times until the Status changes to Preview Ready.



(d) To view/select/update records, click the Preview Button. Preview Records Decision



- 1. Keep Existing Button Keep Existing Button will retain records and data that was extracted from DCPDS at the time the Preview was executed.
- Rebuild Button Rebuild Button Selecting the Rebuild Button will re-query DCPDS based on the values identified in the Selection Criteria. Any changes made in DCPDS or in the Selection Criteria will be brought into the Preview. Any record selections/updates made in the previous Preview will be removed.

Name M	FIKAC-TEST-MFP500	Fulough Action Effective Date 15-OCT	-2012 Eulou	igh NTE Date 15	NOV-2012		
	●AllHeeped.	O Ensessed Recents	Osap				
		Empl ID	CPCN	PP-SRS-GR	Furlough indicator	Furlough Excepted Indicator	Current FI-Pay500
~		61252	MT-0801.131890	GS-0801-11	F		
		61251	MT-0801.131889	GS-0801-11	F		
~		61253	MT-0801.131891	GS-0801-11	F		
		61254	MT-0801.131892	GS-0801-11	F		
		61255	MT-0801.131893	GS-0801-11	F		
	201	60364	MT-0801.129745	GS-0801-09	F		
		60365	MT-0801.129746	GS-0801-09	F		1
~		60366	MT-0801.129747	GS-0801-05	F		
×		60367	MT-0801.129748	GS-0801-07	F		
~		61305	MT-0028.132849	GS-8028-11	F		
		61250	MT-0801.131850	GS-0801-11	x	A	
	1.	61247	MT-0801.131851	GS-0801-11	x	1	1

(2) Preview Screenshots

Page 62 As of February 27, 2024

Section 9 – Mass Furlough Process – Pay500 Only

©≱ll Records	O <u>Processed</u> Reco	nda O <u>U</u> nproc					
		Current Furlough Act	tion Dt Current Furlough NTE	New FI-Pay5	00 New Furlo	ough Action [t Nev
×	61252			N	15-0CT-2	012	15-
×	61251			N	15-0CT-2	012	15.
×	61253			N	15-0CT-2	012	15-
×	61254			N	15-0CT-2		15.
	61255			N	15-0CT-2		15.
	60364			N	15-0CT-2		15.
×	60365			N	15-0CT-2		15-
*	60366			N	15-0CT-2		15.
2	60367 61305			N	15-0CT-2 15-0CT-2		15.
	61250			N	15-0CT-2		15.
~	61247		_	N	15-0CT-2		15
Select / Deselect	AII)	٩					
s Furlough Process - Pay500 Only ame MFIKAC-TEST-MFP500 오네 Tracords	Fulough Action Effective Date	CT-2012 Fullough I	NTE Date <mark>15-NOV-2012</mark> scient Reports				
	Empl ID	New Furlough NTE	Date Position Status	Agnmt Stat	Agcy Gp	POI	SOID
×	61252	15-NOV-2012	VALID	Active Appointme		2414	QH
N	61251	15-NOV-2012	VALID	Active Appointme	ont NV11	2414	QH
8	61253	15-NOV-2012	VALID	Active Appointme		2414	QH
N N	61254	15-NOV-2012	VALID	Active Appointme	and the second	2414	QH
N N	61255	15-NOV-2012	VALID	Active Appointme	and the second	2414	QH
N N	60364 60365	15-NOV-2012 15-NOV-2012	VALID	Active Appointme	and the second se	2414 2414	QH OH
2	60366	15-NOV-2012	VALID	Active Appointme	and the second se	2414	OH
	60367	15-NOV-2012	VALID	Active Appointme	and a second second	2414	OH
~	61305	15-NOV-2012	VALID	Active Appointme		2414	OH
-	61250	15-NOV-2012	VALID	Active Appointme		2414	QH
	61247	15-NOV-2012	VALID	Active Appointme	ent NV11	2414	QH
Select / Deselect	(Preview) Fulough Action Effective Date 15-0	CT-2012 Fullough	NTE Date 15-NOV-2012				
ss Furlough Process - Pay500 Only Name MFIKAC.TEST.MFP500 Orgil Precords	(Preview) Fulough Action 15.0 Effective Date O processed free	CT-2012 Fullough			Org Struc Code		iskoniski : Sym
ss Furlough Process - Play500 Cm/ Name MFIKACTEST-MFP500 Gradi Freedoto Selection Name	(Preview) Fulough Action Effective Date 15-0	ICT 2012 Fullough rds O Sloproe	NTE Date 15.NOV.2012	UIC/PAS	Org Struc Code		
ss Furlough Process - Pay500 Cm/ lame DIFIKACTEST-MFP500 Ø/2017 records Selection Name	(Preview) Fulough Action 15-0 Ø processel Press Empl ID 61252 61251	CT-2012 Fullough rdl Duty Station 062250053 062250053	NTE Date 15.NOV 2012 Costol Records Duty Station Description MONTEREY / MONTEREY MONTEREY / MONTEREY	UIC/PAS 62271 1 62271 1	Org Struc Code 11 11		
sa Furlough Process - Pay500 Cmly Jame MFIKAC-TEST-MFP500 Ø/2011 (records Selection Name	(Preview) Fulough Action 15:0 Effective Date 2) Erona stand Fleas 61252 61251 61253	CT-2012 Fullough rdl Ulterror Duty Station 062250053 062250053	NTE Date 15.NOV 2012 Insertil Records Duty Station Description MONTEREY / MONTEREY MONTEREY / MONTEREY MONTEREY / MONTEREY	UIC/PAS 62271 62271 62271	Org Struc Code 11 11		
ss Funlough Process - Paydol Only Name MFIKAC-TEST-MFP500 Øx311 Records Selection Name	(Preview) Effective Date Decessed Free Empl D 61252 61251 61253 61253 61254	CT 2012 Fulough rds C Unoros Duty Station 062250053 062250053 062250053	NTE Date 15.NOV 2012 Duty Station Description MONTEREY / MONTEREY MONTEREY / MONTEREY MONTEREY / MONTEREY	UIC/PAS 62271 1 62271 1 62271 62271 1	Org Struc Code 11 11 11 11		
sa Furlough Process - Pay500 Cmly Jame MFIKAC-TEST-MFP500 Ø/2011 (records Selection Name	(Preview) Fullough Action 15-0 Following Action 15-0 Forcessed Preview Empl ID 61252 61251 61253 61254 61255	CCT.2012 Fulough rd. 0 Sproc Duty Station 062250053 062250053 062250053 062250053	NTE Date 15 NOV 2012 State Reserved Duty Station Description MONTEREY / MONTEREY MONTEREY / MONTEREY MONTEREY / MONTEREY MONTEREY / MONTEREY	UIC/PAS 62271 62271 62271 62271 62271	Org Struc Code 11 11 11 11 11		
ss Furlough Process - Pay500 CmA lame DIFIKAC.TEST.MFP500 @/2017records Selection Name C C C C C C C C C	(Preview) Fulough Action 15:0 Effective Date 15:0 D processed Free 61252 61251 61253 61254 61255 60364	CT 2012 Fulough CDuty Station 062250053 062250053 062250053 062250053 062250053 062250053 062250053 062250053 062250053	NTE Date 15.NOV.2012 Duty Station Description MONTEREY / MONTEREY MONTEREY / MONTEREY MONTEREY / MONTEREY MONTEREY / MONTEREY PEARL HARBOR NAVAL	UIC/PAS 62271 6 62271 6 62271 6 62271 6 62271 6	Drg Struc Code 11 11 11 11 11 11 11		
ss Furlough Process - Payd00 Cm/ Name MFIKAC-TEST-MFP500 Ø/gil Records Selection Name	(Preview) Fullough Action 15-0 Following Action 15-0 Forcessed Preview Empl ID 61252 61251 61253 61254 61255	CCT.2012 Fulough rd. 0 Sproc Duty Station 062250053 062250053 062250053 062250053	NTE Date 15 NOV 2012 State Reserved Duty Station Description MONTEREY / MONTEREY MONTEREY / MONTEREY MONTEREY / MONTEREY MONTEREY / MONTEREY	UIC/PAS 62271 62271 62271 62271 62271 62271 62271 62271	Org Struc Code 11 11 11 11 11		
sa Funtouph Process - Pay500 Cm/ Hame INFIKAC-TEST-MFP500 IN/2016 records Selection Name C C C C C C C C C C C C	(Preview) Fulough Action 15:02 Effective Date 15:02 Concessed Reco Emplific 61252 61253 61254 612555 61255 61255 612555 61255 612	CT 2012 Fullough CT 2012 Fullough Duty Station 062250053 06260 05250053 06260 05250053 06260 05250053 0525005 052500 0525005 0525005 0525005 05250 05250 0525005 0525005 05250 05250 05250 0525 0525 0525 0525 0525 0525 0525 0525 052 052	NTE Date 15.NOV.2012 Duty Station Description MONTEREY / MONTEREY MONTEREY / MONTEREY MONTEREY / MONTEREY MONTEREY / MONTEREY MONTEREY / MONTEREY MONTEREY / MONTEREY PEARL HARBOR NAVAL	UIC/PAS 62271 62271 62271 62271 62271 62271 62271 62271 62271	Drg Struc Code 11 11 11 11 11 11 11 11		
sa Funtouph Process - Pay500 Cm/ Hame MFIKAC-TEST-MFP500 Ø/2011/records Selection Name	(Preview) Fulough Action 15:00 Effective Date 15:00 61252 61253 61253 61254 61255 60364 60365 60366 60365	CT 2012 Fullough CT 2012 Fullough Duty Station 062250053 062250053 062250053 062250053 062250053 158206003 158206003 158206003 158206003	NTE Date 15.NOV 2012 Duty Station Description MONTEREY / MONTEREY MONTEREY / MONTEREY MONTEREY / MONTEREY MONTEREY / MONTEREY MONTEREY / MONTEREY MONTEREY / MONTEREY PEARL HARBOR NAVAL PEARL HARBOR NAVAL	UIC/PAS 62271 62271 62271 62271 62271 62271 62271 62271 62271	Org Struc Code 11 13 14 14 14 14 14 14		
sa Funtouph Process - Pay500 Cm/ Aame UIFIKAC-TEST-MFP500 ©/2016records Selection Name C C C C C C C C C C C C C C C C C C C	(Preview) Fulough Action Effective Date 2 (2000 355 of Freed 6 (1252 6 (1253 6 (1254 6 (1255 6 (1255 6 (1255 6 (1255 6 (1255 6 (1255 6 (1255 6 (1255 6 (1255 6 (1256 6 (1256) 6 (1256)	CT 2012 Pulough CT 2012 Pulough Duty Station 062250053 062250053 062250053 062250053 062250053 15820600 15820600 15820600 15820600 15820600 1582060 1582060 1582060 1582060 1582060 1582060 1582060 1582060 1582060 1582060 1582060 1582060 1582060 1582060 1582060 15820 1582060 1582060 1582060 1582060 1582060 1582060 1582060 1582060 15820 1582060 1582060 1582060 15820 1582060 1582060 1582060 15820 1582060 1582060 1582 15820 1582 1582 1582 1582 1582 1582 1582 158 1582 158 158 158 158 158 158 158 158 158 158	NTE Date 15.NOV.2012 Duty Station Description MONTEREY / MONTEREY MONTEREY / MONTEREY MONTEREY / MONTEREY MONTEREY / MONTEREY MONTEREY / MONTEREY PEARL HARBOR NAVAL PEARL HARBOR NAVAL PEARL HARBOR NAVAL PEARL HARBOR NAVAL BANGOR / KITSAP / WAX MONTEREY / MONTEREY	UIC/PAS 62271 62271 62271 62271 62271 62271 62271 62271 62271 62271 62271 62271 62271	Drg Struc Code 11 11 11 11 11 11 11 11 11 11 11 11 11		
ss Furlough Process - Pay500 CmA lame DIFIKAC-TEST-MFP500 @Adjifreconfu Selection Name Cr Cr Cr Cr Cr Cr Cr Cr Cr Cr Cr Cr Cr	(Preview) Fulough Action 15:0 Effective Date 15:0 Processed Free Empl ID 61252 61251 61253 61254 61255 60366 60366 60367 61305	CT 2012 Pulough CT 2012 Pulough Duty Station 062250053 062250053 062250053 062250053 062250053 158206003 158206003 158206003 062250053 062250053	NTE Date 15.NOV.2012 Duty Station Description MONTEREY / MONTEREY MONTEREY / MONTEREY MONTEREY / MONTEREY MONTEREY / MONTEREY PEARL HARBOR NAVAL PEARL HARBOR NAVAL PEARL HARBOR NAVAL BANGOR / KITSAP / WAX	UIC/PAS 62271 62271 62271 62271 62271 62271 62271 62271 62271 62271 62271 62271 62271	Org Struc Code 11 11 11 11 11 11 11 11 11 11 11		
ss Funtouph Process - Paydoo Only Name MFIKAC-TEST-MFP500 Ø/2011 (records) Selection Name	(Preview) Effective Date Decessed Free Empl D 61252 61253 61254 61255 60366 60365 60366 60365 61305 61305 61247 All	CT 2012 Pulough CT 2012 Pulough Duty Station 062250053 06250053 06250055 06250055 06250055 06250055 06250055 06250055 06250055 06250055 06250055 06250055 06250055 06250055 06250055 06250055 06250055 0625005 06250055 06250055 06250055 06250055 06250055 06250055 06250055 06250055 06050 0605005 060500 060500 060500 060500 0605000 060	NTE Date 15 NOV 2012 STEP Reserved Duty Station Description MONTEREY / MONTEREY MONTEREY / MONTEREY MONTEREY / MONTEREY MONTEREY / MONTEREY PEARL HARBOR NAVAL PEARL HARBOR NAVAL PEARL HARBOR NAVAL PEARL HARBOR NAVAL BANGOR / KITSAP / WAX MONTEREY / MONTEREY MONTEREY / MONTEREY	UIC/PAS 62271 62271 62271 62271 62271 62271 62271 62271 62271 62271 62271 62271 62271	Drg Struc Code 11 11 11 11 11 11 11 11 11 11 11 11		: Sym
ss Futlough Process - Pay500 Cm/ Jame MFIKAC-TEST-MFP500 Ø/diffrecords Selection Name C C C C C C C C C C C C C C C C C C C	(Preview) Effective Date Decessed Free Empl D 61252 61253 61254 61255 60366 60365 60366 60365 61305 61305 61247 All	CT2012 Pulough Pulough Duty Station 062250053 062250053 062250053 062250053 062250053 158206003 158206003 158206003 158206003 062250053 06250053 062250053 062250053 062250053 062250053 062250053 062250053 062250053 062250053 062250053 062250053 062250053 062250053 062250053 062250053 062250053 062250053 062250053 062250053 06250055 0625005 06250055 0625005505 06250055 06250055 06250055 06250055	NTE Date 15 NOV 2012 STEP Reserved Duty Station Description MONTEREY / MONTEREY MONTEREY / MONTEREY MONTEREY / MONTEREY MONTEREY / MONTEREY PEARL HARBOR NAVAL PEARL HARBOR NAVAL PEARL HARBOR NAVAL PEARL HARBOR NAVAL BANGOR / KITSAP / WAX MONTEREY / MONTEREY MONTEREY / MONTEREY	UIC/PAS 62271 62271 62271 62271 62271 62271 62271 62271 62271 62271 62271 62271 62271 62271 62271	Drg Struc Code 11 11 11 11 11 11 11 11 11 11 11 11		: Sym
ss Furtough Process - Pay500 Cm/ Jame DiFIKAC.TEST-MFP500 OF/2017 records Selection Name Select / Deselect 1 Select / Deselect 1	(Preview) Fulough Action Effective Date 0 Processed Frees 61252 61253 61254 61253 61254 61255 60366 60366 60366 60366 61305 61250 61267 61305 61250 61267 61305 61250 61267 61305 61260 61270 61270 61270 61281 61282 61281 61283 61285 61283 61285 61283 61283 61283 61283 61283 61283 61283 61283 61285 61283 612	CT2012 Pulough Pulough Duty Station 062250053 062250053 062250053 062250053 062250053 158206003 158206003 158206003 158206003 062250053 06250053 062250053 062250053 062250053 062250053 062250053 062250053 062250053 062250053 062250053 062250053 062250053 062250053 062250053 062250053 062250053 062250053 062250053 062250053 06250055 0625005 06250055 0625005505 06250055 06250055 06250055 06250055	NTE Date 15.NOV.2012 Duty Station Description MONTEREY / MONTEREY MONTEREY / MONTEREY MONTEREY / MONTEREY MONTEREY / MONTEREY PEARL HARBOR NAVAL PEARL HARBOR NAVAL PEARL HARBOR NAVAL BANGOR / KITSAP / WAS MONTEREY / MONTEREY MONTEREY / MONTEREY MONTEREY / MONTEREY	UIC/PAS 62271 6227	Drg Struc Code 11 11 11 11 11 11 11 11 11 11 11 11		Empl ID
ss Furtough Process - Paydoo Ciniy Aame INFIKAC-TEST-MFP500 Øddi Frecord a Selection Name Select / Deselect a Select / Deselect a Select / Deselect a Select / Deselect a MERIKAC-TEST-MFP500 Ødi Frecord a	((Preview) Fulough Action Effective Date 61252 61253 61254 61255 60366 60365 60365 60365 60365 61305 61250 61305 61250 61305 61250 61305 61250 61305 61250 61305 61305 61305 61250 61305 61250 61305 61250 61305 61250	Duty Station Duty Station 062250053	NTE Date 15.NOV.2012 Duty Station Description MONTEREY / MONTEREY MONTEREY / MONTEREY MONTEREY / MONTEREY MONTEREY / MONTEREY PEARL HARBOR NAVAL PEARL HARBOR NAVAL PEARL HARBOR NAVAL BANGOR / KITSAP / WAS MONTEREY / MONTEREY MONTEREY / MONTEREY MONTEREY / MONTEREY	UIC/PAS 62271 6271	Drg Struc Code 11 11 11 11 11 11 11 11 11 11 11 11		Empl ID
ss Furtough Process - Pay500 Cm/ Jame DIFIKAC.TEST.MFP500 Ø/2017records Selection Name Select / Deselect Select / Deselect Select / Deselect Select / Deselect Select / Deselect Name Ø/2017records Selection Name	(Preview) Fulough Action Effective Date 0 Processed Frees 61252 61253 61254 61253 61254 61255 60366 60366 60366 60366 61305 61250 61267 61305 61250 61267 61305 61250 61267 61305 61260 61270 61270 61270 61281 61282 61281 61283 61285 612	Duty Station Duty Station 062250053	NTE Date 15.NOV.2012 Duty Station Description MONTEREY / MONTEREY MONTEREY / MONTEREY MONTEREY / MONTEREY MONTEREY / MONTEREY PEARL HARBOR NAVAL PEARL HARBOR NAVAL PEARL HARBOR NAVAL BANGOR / KITSAP / WAS MONTEREY / MONTEREY MONTEREY / MONTEREY MONTEREY / MONTEREY	UIC/PAS 62271 6227	Drg Struc Code 11 11 11 11 11 11 11 11 11 11 11 11		Empl ID
ss Furtough Process - Pay500 Cm/ Aame DEFIKAC-TEST-MEP500 Ø/2/I Frecords Selection Name Selection Name Ø/2/I Frecords Selection Name Selection Name	(Preview) Fulough Action 15:0 Emetho Date 15:0 61252 61253 61254 61255 60366 60367 61305 61320 8	Duty Station Duty Station 062250053 07	NTE Date 15.NOV.2012 Duty Station Description MONTEREY / MONTEREY MONTEREY / MONTEREY MONTEREY / MONTEREY MONTEREY / MONTEREY PEARL HARBOR NAVAL PEARL HARBOR NAVAL PEARL HARBOR NAVAL BANGOR / KITSAP / WAS MONTEREY / MONTEREY MONTEREY / MONTEREY MONTEREY / MONTEREY	UIC/PAS 62271 626	Drg Struc Code 11 11 11 11 11 11 11 11 11 11 11 11		Empl ID 61252 61251
ss Furlough Process - Pay500 Cm/ Aame DEFIKAC-TEST-MEP500 Old Breamin Selection Name Select / Deselect Select / Deselect Selecton Name	(Preview) Fulough Action 15:0 Emplie 61252 61253 61254 61255 61254 61255 61256 61305 61305 61305 61305 61305 61305 61305 61247 All Fulough Action 15:0 Effective Date Fulough Action 15:0 Fulough Action 15:0 Fulou 15:0 Fulo	Duty Station Duty Station 062250053 07	NTE Date 15.NOV.2012 Duty Station Description MONTEREY / MONTEREY MONTEREY / MONTEREY MONTEREY / MONTEREY MONTEREY / MONTEREY PEARL HARBOR NAVAL PEARL HARBOR NAVAL PEARL HARBOR NAVAL BANGOR / KITSAP / WAS MONTEREY / MONTEREY MONTEREY / MONTEREY MONTEREY / MONTEREY	UIC/PAS 62271 6227	Drg Struc Code 11 11 11 11 11 11 11 11 11 11 11 11		Empl ID 61232 61251 61253
ss Furtough Process - Pay500 Cm/ Jame DIFIKAC.TEST-MFP500 Ø/2017records Selection Name Select / Deselect Select / Deselect Select / Deselect Selection Name Selection Name	(Preview) Fulough Action Effective Date 61252 61253 61254 61254 61255 60366 60366 60367 61305 61260 61267 61305 61260 61267 61305 61260 61267 61305 61260 61267 61305 61260 61267 61305 61260 61267 61305 61260 61267 61305 61251 61250 61251 61250 61251 61250 61251 61250 61251 61250 61251 61251 61250 61251 61250 61251 61250 61251 61255 61255 61255 61256 61257 61253 61253 61254 61253 61254 61253 61254 61255 6	Duty Station Duty Station 062250053 07	NTE Date 15.NOV.2012 Duty Station Description MONTEREY / MONTEREY MONTEREY / MONTEREY MONTEREY / MONTEREY MONTEREY / MONTEREY PEARL HARBOR NAVAL PEARL HARBOR NAVAL PEARL HARBOR NAVAL BANGOR / KITSAP / WAS MONTEREY / MONTEREY MONTEREY / MONTEREY MONTEREY / MONTEREY	UIC/PAS 62271 6227	Drg Struc Code 11 11 11 11 11 11 11 11 11 11 11 11		Empl ID 61251 61251 61254
ss Furtough Process - Pay500 Cm/ Jame DiFIKAC-TEST-MFP500 Ø/2017records Selection Name Selection Name Selection Name Selection Name	((Preview) Fulough Action 15:0 Emplitic 61223 61251 61223 61251 61253 61264 60366 60366 60366 60366 60366 61305 61305 61250 61220 61220 61247 All Fulough Action 15:0 Effective Date 15:0 61252 61253 61255 61253 61255 61253 61255 61	Duty Station Duty Station 062250053 07	NTE Date 15.NOV.2012 Duty Station Description MONTEREY / MONTEREY MONTEREY / MONTEREY MONTEREY / MONTEREY MONTEREY / MONTEREY PEARL HARBOR NAVAL PEARL HARBOR NAVAL PEARL HARBOR NAVAL BANGOR / KITSAP / WAS MONTEREY / MONTEREY MONTEREY / MONTEREY MONTEREY / MONTEREY	UIC/PAS 62271 62272 62271 62272 6272 6	Drg Struc Code 11 11 11 11 11 11 11 11 11 11 11 11		Empt ID 61252 61251 61254 61254
ss Furtough Process - Pay500 Cm/ Jame DiFIKAC.TEST-MFP500 Ø/2017records Selection Name Select / Deselect Select / Deselect Select / Deselect Select / Deselect Select / Deselect Select / Deselect Select / Deselect Selection Name Selection Name	(Preview) Fulough Action Effective Date 61252 61253 61254 61255 60366 60367 61305 61305 61305 61305 61305 61305 61305 61305 61305 61305 61305 61305 61320 81247 All Fulough Action Effective Date Follough Action Effective Date Follough Action Effective Date Follough Action Effective Date Follough Action Effective Date 61252 61253 61254 61255 61254 61255 61254 61255 61254 61255 61254 61255 61254 61255 61254 61255 61254 61255 61254 61255 61254 61255 61254 61255 61254 61252 61254 61252 61254 61250 61254 61250 61254 61250 61254 61255 61254 61255 61254 61255 61254 61255 61256	Duty Station Duty Station 062250053 07	NTE Date 15.NOV.2012 Duty Station Description MONTEREY / MONTEREY MONTEREY / MONTEREY MONTEREY / MONTEREY MONTEREY / MONTEREY PEARL HARBOR NAVAL PEARL HARBOR NAVAL PEARL HARBOR NAVAL BANGOR / KITSAP / WAS MONTEREY / MONTEREY MONTEREY / MONTEREY MONTEREY / MONTEREY	UIC/PAS 62271	Drg Struc Code 11 11 11 11 11 11 11 11 11 11 11 11		Empl (D 6 1222 6 1231 6 1234 6 1234 6 1234 6 1234 6 1236 6 1236 6 1336 6 1336
ss Furtough Process - Pay500 Cm/ Jame DiFIKAC-TEST-MFP500 Ø/2017 records Selection Name Selection Name Selection Name Selection Name	(Providew) Fuldough Action Effective Date 61252 61253 61254 61255 60364 60365 60365 61305 61305 61305 61305 61305 61305 61305 61305 61305 61305 61305 61305 61305 61305 61305 61305 61305 61325 61355 61355 61355 61355 61355 61355 61355 61355 61355 61355 61355 61355 61355	Duty Station Duty Station 062250053 07	NTE Date 15.NOV.2012 Duty Station Description MONTEREY / MONTEREY MONTEREY / MONTEREY MONTEREY / MONTEREY MONTEREY / MONTEREY PEARL HARBOR NAVAL PEARL HARBOR NAVAL PEARL HARBOR NAVAL BANGOR / KITSAP / WAS MONTEREY / MONTEREY MONTEREY / MONTEREY MONTEREY / MONTEREY	UIC/PAS 62271 6271	Drg Struc Code 11 11 11 11 11 11 11 11 11 11 11 11		Empi ID 6 1252 6 1251 6 1253 6 1254 6 1255 6 1253 6 1255 6 1255 7
ss Furtough Process - Pay500 Cm/ Aame DiFIKAC-TEST-MFP500 Ø/2/I Frecords Selection Name Selection Name MFIKAC-TEST-MFP500 Ø/2/I Frecords Selection Name Selection Name	(Preview) Fulough Action Effective Date 61252 61253 61254 61255 61256 60366 60367 61260 61247 All Fulough Action Effective Date Fulough Action Effective Date Fulough Action Effective Date 61252 61253 61254 61253 61254 61253 61254 61255 61254 61255 61254 61255 61254 61255 61254 61255 61254 61255 61254 61255 61256 61256 61256 61256 61256 61266 61267 61257 61251 61250	Duty Station Duty Station 062250053 07	NTE Date 15.NOV.2012 Duty Station Description MONTEREY / MONTEREY MONTEREY / MONTEREY MONTEREY / MONTEREY MONTEREY / MONTEREY PEARL HARBOR NAVAL PEARL HARBOR NAVAL PEARL HARBOR NAVAL BANGOR / KITSAP / WAS MONTEREY / MONTEREY MONTEREY / MONTEREY MONTEREY / MONTEREY	UIC/PAS 62271 6271 6	Drg Struc Code 11 11 11 11 11 11 11 11 11 11 11 11		Empl ID 61252 61251 61254 61254 61255 61254 61255 61366 61365
ss Furtough Process - Pay500 Cm/ Jame MFIKAC.TEST-MFP500 @/2016records Selection Name Select / Deselect - Select / Deselect - Select / Deselect - Select / Deselect - Select / Deselect - Selection Name Selection Name	(Preview) Fuldoigh Action Effective Date 61252 61253 61254 61255 60366 60366 61305 61260 61260 6127 61305 6128	Duty Station Duty Station 062250053 07	NTE Date 15.NOV.2012 Duty Station Description MONTEREY / MONTEREY MONTEREY / MONTEREY MONTEREY / MONTEREY MONTEREY / MONTEREY PEARL HARBOR NAVAL PEARL HARBOR NAVAL PEARL HARBOR NAVAL BANGOR / KITSAP / WAS MONTEREY / MONTEREY MONTEREY / MONTEREY MONTEREY / MONTEREY	UIC/PAS 62271 6 62271 6 6 6 6 6 6 6 7 7 10 10 10 10 10 10 10 10 10 10 10 10 10	Drg Struc Code 11 11 11 11 11 11 11 11 11 11 11 11		Empl ID 61293 61251 61254 61254 61254 61254 61255 61256 61365 61305 61305 61305
ss Furtough Process - Pay500 Cm/ Aame DiFIKAC-TEST-MFP500 Ø/2/I Frecords Selection Name Selection Name MFIKAC-TEST-MFP500 Ø/2/I Frecords Selection Name Selection Name	(Preview) Fulough Action Effective Date 61252 61253 61254 61255 61256 60366 60367 61260 61247 All Fulough Action Effective Date Fulough Action Effective Date Fulough Action Effective Date 61252 61253 61254 61253 61254 61253 61254 61255 61254 61255 61254 61255 61254 61255 61254 61255 61254 61255 61254 61255 61256 61256 61256 61256 61256 61266 61267 61257 61251 61250	Participation Participation Dury Station 0 (2250053) 0 (2250053) 0 (2250053) 0 (2250053) 0 (2250053) 0 (2250053) 0 (2250053) 0 (2250053) 0 (2250053) 0 (2250053) 0 (2250053) 1 (38206003) 1 (38206003) 1 (38206003) 1 (38206003) 1 (38206003) 1 (38206003) 0 (2250053) 0 (2250053) 0 (NTE Date 15.NOV.2012 Duty Station Description MONTEREY / MONTEREY MONTEREY / MONTEREY MONTEREY / MONTEREY MONTEREY / MONTEREY PEARL HARBOR NAVAL PEARL HARBOR NAVAL PEARL HARBOR NAVAL BANGOR / KITSAP / WAS MONTEREY / MONTEREY MONTEREY / MONTEREY MONTEREY / MONTEREY	UIC/PAS 62271 6271 6	Drg Struc Code 11 11 11 11 11 11 11 11 11 11 11 11		Empl ID 61252 61251 61254 61254 61255 61254 61255 61366 61365
ss Furtough Process - Pay500 Cm/ Jame MFIKAC.TEST-MFP500 @/2016records Selection Name Select / Deselect - Select / Deselect - Select / Deselect - Select / Deselect - Select / Deselect - Selection Name Selection Name	(Preview) Fulough Action 61252 61253 61254 61255 61255 61256 60365 61305 61305 61247 All Fulough Action Folough Action 61305 61325 61325 61325 61251 61252 61252 61251 61251 61251 61251 61252 61251 6	Duty Station Duty Station 062250053 07	NTE Date 15.NOV.2012 Duty Station Description MONTEREY / MONTEREY MONTEREY / MONTEREY MONTEREY / MONTEREY MONTEREY / MONTEREY PEARL HARBOR NAVAL PEARL HARBOR NAVAL PEARL HARBOR NAVAL BANGOR / KITSAP / WAS MONTEREY / MONTEREY MONTEREY / MONTEREY MONTEREY / MONTEREY	UIC/PAS 62271 6 62271 6 6 6 6 6 6 6 7 7 10 10 10 10 10 10 10 10 10 10 10 10 10	Drg Struc Code 11 11 11 11 11 11 11 11 11 11 11 11		Empl ID 61293 61251 61254 61254 61254 61254 61255 61256 61365 61305 61305 61305

- New FI-Pay500 Column This column will be populated from the Furlough Indicator - Pay500 field from the Mass Furlough Indicator – Pay500 Region and can be changed as needed.
- New Furlough Action Date Column This column will be populated from the Furlough Action Effective Date from the Mass Furlough Indicator – Pay500 Region and can be changed as needed.
- (5) New Furlough NTE Date Column This column will be populated from the Furlough NTE Date from the Mass Furlough Indicator – Pay500 Region and can be changed as needed.
- (6) Select/Deselect Records can be selected/deselected as needed. Only those records selected will be processed.
- (7) Once all records have been updated/selected/deselected, click the SAVEICON and then click the X to return to the Region Screen.



e. Mass Furlough Process – Pay500 Only Execute Button

🕌 Oracle Applications - de	wey_R12SQT (For Official Use Only - Privacy Act of 1974)
Eile Edit View Folder	Iools Window Help
🛤 🏷 🐼 । 冬 🔅	बे 👌 🖗 🖂 🕫 👘 🖉 🚅 🎜 🗐 🖉 🖗 🛯 🗑 🗑 🖉
OMass Furlough Indicato	r Process 관계X
-Mass Furlough India	sator
Name	MFI-KAC-PROCESS LOG TEST Status Preview Ready
Description	
Furlough Ind Code	N Nonexempt from Furlough
Furlough Action Effective Date	15-0CT-2012 Furlough NTE Date 15-NOV-2012
Process Date	
Selection Criteria	
Agency Group	
Servicing Office ID	
Personnel Office ID	Continue?
PAS Code	
UIC	
Furlough Ind Code	
Execute	Process Log Preview

DCPDS FURLOUGH USERS GUIDE Section 9 – Mass Furlough Process – Pay500 Only <u>клх</u> Mass Furlough Indicator Name MFI-KAC-PROCESS LOG TEST Submitted Furlough Ind Code N Nonexempt from Furlough 15-0CT-2012 Furlough NTE Date 15-NOV-2012 Selection Criteria Note Servicing Office ID GJ LRD Civilia Mass Action Final Process successfully submitted, Request ID is 5505998 (CIVDOD_MASS_ACTON_FINAL_SUBMIT). <u>0</u>κ Execute Process Log Preview

- (1) Once all changes have been made, the process is not ready to be executed. To execute the process, click the Execute Button
- (2) Upon executing the process, the following updates to DCPDS and Pay500 will be made:
 - (a) Place an employee in a furlough (non-pay) status Current Furlough Indicator – Pay500 = Null and New Furlough Indicator – Pay500 = "N" or "E"
 - 1. DCPDS will be updated as follows:
 - a. Furlough Indicator Pay500, Furlough Action Effective Date and Furlough NTE Date will be updated with the values found in the Preview identified as "NEW"
 - b. Duty Status
 - If the NTE Date is > 30 days than the Effective Date, then update the Duty Status to 21.
 - (2) If the NTE Date is < 30 days than the Effective Date, then update the Duty Status to 22.
 - 2. Pay500 will be updated as follows:
 - a. Nature of Action (position 70-72) with NOA 472
 - b. Effective Date (position 73-78) with the New Furlough Action Effective Date
 - c. Duty Status (position 187-188) with the New Duty Status

Page 65 As of February 27, 2024

- d. NTE DATE/3R Service Agreement End Date (position 397-402) with the New Furlough NTE Date
- (b) Extends the time an employee is on furlough Current Furlough Indicator – Pay500 = "N" or "E" and the New Furlough Indicator Pay500 in the Preview Screen = "N" or "E", the New Furlough Action Effective Date is the same date as the current Furlough Action Effective Date and the New Furlough NTE Date is > Current Furlough NTE Date
 - 1. DCPDS will be updated as follows
 - a. Furlough Indicator Pay500, Furlough Action Effective Date and Furlough NTE Date will be updated with the values found in the Preview identified as "NEW"
 - 2. Pay500 will be updated as follows:
 - a. Nature of Action (position 70-72) with NOA 002
 - b. Effective Date (position 73-78) with the New Furlough Action Effective Date
 - c. Corrected Nature of Action Code (position 305-307) with NOA 472
 - d. NTE DATE/3R Service Agreement End Date (position 397-402) with the New Furlough NTE Date
- (c) Cancels a furlough employees will be paid for the furlough period or Excepted employees are return to pay status to the beginning of the furlough – Current Furlough Indicator Code is "N" or "E" and the New Furlough Indicator Code = "Null" and Current Furlough Action Effective Date is the same as the date in the New Furlough Action Effective Date
 - 1. DCPDS will be updated as follows:
 - a. Furlough Indicator Pay500, Furlough Action Effective Date and Furlough NTE Date will be updated with the values found in the Preview identified as "NEW"
 - b. Duty Status will be updated with a value of "00"
 - 2. Pay500 will be updated as follows:
 - a. Nature of Action (position 70-72) with NOA 001
 - b. Effective Date (position 73-78) with the New Furlough Action Effective Date

Page 66 As of February 27, 2024

- c. NTE DATE/3R Service Agreement End Date (position 397-402) with the New Furlough NTE Date
- (d) Returns an employee to a pay status at the end of a furlough period Furloughed employees are not being paid during the furlough period Current Furlough Indicator Code is "N" or "E" and the New Furlough Indicator Code = "Null" and Current Furlough Action Effective Date is prior to the date in the New Furlough Action Effective Date
 - 1. DCPDS will be updated as follows:
 - a. Furlough Indicator Pay500, Furlough Action Effective Date and Furlough NTE Date will be updated with the values found in the Preview identified as "NEW"
 - b. Duty Status will be updated with a value of "00"
 - 2. Pay500 will be updated as follows:
 - a. Nature of Action (position 70-72) with NOA 292
 - b. Effective Date (position 73-78) with the New Furlough Action Effective Date
 - c. NTE DATE/3R Service Agreement End Date (position 397-402) with null.

f. Mass Furlough Process – Pay500 Only Process Log

- (1) To view the Process Logs, click the Progress Log Button
- (2) Process Success Process Success lists those records that processed successfully

Process Log Errors 2				000000003 개 X
Program Name	MFLKAC-TEST-PROCESSLOGS	Log Date	10-0CT-2012	I
Message				
Message Name				
Process Suc	cess			
Total Previe	w Records			
Total Select	ed Records			
Log Text				
Log Text				
Furlough In	dicator successfully updated : NAME:			EMP_NUME
Furlough In	dicator successfully updated : NAME:			EMP_NUME
1				
1				

(3) Total Preview Records – Total Preview Records lists the total number of records in the preview.

Page 67 As of February 27, 2024

DCPDS FURLOUGH USERS GUIDE Section 9 – Mass Furlough Process – Pay500 Only

Process Log Errors Program Name MFI-KAC-TEST-PROCESSLOGS	Log Date	10-0CT-2012	:::::::::::::::::::::::::::::::::::::
Message			
Message Name			
Process Success			
Total Preview Records			
Total Selected Records			
· · · · · · · · · · · · · · · · · · ·			
Log Text			
Log Text			
Total Preview Records: 632			^

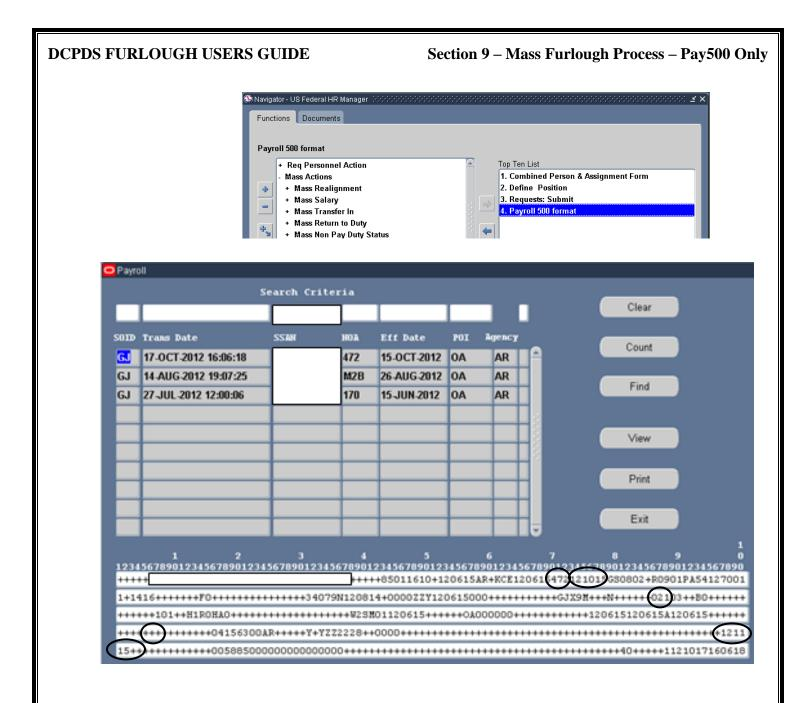
(4) Total Selected Records – Total Selected Records list the total number of records, the total number of successfully processed records and the total number of records that error during the process.

Process Log Errors 2:				999999995 ≚ ⊼ ×		
Program Name	MFI-KAC-TEST-PROCESSLOGS	Log Date	10-OCT-2012			
Message						
Message Name						
Process Suco	cess					
Total Preview	w Records					
Total Selecte	ed Records					
1 T 4						
– Log Text						
Log Text						
Total Record	Total Records Selected: 2. Successfully Processed Records: 2 Errored Records: 0					

g. Pay500 Screenshots

- There are five data elements that are updated in the Pay500 during the Mass Furlough Indicator – Pay500 process. See the screenshot below for the location of these fields
 - (a) NOA position 70-72 all actions NOAs 472, 292, 001 and 002
 - (b) Effective date position 73-78 all actions
 - (c) Duty Status position 187-188 NOAs 472, 292 and 001
 - (d) Corrected Nature of Action Code position 305-307 NOA 002
 - (e) NTE Date/3R Service Agreement End Date position 397-402 all actions

Page 68 As of February 27, 2024



Page 69 As of February 27, 2024


10. Mass Load Non-Continuous Furlough Dates Process

a. Mass Load Non-Continuous Furlough Dates Process General Information

- (1) This process allows users upload a pipe delimited text file containing the dates an employee will be furloughed during a non-continuous furlough. Once the file is uploaded, it automatically creates the Mass Non Pay Duty Status Process using the file name created in this process. These dates will be used to populate Remark M73 when processing a NOA 471 using the Mass Non Pay Duty Status Process.
- (2) Once loaded, the Mass Non Pay Duty Process will be used to execute the furlough process.
- (3) This mass process requires that either the Shutdown Furlough Indicator or the Administrative Furlough Indicator = "F" – Subject to Furlough be selected to determine which records containing an "F" will be brought in to the Mass Non Pay Duty Status Process.

b. Mass Load Non-Continuous Furlough Dates Upload File

- (1) Furlough dates will be separated by either a comma or semi-colon.
- (2) Store the file in either the root directory or the Temp directory. The path name cannot exceed 90 characters. If the path file is too long, an error will be encountered.



(3) Mass Load Furlough Dates File Format

Maximum Field	
Length	Value
20	EDIPI
	Pipe Delimiter
30	Oracle Employee Number
	Pipe Delimiter
11	EFFECTIVE_DATE (Format: DD-MMM-YYYY)
	Pipe Delimiter
3	NOA_CODE (NOA 471)
	Pipe Delimiter
150	Furlough Dates – Insertion 1 – M73 Remark
	Pipe Delimiter

Page 70 As of February 27, 2024

Section 10 – Mass Load Non-Continuous Furlough Dates Process

Maximum Field	
Length	Value
150	Furlough Dates – Insertion 2 – M73 Remark
	Pipe Delimiter
150	Furlough Dates – Insertion 3 – M73 Remark
	Pipe Delimiter
8	Furlough Hours (text) – Remarks M73
	Pipe Delimiter

Sample File: `12345678901234567890|01234567890|1-APR-2013|471|04/01/2013, 04/08/2013, 04/15/2013, 04/22/2013, 04/29/2013|||8|

c. Mass Load Non-Continuous Furlough Dates Page

🔬 Oracle Applications - R12SQT (For Official Use Only - Privacy Act of 1974)					
ile Edit View Folder Iools Window Help					
🛤 🏷 👀 l 🖉 😓 🍪 🕼 l 🗶 🗊 🖄 🖉 🖉 🖉 l 🥔 🎯 🖉 🖉 l 🖉 📰 📰 🚼 l ?					
D Mass Load Non-Continuous Furlough Dates 🛛 😂 😂 😂 😂 🕹 🕹 🖉 🗙					
File Name					
Furlough Dates					
Shutdown Furlough Indicator 🗉 Administrative Furlough Indicator 🔲					
Mass Load Non-Continuous Furlough Dates Name					
Description					
Load Load					

- (1) File Name Using the browse button, locate the file
 - (a) The file length including directories is limited to 90 characters. If the path file is too long, the following error message will be displayed after the file has been selected.

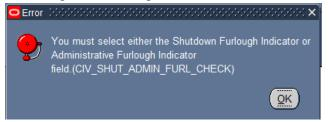
Error	$\qquad \qquad $	\$
?	The selected path and filename combination have exceeded the the maximum length of (90) characters. Please move file to top level directory or ensure path and filename length do not exceed the maximum limit.	
	<u>()</u>	

- (2) Shutdown Furlough Indicator/Administrative Furlough Indicator Checkboxes – User must select only one of the checkboxes and only those records containing an "F" – Subject to Furlough contained in the employee record will be brought into the Mass Non Pay Duty Status Process.
 - (a) **CIV_SHUT_ADMIN_FURL_CHECK Error Message** If the user fails to select either the Shutdown Furlough Indicator or the

Page 71 As of February 27, 2024

Section 10 – Mass Load Non-Continuous Furlough **Dates Process**

Administrative Furlough Indicator Checkbox produce the following error message:



(3) Mass Load Non-Continuous Furlough Dates Name – Enter a unique upload name. Make a note of the name you enter as this will be same name used in the Mass Non Pay Duty Status Process.

(1)

(b)

Business Rule: If the name already exists the following error (a) message will appear:



- (4) Description – The description is a text area that allows the user to describe the purpose of the process and is optional.
- (5) Save – Once you have selected your file and created a Mass Load Non-Continuous Dates Name click the Save Button.





File Name	C:\Temp\MLFD-NV11-A-C.txt		Browse	Status Status	
Mass Load Non-Continuous	s Furlough Dates 000000000000000000000000000000000000	-0-0-0-0-0-0	-0-0-0-0-0-0-0-0-0-		. ऱ त ×े
File Name	C:\Temp\MLFD-NV11-A-C.txt		Browse	Status <mark>Unprocessed</mark>	

Page 72 As of February 27, 2024

- (6) Load Button
 - (a) Once the load process has been completed, you will receive a popup message providing you with the Request ID number and number of records processed.
 - (b) CIV_MASS_NCF_LOAD_SUBMIT Message: The process will create a Mass Non Pay Duty Status Process containing only those records contained in the Mass Load Non-Continuous Furlough Dates File minus any records identified in the process log as errors

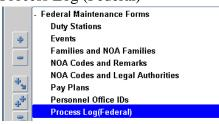


(7) Process Log

(a) If an error occurs during the upload process, the following entry will be made in the Requests Area.

<u>R</u> efresh Data		Find Requests		Sub <u>m</u> it a New Request		
Request ID			Parent			
	Name			Phase	Status	Parameters
3337467	Start Automatic M	lass No		Completed	Error	12, KAC-MASSLOADNV11-A-
3337424	Submit Furlough	Indicati		Completed	Normal	91, PREVIEW
3337405	Submit Furlough	Indicati			Normal Normal	91, PREVIEW 90, CREATE
3337404	Submit Furlough	Indicati				
3337400 Submit Furlough		Indicati Co		Completed Normal	90, PREVIEW	
3337399	Submit Furlough	Indicati		Completed	Normal	89, PREVIEW
]					
]]				
Hold	Request		√iew Detail <u>s</u> …			View Output
Cance	el Request	-	Diagnostics			View Log

(b) Access the Process Log by clicking Federal Maintenance Forms → Process Log (Federal)



(c) Program Name – To access the process log Click F11 and enter all or part of the process name – using % as a wildcard if necessary.

Page 73 As of February 27, 2024

Section 10 – Mass Load Non-Continuous Furlough Dates Process

(d) Load Details – displays the number of records successfully loaded and the number of records that failed

Pracess Lag Errors - 2000/2000/2000/2000/2000/2000/2000/20
Program Name KAC-MLFD-NV11-A-3338954 Log Date 15-MAR-2013
lessage
Message Name
Load Error
og Text
Log Text
Successfully loaded 26 record and 12 record(s) failed during load
Process Log Errors - 2000/2000/2000/2000/2000/2000/2000/20
Process Log Errors 0000000000000000000000000000000000
Program Name KAC-MASSLOADNV11-A-C-3337467 Log Date 14-MAR-2013
Program Name <mark>KAC-MASSLOADNV11-A-C-3337467</mark> Log Date 14-MAR-2013 lessage
Program Name KAC-MASSLOADNV11-A-C-3337467 Log Date 14-MAR-2013
Program Name KAC-MASSLOADNV11-A-C-3337467 Log Date 14-MAR-2013 lessage Message Name
Program Name KAC-MASSLOADNV11-A-C-3337467 Log Date 14-MAR-2013 lessage Message Name Load Details
Program Name KAC-MASSLOADNV11-A-C-3337467 Log Date 14-MAR-2013 lessage Message Name Load Details
Program Name KAC-MASSLOADNV11-A-C-3337467 Log Date 14-MAR-2013 tessage Message Name Load Details Load Error
Program Name KAC-MASSLOADNV11-A-C-3337467 Log Date 14-MAR-2013 Message Message Name Load Details Load Error
Program Name KAC-MASSLOADNV11-A-C-3337467 Log Date 14-MAR-2013 Iessage Message Name Load Details Load Error Load Error Load Error Load Error Load Error Load Error
Program Name KAC-MASSLOADNV11-A-C-3337467 Log Date 14-MAR-2013 Message Message Name Load Details Load Error Gamma Content of the second secon
Program Name KAC-MASSLOADNV11-A-C-3337467 Log Date 14-MAR-2013 Iessage Message Name Load Details Load Error Load Error Load Error Load Error Load Error Load Error
Program Name KAC-MASSLOADNV11-A-C-3337467 Log Date 14-MAR-2013 Iessage Message Name Load Details Load Error Load Error Load Error Load Error Load Error Load Error

(e) Load Error – Displays the records that failed. Click on Load Error Menu Item to determine which records did not load and the reason. Use the Edit Field Toolbar item to view the complete message for each record.



1. The following message will be displayed if the file is not in the correct format.



Page 74 As of February 27, 2024

Section 10 – Mass Load Non-Continuous Furlough Dates Process

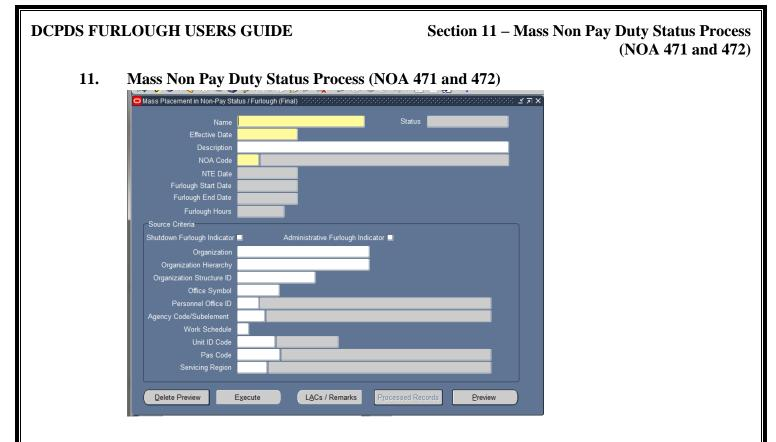
2. The following message will be displayed if the employee's record does not contain an "F" in the Furlough Indicator.



3. The following message will be displayed if the employee's record is not found in the region in DCPDS where the file is uploaded.

1	Editor 000000000000000000000000000000000000	×
	Mass_load_name: KAC-MLFD-NV11-A-CPIPE Error: Employee record for ssan 999-99-9999 at effective date 26-APR-13 does not exist - bypassing record.	A
-	······································	
		J
	QK Cancel Search	

Page 75 As of February 27, 2024



a. Mass Non Pay Duty Status Process (NOA 471 and 472) General Information

- (1) The Mass Non Pay Duty Status Process allows the user to generate mass actions for NOA 471, 472 and 430. This user's guide will deal only with furlough (NOA 471 and 472).
- (2) The Mass Non Pay Duty Status Process can be created using the Mass Load Non-Continuous Furlough Dates Process (See Section XX for more information) or through the use of the Selection Criteria.
- (3) CRT 12-127082-DoD added the Furlough Indicator to the employee record. This mass process was modified to require a value of "F" in the Furlough Indicator in order for the employee records to be available for NOA 471 and 472. SCR 15-131258-DoD changed the Furlough Indicator field to "Shutdown Furlough Indicator" and added an additional furlough indicator to track administrative furloughs called "Administrative Furlough Indicator". Users are required to select either Shutdown Furlough Indicator or Administrative Furlough Indicator. Only those employees that contain an "F" in the field selected will be brought into the process.
- (4) Responsibilities this mass update is available through the following responsibilities:
 - (a) US Federal HR Manager
 - (b) CIVDOD Personnelist
- (5) There are two menu items that can be used to begin the Mass Non-Pay process Preview and Final. This guide is written with the user accessing

Page 76 As of February 27, 2024

Section 11 – Mass Non Pay Duty Status Process (NOA 471 and 472)

the process from the Final Mass Non Pay Duty Status Process. To access the Mass Non Pay Duty Status Process, click on the Mass Non Pay Duty Status and then Final Mass Non Pay Duty Status from the Navigator screen.

Mass Actions : Mass Non Pay Duty Status

- Preview Mass Non Pay Duty Stat
- Final Mass Non Pay Duty Status
- Mass Load Non-Continuous Furlough Dates

(6) Mass Load Non-Continuous Furlough Dates Process

- (a) If the Mass Non Pay Duty Status Process is created through the Mass Load Non-Continuous Furlough Dates Process, the Source Criteria fields will grayed out and only those records contained in the Mass Load Non-Continuous Furlough Dates file that did not fail to the process log will be loaded into Preview.
- (b) Remark M75 cannot be used in the Mass Non Pay Duty Status Process when created through the Mass Load Non-Continuous Furlough Dates Process. The following message will be displayed upon selecting the Execute Button.



(7) Quality Check of Data

- (a) Prior to running the mass process, it is recommended that a quality check of data be performed. The following are errors that are frequently found when running a mass process that will fail the record to the group in-box and will require the record to be fixed before the RPA can be updated. Note: This list is not all inclusive.
- (b) CPDF Edit 640.11.1: If Retirement Plan is K, KR, L, LR, M, MR, N, NR, O, OR, P, or PR, then FERS coverage must be A or E.
- (c) CPDF Edit 472.04.2: If Rating of Record (period) (date appraisal period starts & date appraisal period ends) is not spaces, then it must not be more than 5 years earlier than the Effective Date of Personnel Action.
- (d) CPDF Edit #320.17.2. If the Nature of Action Code is 471 then the Legal Authority Code must be L9K, PNM, UFM, USM, VAJ, VDR, V8V, ZVB, ZVC.
- (e) ORA-2001: CIV_EXP_RETENTION_INCENTIVE

Page 77 As of February 27, 2024

(f) CPDF Edit #665.03.3. If neither SCD-Retirement nor SCD-Leave is blank, then SCD-Retirement must be greater than or equal to SCD-Leave.

b. Mass Non Pay Duty Status Process Region



- (1) Status The Status changes automatically throughout the process
 - (a) Blank A new or unsaved mass process
 - (b) Unprocessed A saved mass process that has not been executed
 - Submitted A mass process that has been executed but has not been completely processed. Note: the Status will change to either Processed or Error once the process has completed.
 - (d) Processed The process will change to Processed if all RPAs within the preview were successfully created
 - (e) Error The process will change to Error if at least one RPA failed to be created within the preview.

(2) Action Buttons

Delete Preview		Execute	LACs / Remarks Processed Records Preview	
(3	a)	Preview	v Button	
		(1)	To view/edit records associated with the Selection Criter	ria.
		(2)	Once the Preview Button is selected, changes can be ma	de
			on the Setup Page will not be reflected in the Preview	
			Screen.	
(b)	Delete	Preview Button – Any changes made to employee record	ls
		or any o	changes made to the Setup screen after the Preview was	
		created	will require a new preview. To reuse the same name,	
		delete t	he preview and recreate it.	
()	c)	LACs/H	Remarks Button	
		(1)	LACs – At least one LAC must be selected	
		(2)	Remarks	
			a. NOA 471 and NOA 472 – Remark M72 is a	
			required remark	
			b. NOA 471 – Either Remark M73 or Remark M75	18
			required	

Page 78 As of February 27, 2024

Section 11 – Mass Non Pay Duty Status Process (NOA 471 and 472)

(d) Execute Button

- Once the Execute Button is selected, the Status changes to Submitted. Once the process is complete the status will then change to either Processed or Error.
- (2) Processed. If RPAs are created for all records selected in the Preview, the Status changes to Processed and the Execute Button becomes grayed out.
- Error. If at least one RPA fails to be created, the Status changes to Error and the Execute Button remains active.
 Access the Process Log to determine the reason the RPA(s) failed to be created. If you are able to correct the record, you may use the same mass process to process those records that initially failed to be created.
- (e) Processed Records
 - Clicking the Processed Records Button will display a listing of any records where an RPA was created once the Execute Button is selected.
- (3) Name required field
 - Input an unique name for the "Preview Mass Non Pay Status".
 Make a note of the name you type in as you will use it later in the Final Mass Non Pay Duty Status Process. The following error message will be displayed if a unique name is not entered in the Name field.



- (b) If the user uploaded records through the Mass Load Non-Continuous Furlough Dates Process, enter the name created in that process.
- (4) Effective Date required field
 - (a) Input the effective date of the furlough
 - (b) If the user uploaded records through the Mass Load Non-Continuous Furlough Dates Process, the effective date will automatically be populated
- (5) Description
 - (a) This field is optional The description is a text area allows the user to describe the purpose of the process.
 - (b) If the user uploaded records through the Mass Load Non-Continuous Furlough Dates Process, the description will automatically be populated

Page 79 As of February 27, 2024

- (6) NOA Code
 - (a) Select one of the available NOA codes

Ν	IOA DOD	>>>>>>>>>>>>>>>>>>>>>>>>>>>>>>>>>>>>>>>
	Find <mark>4%</mark>	
	Code	Description
	430	Placement in Nonpay Status
	471	Furlough
	472	Furlough NTE
l		
	(II - 25	
		Eind QK Cancel

- (b) If the user uploaded records through the Mass Load Non-Continuous Furlough Dates Process, NOA 471 will automatically be populated
- (7) NTE Date required if NOA 472 is selected
- (8) Furlough Start Date
 - (a) Only available if NOA 471 is selected
 - (b) Update is optional in the Mass Process Screen. If this field is not updated on this screen, it must be manually input on the Preview Screen for each employee otherwise the record will fail once the process has been executed.
 - (c) If this field is updated, then the value will automatically be populated in the Preview Screen.
- (9) Furlough End Date
 - (a) Only available if NOA 471 is selected.
 - (b) Update is optional in the Mass Process Screen. If this field is not updated on this screen, it must be manually input on the Preview Screen otherwise the record will fail once the process has been executed.
 - (c) If this field is updated, then the value will automatically be populated in the Preview Screen.
- (10) Furlough Hours
 - (a) Only available if NOA 471 is selected.
 - (b) Update is optional in the Mass Process Screen. If this field is not updated on this screen, it must be manually input on the Preview Screen otherwise the record will fail once the process has been executed.
 - (c) If this field is updated, then the value will automatically be populated in the Preview Screen.
- (11) If Remark M75 is selected during the mass process, the Furlough Start date, Furlough End Date and Furlough Hours will be used to populate the remark.

Page 80 As of February 27, 2024

(12) Important Note: Any changes made to this area after the Preview has been created will not be made to the Preview Screen. A new preview will be required if any changes need to be made. This includes NOA, NTE Date, Furlough Start Date, Furlough End Date, Furlough Hours and any Source Criteria data.

c. Mass Non Pay Duty Status Process Source Criteria Region

(1) If the user created the Mass Non Pay Duty Status Process through the Mass Load Non-Continuous Furlough Dates, the Source Criteria fields will grayed out and only those records contained in the Mass Load Non-Continuous Furlough Dates file that did not fail to the process log will be loaded into Preview.

Name	KAC-131258-TESTNOA471 Status
Effective Date	01-AUG-2016
Description	
NOA Code	471 Furlough
NTE Date	
Furlough Start Date	01-AUG-2016
Furlough End Date	30-SEP-2016
Furlough Hours	40
-Source Criteria	
Shutdown Furlough Indicator	r 🗹 Administrative Furlough Indicator 🗌
Organization	ARCE
Organization Hierarchy	
Organization Structure ID	
Office Symbol	
Personnel Office ID	
Agency Code/Subelement	
Work Schedule	
Unit ID Code	
Pas Code	
Servicing Region	

- (2) Selecting more than one field serves as an "AND" function.
- (3) Required fields one of the Furlough Indicator fields (Shutdown or Administrative) must be selected and at least one of the other fields is required. Only one of the Furlough Indicator fields can be selected.

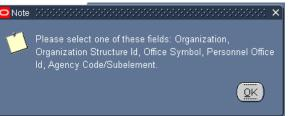
Section 11 – Mass Non Pay Duty Status Process (NOA 471 and 472)

Shutdown Furlough Indicator 📃	Administrative Furlough India	cator 📃	
Organization			
Organization Hierarchy			
Organization Structure ID			
Office Symbol			
Personnel Office ID			
Agency Code/Subelement			
Work Schedule			
Unit ID Code			
Pas Code			
Servicing Region			
	7		
Delete Draview Evenute		Drassand Departe	Draviour
Delete Preview Execute	L <u>A</u> Cs / Remarks	Processed Records	Preview)

- (a) Shutdown Furlough Indicator
- (b) Administrative Furlough Indicator
- (c) Organization only one organization can be selected at a time
- (d) Organization Structure ID
- (e) Office Symbol
- (f) Personnel Office ID
- (g) Agency Code/SubElement
- (h) Error Messages:
 - 1. **CIV_SHUT_ADMIN_NOA_CHECK Error Message** If NOA = 471 or 472 and one of the Furlough Indicator fields is not selected, the following error message will be displayed



2. If one of the other required fields is not selected the following error message will be displayed:



- (4) Optional fields
 - (a) Organizational Hierarchy
 - (b) UIC
 - (c) Work Schedule
 - (d) PAS Code
 - (e) Servicing Region

Page 82 As of February 27, 2024

(5) Important Note: Any changes made to this area after the Preview has been created will not be made to the Preview Screen. A new preview will be required if any changes need to be made. This includes NOA, NTE Date, Furlough Start Date, Furlough End Date, Furlough Hours and any Source Criteria data.

d. Mass Non Pay Duty Status Process LACs/Remarks

Ele Edit View and Tools Window Help	
(= \$ 0 (2 ÷ 10 ± 0 ± 1 ± 10 ± 10 ± 10 ± 10 ± 10 ±	
Legal Author Codes Ind Remarks	
Legal Authority	
Code 1 USM Description 1 Testing	
Code 2 Description 2 Description 2	
on on a second se	
Remarks Code Description Required	
M72 Reason for furlough:	
PA Remarks Insertion Values 3000000000000000000000000000000000000	
Reason for Furlough	
QK Cancel Clear Help	
<u>Open</u>	
Delete Preview LACs / Remarks Processed Records Preview	
Remarks	
Code Description	equired
M72 Reason for furlough:	
M73 To be furloughed on for total of hours.	
PA Remarks Insertion Values 2000000000000000000000000000000000000	×
Furlough Dates - Insertion 1	
Furlough Dates - Insertion 2	
Furlough Dates - Insertion 3	
, anough balloo moother o	
Number of House	
Number of Hours	
Number of Hours	D
	Help
	Help
	Help

ART F - Code	- Re	emarks for SF 50 Description		Required
M72		Reason for furlough: TESTING OF FURLOUGH REMARK M75.		
M75		To be furloughed on discontinuous days between	and	not to exceed a ma:
				┍╘╷

- (1) Click the LACs/Remarks button to enter Legal Authority and Remarks. The Legal Authority Codes and Remarks window is displayed.
- (2) LAC
 - (a) Input the LAC appropriate for the type of action being process.

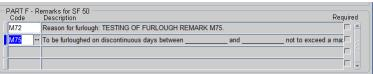
Page 83 As of February 27, 2024

Section 11 – Mass Non Pay Duty Status Process (NOA 471 and 472)

(b) If the user attempts to execute the process without inputting a LAC, the following error message will be displayed:



- (3) Remarks To open the Remarks Insertion values, click and tab on blue (Code Box) in remark area
 - (a) NOA 472
 - 1. Remark M72
 - a. Description of Remark: Reason for Furlough (Reason)
 - b. Required Remark
 - (b) NOA 471
 - 1. Remark M72
 - a. Description of Remark: Reason for Furlough (Reason)
 - b. Required Remark
 - 2. Remark M73
 - a. Description of Remark: To be furloughed (list dates) for a total of (number) hours.
 - b. Choose either M73 or M75 Remark to document non-continuous furlough information –
 - c. M73 can be populated in several ways
 - (1) If furlough dates and hours are populated into the Preview Screen either through the Mass Load Non-Continuous Furlough Dates Process or manually updated into the Preview Screen, then M73 will be populated from the Preview Screen.
 - (2) If the furlough dates and hours are populated in the LACs/Remarks Page, then M73 will be populated from this page.
 - 3. Remark M75



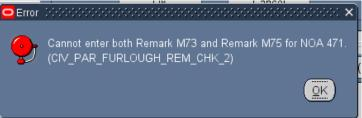
a. Description of Remark: To be furloughed on discontinuous days between (beginning date of furlough period) and (ending date of furlough

Page 84 As of February 27, 2024

Section 11 – Mass Non Pay Duty Status Process (NOA 471 and 472)

period) not to exceed a maximum of (number of hours) during the furlough period. Prior to the beginning of each pay period your supervisor will inform you of the specific date(s) that you will be furloughed during the pay period. (Note: This remark was approved by OPM to be used as a substitution to the M73 Remark.)

- b. Choose either M73 or M75 Remark to document non-continuous furlough information.
- c. When selecting M75, the insertion screen will not appear. The insertion values for M75 will be populated from the Furlough Indicator in the Extra Information → Furlough Indicator EIT in the Preview Screen and will be populated into the RPA and NPA upon update HR.
- (c) CIV_PAR_FURLOUGH_REM_CHK_2 Error Message If the user attempts to process the action using both M73 and M75 the following error message will be displayed.



- (4) Save information by clicking on the floppy icon on the top of menu.
- (5) Automatic Generation of Remarks The following remarks will be automatically generated based on the following conditions in the employee record. For a description of each remark see the GPPA or *Section 1.d.(1)(a)5.*
 - (a) G33 If the employee's current work schedule is "F" Full-time, "P" – Part-time, "S" – Part-time – Job Share, "B" – Baylor Plan, "G" – Full-Time Seasonal, "Q" – Part-Time Seasonal, T – Part-Time Seasonal Job Sharer,.
 - (b) B72 If the employee's current FEGLI Codes does not equal "00", "05", or "B0".
 - B41 If the employee's current Legal Authority Code equals "YEA", "YEF", "YEG", and the employee's current FEHB Enrollment Code does not equal "X", "Y", or "Z".
 - (d) B71 If the employee's current FEHB Enrollment Code does not equal "X", "Y", "Z".

Page 85 As of February 27, 2024

DCPDS FURLOUGH USERS GUIDE Section 11 – Mass Non Pay Duty Status Process (NOA 471 and 472) Mass Non Pay Duty Status Process Preview Button e. Delete Preview Execute LACs / Remarks Preview Initial Build of the Preview (1)(a) Upon clicking the Preview Button for the first time, the status will change from Unprocessed to Submitted Status Submitted Note COOCO Concurrent Process ID 5508259 has been submitted to build the preview.(CIV_MFI_PRV_CON_SUBMIT) (OK) The Preview will not be available until the Status changes from (b) Submitted to Preview Ready. To view the status of the preview, click the F11 Button and reenter (c) the mass process name in the Name area and click Ctrl F11 to view the Status. This may need to be done several times until the Status changes to Preview Ready. Status Preview Ready (d) To view/select/update records, click the Preview Button. Preview Records Decision 1999 Please select what action you would like the system to take with preview records ? Keep Existing Rebuild Cancel 1. Keep Existing Button – Keep Existing Button will retain records and data that was extracted from DCPDS at the time the Preview was executed. 2. Rebuild Button Rebuild Button – Selecting the Rebuild Button will re-query DCPDS based on the values input in the Selection Criteria. Any changes made in DCPDS will be brought into the Preview. Any record selections/updates made in the previous Preview will be removed. **Important Note:** Any changes made to Mass Non Pay Duty **(e)** Status Region and Source Criteria area after the Preview has been created will not be made to the Preview Screen. A new preview will be required if any changes need to be made. This includes NOA, NTE Date, Furlough Start Date, Furlough End

(2) Preview Screenshots – Note: The data elements available for update will depend on the NOA selected in the setup page

Date, Furlough Hours and any Source Criteria data.

Page 86 As of February 27, 2024

Section 11 – Mass Non Pay Duty Status Process (NOA 471 and 472)

Mass Plac		KAC-MLF	D-NV11-A-CPIPE-F		e 26-APR-2013		
				Organization Hierarch			
_		471	Furlough				
3							
Selec			SSN	Furlough Start Date		Furlough Hours	Furlough Dates - Insertion
				26 APR-2013	30-SEP-2013	176	4/26/2013, 5/3/2013, 5/10
				26-APR-2013	30-SEP-2013	176	4/26/2013, 5/3/2013, 5/10
				26-APR-2013	30-SEP-2013	176	4/26/2013, 5/3/2013, 5/10
				26-APR-2013	30-SEP-2013	176	4/26/2013, 5/3/2013, 5/10
, i i				26-APR-2013	30-SEP-2013 30-SEP-2013	176	4/26/2013, 5/3/2013, 5/10
Ĭ				26-APR-2013		176	4/26/2013, 5/3/2013, 5/10
Ĭ				26-APR-2013 26-APR-2013	30-SEP-2013	176	4/26/2013, 5/3/2013, 5/10
				26-APR-2013	30-SEP-2013 30-SEP-2013	176	4/26/2013, 5/3/2013, 5/10 4/26/2013, 5/3/2013, 5/10
				26-APR-2013	30-SEP-2013	176	4/26/2013, 5/3/2013, 5/10
				26-APR-2013	30-SEP-2013	176	4/26/2013, 5/3/2013, 5/10
Î -	2			26 APR 2013	30-SEP-2013	176	4/26/2013, 5/3/2013, 5/10
				(1) 777			1
	Select /	Deselect &	<u>.</u>				
Mass Plac	ement in Non-P	av Status / Fu	rlough (Preview) 1999				
	Name	_	D-NV11-A-CPIPE-F	Effective Dat	26-APR-2013		
	Organization			Organization Hierarch			
		471	Furlough				
6							
Selec				Eurlough Dates - 1	nsertion2 Furlough Dat	tes - Insertion3 Furlow	gh Hours- Insertion NTE Da
			SSN	2 7/19/2013, 7/26/20		176	
				2 7/19/2013, 7/26/20		176	
				2 7/19/2013, 7/26/20		176	
	8			2 7/19/2013, 7/26/20		176	
1 v	1			2 7/19/2013, 7/26/20		176	
	8			2 7/19/2013, 7/26/20		176	
1.				2 7/19/2013, 7/26/20	013, 8/2/2	176	
				2 7/19/2013, 7/26/20	013, 8/2/2	176	
				2 7/19/2013, 7/26/20		176	
	1			2 7/19/2013, 7/26/20		176	
						176	
				2 7/19/2013, 7/26/20			
[=	ement in Non-Pa Name			2 7/19/2013, 7/26/20	113, 8/2/2 26 APR 2013	176	
[=	Select /	vy Status / Fu	lough (Preniew) (2002)	2 7/19/2013, 7/26/20	113, 8/2/2 26 APR 2013		
[=	ement in Non-Pa Name Organization	y Status / Fu	lough (Preview) SSSS D-NV11-A-CPIPE-F	2 7/19/2013, 7/26/20	113, 8/2/2 26 APR 2013		
Mass Place	ement in Non-Pa Name Organization NOA Code	y Status / Fu	lough (Preview) SSSS D-NV11-A-CPIPE-F	2 7/19/2013, 7/26/20	113, 8/2/2 26 APR 2013		Position Number
Mass Place	ement in Non-Pa Name Organization NOA Code	y Status / Fu	lough (Preview) SSSS D-NV11-A-CPIPE-F	2 7/19/2013, 7/26/20 Effective Date Organization Hierarchy	113, 8/2/2	176	Position Number
Mass Place	ement in Non-Pa Name Organization NOA Code	y Status / Fu	lough (Preview) SSSS D-NV11-A-CPIPE-F	2 7/19/2013, 7/26/20 Effective Date Organization Hierarchy	H3, 8/22 26-APR-2013 Employment Type 1	Position Tate MLT HUMAN RESO MLT MATERIALS H	Position Number URCE MT-0201 ANDL MT-97025
Mass Place	ement in Non-Pa Name Organization NOA Code	y Status / Fu	lough (Preview) SSSS D-NV11-A-CPIPE-F	2 7/19/2013, 7/26/20 Effective Date Organization Hierarchy	H3, 8/2 26 APR 2013 Employment Type 1 1	Position Title MLT HUMAN RESO MLT SECRETARY	Position Number URCE: MT 0201 ANDL MT 37025 MT 0318
Mass Place	ement in Non-Pa Name Organization NOA Code	y Status / Fu	lough (Preview) SSSS D-NV11-A-CPIPE-F	2 7/19/2013, 7/26/20 Effective Date Organization Hierarchy	H3, 8/22 26 APR 2013 Employment Type 1 1 1	Position Title MLT HUMAN RESO MLT MATERIALS M MLT SECRETARY MLT-GS 0000 PRDA	Position Number URCE MT 0201 MT 3205 MT 3318 MT 4201 MT 4201
Mass Place	ement in Non-Pa Name Organization NOA Code	y Status / Fu	lough (Preview) SSSS D-NV11-A-CPIPE-F	2 7/19/2013, 7/26/20 Effective Date Organization Hierarchy	H3, 8/22 26 APR 2013 Employment Type 1 1 1 1 1	Position Tele MLT HUMAN RESO MLT MATERIALS H MLT SECRETARY MLT-SECRETARY ASSISTANT HOSPI	Position Number JIRCE MT 2001 MT 37825 MT 3018 MT 2001 MT 2011 TAL A CH.11
Mass Place	ement in Non-Pa Name Organization NOA Code	y Status / Fu	lough (Preview) SSSS D-NV11-A-CPIPE-F	2 7/19/2013, 7/26/20 Effective Date Organization Hierarchy	H3. 8/22 26 APR 2013 Employment Type 1 1 1 1 1 1	Position Tele MLT HUMAN RESOL MLT MATERIALS N MLT SCRETARY MLT SCS 0000 PRDA ASSISTANT HOSPI MLT MATHEMATICI	Position Number JRCE MT 201 ANDL MT 37025 MT 3010 MT 4201 AL 4 CH-11 AN MT-1501A
Mass Place	ement in Non-Pa Name Organization NOA Code	y Status / Fu	lough (Preview) SSSS D-NV11-A-CPIPE-F	2 7/19/2013, 7/26/20 Effective Date Organization Hierarchy	H3, 8/22 Employment Type 1 1 1 1 1 1 1	Position Title MLT HUMAN RESO MLT MATERIALS M MLT SCORETARY MLT GS 0000 PRDA ASSISTATT HOSPI MLT ADMIN CLERK	Position Number URCE MT 4201 MT 37025 MT 37025 MT 3318 MT 4201 MT 43201 MT 4301 MT 4301 MT 4301 MT 4303 MT 4303
Mass Place	ement in Non-Pa Name Organization NOA Code	y Status / Fu	lough (Preview) SSSS D-NV11-A-CPIPE-F	2 7/19/2013, 7/26/20 Effective Date Organization Hierarchy	H3, 8/22 26 APR 2013 Employment Type 1 1 1 1 1 1 1 1 1 1	Position Tele MLT HUMAN RESO MLT HUMAN RESO MLT GS 000 - PROA ASSISTANT HOSPI MLT MATHEMATIC MLT ADMIN CLERK MLT ADMIN CLERK	Position Number JIRCE MT 4201 MT 97025 MT 4318 MT 4201 MT 4201 TAL & Ch-11 MT 4303 MT 1903 MT 4303
Mass Place	ement in Non-Pa Name Organization NOA Code	y Status / Fu	lough (Preview) 33333 D-NV11-A-CPIPE-F	2 7/19/2013, 7/26/20 Effective Date Organization Hierarchy	H3, 8/22 Employment Type 1 1 1 1 1 1 1	Position Title MLT HUMAN RESO MLT MATERIALS M MLT SCORETARY MLT GS 0000 PRDA ASSISTATT HOSPI MLT ADMIN CLERK	Position Number VIT 2011 MT 2010 MT 2011 MT 2011 MT 3018 MT 42011 MT 42011 MT 4013 MT 4003 /F MT SE S01
Mass Place	ement in Non-Pa Name Organization NOA Code	y Status / Fu	lough (Preview) 33333 D-NV11-A-CPIPE-F	2 7/19/2013, 7/26/20 Effective Date Organization Hierarchy	H3. 8/22 26 APR 2013 Employment Type 1 1 1 1 1 1 1 1 1 1	Position Tale MLT HUMAN RESOL MLT MATERIALS N MLT SCORETARY MLT SCORETARY MLT ADMIN CLERK MLT MATHEMATICI MLT ADMIN CLERK MLT ADMIN CLERK MLT SES EXECUTI	Position Number URCE MT 4201 MT 3015 MT 4201 MT 4201 MT 4201 MT 4303 MT 4303 MT 4303 MT 4303 MT 4303 MT 4303 MT 4304 MT 4303 MT 4305 MT 4303 MT 4304 MT 4303 MT 4305 MT 4305 MT 4305 MT 4305 MT 4305 MT 4305
Mass Place	ement in Non-Pa Name Organization NOA Code	y Status / Fu	lough (Preview) 33333 D-NV11-A-CPIPE-F	2 7/19/2013, 7/26/20 Effective Date Organization Hierarchy	H3. 8/22 Employment Type 1 1 1 1 1 1 1 1 1 1 1 1 1	Position Title MLT HUMAN RESO MLT MATERIALS M MLT SECRETARY MLT-SS 3000 PRDA ASSISTATH OSPI MLT ADMIN CLERK MLT ADMIN CLERK MLT ADMIN CLERK MLT SES EXECUTI	Position Number URCE MT 4201 MT 57025 MT 47038 MT 4031 MT 401 MT 401 MT 401 MT 4030 MT 4033 MT 4033 MT 4033 MT 4033 MT 4033 MT 4033 MT 55501 MT 4021 MT 4021
Mass Place	e Select / Select / Name Organization NOA Code	v Status / Fu KAC-MLFI 471	Dough (Preview) 50000 DNV11A CPIPE F Furlough SSN	2 7/19/2013, 7/26/20 Effective Date Organization Hierarchy	H3, 8/22 26 APR 2013 Employment Type 1 1 1 1 1 1 1 1 1 1 1 1 1	Position Tatle MLT HUMAN RESO MLT MATERIALS H MLT-GS 000-PRDA ASSISTANT HOSPI MLT MATHEMATIC MLT ADMIN CLERK MLT ADMIN CLERK MLT ADMIN CLERK MLT SES EXECUTI MLT HUMAN RESO	Position Number URCE MT 4201 MT 57025 MT 47038 MT 4031 MT 401 MT 401 MT 401 MT 4030 MT 4033 MT 4033 MT 4033 MT 4033 MT 4033 MT 4033 MT 55501 MT 4021 MT 4021
Mass Place	e Select / Select / Name Organization NOA Code	y Status / Fu	Dough (Preview) 50000 DNV11A CPIPE F Furlough SSN	2 7/19/2013, 7/26/20 Effective Date Organization Hierarchy	H3, 8/22 26 APR 2013 Employment Type 1 1 1 1 1 1 1 1 1 1 1 1 1	Position Tatle MLT HUMAN RESO MLT MATERIALS H MLT-GS 000-PRDA ASSISTANT HOSPI MLT MATHEMATIC MLT ADMIN CLERK MLT ADMIN CLERK MLT ADMIN CLERK MLT SES EXECUTI MLT HUMAN RESO	Position Number URCE MT 4201 MT 57025 MT 47038 MT 4031 MT 4030 MT 1501A MT 4003 MT 4033 MT 4033 MT 4034 MT 5551 MT 6032 MT 6033 MT 6033 MT 6033 MT 6032 MT 6033 MT 6033 MT 6033 MT 6034 MT 6034 MT 6035 MT 6035
Mass Plac Select	ement in Non Pa Name Organization NOA Code	v Status / For KAC-MLFI 471	Dough (Preview) 50000 DNV11A CPIPE F Furlough SSN	2 7/19/2013, 7/26/20 Effective Date Organization Hierarchy	H3, 8/22 26 APR 2013 Employment Type 1 1 1 1 1 1 1 1 1 1 1 1 1	Position Tatle MLT HUMAN RESO MLT MATERIALS H MLT-GS 000-PRDA ASSISTANT HOSPI MLT MATHEMATIC MLT ADMIN CLERK MLT ADMIN CLERK MLT ADMIN CLERK MLT SES EXECUTI MLT HUMAN RESO	Position Number URCE MT 4201 MT 57025 MT 47038 MT 4031 MT 4030 MT 1501A MT 4003 MT 4033 MT 4033 MT 4034 MT 5551 MT 6032 MT 6033 MT 6033 MT 6033 MT 6032 MT 6033 MT 6033 MT 6033 MT 6034 MT 6034 MT 6035 MT 6035
Mass Plac Select	Relect / Select / Name Organization NOA Code ion Name Select / Evenent In Non-P	w Status / Fu KAC-MLFI 471 Deselect A wyStatus / Fu KAC-MLF	Dough (Preview) 00000 INV11A CPIPE F Furlough SSN	2 7192013, 72620	H3, 8/22 26 APR 2013 Employment Type 1 1 1 1 1 1 1 1 1 1 1 1 1	Position Tatle MLT HUMAN RESO MLT MATERIALS H MLT-GS 000-PRDA ASSISTANT HOSPI MLT MATHEMATIC MLT ADMIN CLERK MLT ADMIN CLERK MLT ADMIN CLERK MLT SES EXECUTI MLT HUMAN RESO	Position Number NRCE MT 4201 MT 37025 MT 37025 MT 3010 MT 37021 MT 4201 MT 4201 MT 4201 MT 4201 MT 4003 MT 4303 MT 4303 MT 4303 // MT 4303 // MT 55511 // MT 4201 // MT 4201 // MT 4201 // MT 4201
Mass Plac Select	e emert in Non Pa Name Organization NOA Code ion <u>Name</u> Select / J Cemert In No. P	vy Status / Fu KAC-MLFI 471 Deselect A sy Status / Fu KAC-MLF	Davita CPIPE F Furlough SSN SSN Davita CPIPE F Furlough SSN Davita CPIPE F	2 7192013, 72620	H3, 8/22 26 APR 2013 Employment Type 1 1 1 1 1 1 1 1 1 1 1 1 1	Position Tatle MLT HUMAN RESO MLT MATERIALS H MLT-GS 000-PRDA ASSISTANT HOSPI MLT MATHEMATIC MLT ADMIN CLERK MLT ADMIN CLERK MLT ADMIN CLERK MLT SES EXECUTI MLT HUMAN RESO	Position Number NRCE MT 4201 MT 37025 MT 37025 MT 3010 MT 37021 MT 4201 MT 4201 MT 4201 MT 4201 MT 4003 MT 4303 MT 4303 MT 4303 // MT 4303 // MT 55511 // MT 4201 // MT 4201 // MT 4201 // MT 4201
Mass Place	Relect / Select / Name Organization NOA Code ion Name Select / Evenent In Non-P	vy Status / Fu KAC-MLFI 471 Deselect A sy Status / Fu KAC-MLF	Inough (Preview) SOCO DNV11A CPIPE F Furlough SSN	2 7192013, 72620	H3, 8/22 26 APR 2013 Employment Type 1 1 1 1 1 1 1 1 1 1 1 1 1	Position Tatle MLT HUMAN RESO MLT MATERIALS H MLT-GS 000-PRDA ASSISTANT HOSPI MLT MATHEMATIC MLT ADMIN CLERK MLT ADMIN CLERK MLT ADMIN CLERK MLT SES EXECUTI MLT HUMAN RESO	Position Number NRCE MT 4201 MT 37025 MT 37025 MT 3010 MT 37021 MT 4201 MT 4201 MT 4201 MT 4201 MT 4003 MT 4303 MT 4303 MT 4303 // MT 4303 // MT 55511 // MT 4201 // MT 4201 // MT 4201 // MT 4201
And a second sec	e entert in Non-Pa Name Organization NOA Code	vy Status / Fu KAC-MLFI 471 Deselect A sy Status / Fu KAC-MLF	Davita CPIPE F Furlough SSN SSN Davita CPIPE F Furlough SSN Davita CPIPE F	2 7192013, 72620	H3, 8/22 26 APR 2013 Employment Type 1 1 1 1 1 1 1 1 1 1 1 1 1	Position Tatle MLT HUMAN RESO MLT MATERIALS H MLT-GS 000-PRDA ASSISTANT HOSPI MLT MATHEMATIC MLT ADMIN CLERK MLT ADMIN CLERK MLT ADMIN CLERK MLT SES EXECUTI MLT HUMAN RESO	Position Number URCE ¥T 4201 ANDL MT 37025 MT 3318 MT 4201 MT 4301 MT 4303 MT 4303 MT 5511 //E MT 5521 //E MT 5521
Mass Place	2 Celect / ement in Non Pa Name Organization NOA Code ion Name Celect / sement in Noo P Name Organization NOA Code	vy Status / Fu KAC-MLFI 471 Deselect A sy Status / Fu KAC-MLF	Davita CPIPE F Furlough SSN SSN Davita CPIPE F Furlough SSN Davita CPIPE F	2 7192013, 72620	H3. 822	Position Tale MLT HUMAN RESO MLT MATERIALS MLT SECRETARY MLT-GS 0000 PRDA ASSISTANT HOSPI MLT ADMIN CLERK MLT ADMIN CLERK MLT ADMIN CLERK MLT ASSESECUTI MLT HUMAN RESO MLT GENERAL ENG	Position Number URCE: 117.0201 MT 0.201 117.0201 MT 0.201 117.0201 MT 0.201 117.0201 MT 0.303 MT 0.303 AE MT 5.5 S01 MT 0.6001 117.55
Mass Plac Select Z Z Z Z Z Z Z Z Z Z Z Z Z Z Z Z Z Z Z	e ement in Non P4 Name Organization NOA Code ion Name Celect // content in Non-P	vy Status / Fu KAC-MLFI 471 Deselect A sy Status / Fu KAC-MLF	Davit A CPIPE F Furlough SSN According to the second According to the second Davit A CPIPE F Furlough	2 7192013,72620 Effective Dat Organization Hierarchy	H3. 8/22	Position Tale MLT HUMAN RESO MLT MATERIALS MLT SECRETARY MLT-GS 0000 PRDA ASSISTANT HOSPI MLT ADMIN CLERK MLT ADMIN CLERK MLT ADMIN CLERK MLT ASSESECUTI MLT HUMAN RESO MLT GENERAL ENG	Position Number URCE MT 4201 MT 37025 MT 37025 MT 301 MT 4201 MT 4201 MT 4201 MT 4003 MT 4003 MT 4004 MT 58501 JIRCE MT 4201 MIREI MT 4003
Mass Place	Renet / Name Organization NOA Code Ion Name Organization NOA Code Ion Name Ion	vy Status / Fu KAC-MLFI 471 Deselect A sy Status / Fu KAC-MLF	Davit A CPIPE F Furlough SSN According to the second According to the second Davit A CPIPE F Furlough	2 7192013,72620 Effective Date Organization Hierarchy Effective Date C Effective Date C Effective Date C Effective Date C C	H3. 8/22	Position Tale MLT HUMAN RESO MLT MATERIALS MLT SECRETARY MLT-GS 0000 PRDA ASSISTANT HOSPI MLT ADMIN CLERK MLT ADMIN CLERK MLT ADMIN CLERK MLT ASSESECUTI MLT HUMAN RESO MLT GENERAL ENG	Position Number URCE ¥T 4201 MT 4201 I MT 47025 MT 4201 MT 4201 I MT 4303 I MT 4303 I MT 5501 I MT 4303 I IRCE MT 4201 IRCE MT 4201
Mass Place	e Celect / Remert in Non P4 Name Organization NOA Code ion Name Celect / Remet in Non P Name Organization NOA Code	vy Status / Fu KAC-MLFI 471 Deselect A sy Status / Fu KAC-MLF	Davit A CPIPE F Furlough SSN According to the second According to the second Davit A CPIPE F Furlough	2 7192013, 72622	H3. 8/22	Position Tale MLT HUMAN RESO MLT MATERIALS MLT SECRETARY MLT-GS 0000 PRDA ASSISTANT HOSPI MLT ADMIN CLERK MLT ADMIN CLERK MLT ADMIN CLERK MLT ASSESECUTI MLT HUMAN RESO MLT GENERAL ENG	Position Number URCE: UT 4201 MT 4201 MT 4013 MT 401 MT 401 MT 401 MT 4003 MT 4003 MT 56501 MT 6001 MT 6001 MT 6001 KE MT 6001 KE WT 6001
Mass Plac Select C C C C C C C C C C C C C C C C C C C	e emert in Non P4 Name Organization NOA Code ion <u>Name</u> Organization NOA Code ion <u>Name</u>	vy Status / Fu KAC-MLFI 471 Deselect A sy Status / Fu KAC-MLF	Davit A CPIPE F Furlough SSN According to the second According to the second Davit A CPIPE F Furlough	2 7192013,72622 Effective Dat Organization Hierarchy Effective Dat Crganization Hierarchy Effective Dat Crganization Hierarchy Effective Dat Crganization Hierarchy Effective Dat Crganization Hierarchy Effective Dat Tatiz	H3. 8/22	Position Tale MLT HUMAN RESO MLT MATERIALS MLT SECRETARY MLT-GS 0000 PRDA ASSISTANT HOSPI MLT ADMIN CLERK MLT ADMIN CLERK MLT ADMIN CLERK MLT ASSESECUTI MLT HUMAN RESO MLT GENERAL ENG	Position Number NRCE N1 4201 MT 4201 I MT 37025 MT 37025 MT 4201 I MT 4303 I MT 55501 I JIRCE MT 4201 INT 55501 I JIRCE MT 4201 SS I SS I WF I SS I MT 6503 I INCE MT 4201 INCE MT 603
Mass Place	Renet / Name Organization NOA Code ION Name Organization NOA Code ION Name Organization NOA Code ION Name ION NOA Code ION Name IIIIIIIIIIIIIIIIIIIIIIIIIIIIIIIIIIII	vy Status / Fu KAC-MLFI 471 Deselect A sy Status / Fu KAC-MLF	Davit A CPIPE F Furlough SSN According to the second According to the second Davit A CPIPE F Furlough	2 7192013,72620 Effective Data Organization Hierarchy Effective Data Effective Data Effec	H3. 8/22	Position Tale MLT HUMAN RESO MLT MATERIALS MLT SECRETARY MLT-GS 0000 PRDA ASSISTANT HOSPI MLT ADMIN CLERK MLT ADMIN CLERK MLT ADMIN CLERK MLT ASSESECUTI MLT HUMAN RESO MLT GENERAL ENG	Position Number NRCE ¥T 4201 MT 4201 MT 47025 MT 4201 MT 4201 MT 4201 MT 4201 MT 4201 MT 4201 MT 51/A MT 3003 MT 3003 MT 4001 MT 52501 //E MT 52501 //E MT 4001
Mass Place	e Celect / Name Organization NOA Code ion Name Select / cendet in Noo P Name Organization NOA Code	vy Status / Fu KAC-MLFI 471 Deselect A sy Status / Fu KAC-MLF	Davit A CPIPE F Furlough SSN According to the second According to the second Davit A CPIPE F Furlough	2 7192013,72622 C 7192013,72622 C Effective Data Criganization Hierarchy Criganization Hierarchy C C Effective Dat Criganization Hierarchy C C Effective Data C C C C C C C C C C C C C C C C C C C	H3. 8/22	Position Tale MLT HUMAN RESO MLT MATERIALS MLT SECRETARY MLT-GS 0000 PRDA ASSISTANT HOSPI MLT ADMIN CLERK MLT ADMIN CLERK MLT ADMIN CLERK MLT ASSESECUTI MLT HUMAN RESO MLT GENERAL ENG	Position Number URCE: UT 4201 MT 4201 - MT 4303 - MT 4303 - MT 4303 - MT 55501 - MT 6001 - MT 6001 - MT 6001 - WEC MT 4201 WEC - WEC <t< td=""></t<>
Mass Plac Select C C C C C C C C C C C C C C C C C C C	ement in Non P4 Name Organization NOA Code ion Name Center Noo-P Organization NOA Code	vy Status / Fu KAC-MLFI 471 Deselect A sy Status / Fu KAC-MLF	Davit A CPIPE F Furlough SSN According to the second According to the second Davit A CPIPE F Furlough	2 7192013,72622 Effective Dat Organization Hierarchy Effective Dat Effective	H3. 8/22	Position Tale MLT HUMAN RESO MLT MATERIALS MLT SECRETARY MLT-GS 0000 PRDA ASSISTANT HOSPI MLT ADMIN CLERK MLT ADMIN CLERK MLT ADMIN CLERK MLT ASSESECUTI MLT HUMAN RESO MLT GENERAL ENG	Position Number NRCE N1 2021 - S MT 307025-S MT MT 307025 MT MT 4201 S MT 4201 S MT 4201 MT MT 4201 MT MT 501A MT MT 55501 MT MT 55501 MT JIRCE MT 4201 MT S MT 55501 S MT 55501 S S MT 6001 S S S S S S S S S S S S S S S S S S S S S S
Mass Plac Select C C C C C C C C C C C C C C C C C C C	Select / Name Organization NoA Code Ion Name Select / Select /	vy Status / Fu KAC-MLFI 471 Deselect A sy Status / Fu KAC-MLF	Davit A CPIPE F Furlough SSN According to the second According to the second Davit A CPIPE F Furlough	2 7192013,72620 Effective Data Organization Hierarchy Effective Data Effective Data Effec	H3. 8/22	Position Tale MLT HUMAN RESO MLT MATERIALS MLT SECRETARY MLT-GS 0000 PRDA ASSISTANT HOSPI MLT ADMIN CLERK MLT ADMIN CLERK MLT ADMIN CLERK MLT ASSESECUTI MLT HUMAN RESO MLT GENERAL ENG	Position Number NRCE ¥T 4201 MT 4201 MT 4201 MT 4201 MT 4201 MT 4201 MT 4201 MT 4201 MT 4201 MT 501 A MT 3003 MT 3003 MT 4001 MT 50 1 MT 600 1 MT 700 1
Mass Place	e Celect / Name Organization NOA Code 1001 Name Select / Cerefield In Noo P Name Organization NOA Code	vy Status / Fu KAC-MLFI 471 Deselect A sy Status / Fu KAC-MLF	Davit A CPIPE F Furlough SSN According to the second According to the second Davit A CPIPE F Furlough	2 7192013,72622	H3. 8/22	Position Tale MLT HUMAN RESO MLT MATERIALS MLT SECRETARY MLT-GS 0000 PRDA ASSISTANT HOSPI MLT ADMIN CLERK MLT ADMIN CLERK MLT ADMIN CLERK MLT ASSESECUTI MLT HUMAN RESO MLT GENERAL ENG	Position Number JIRCE: JIT 4201 MIT 4201 - MIT 4318 - MIT 4318 - MIT 4303 - MIT 4303 - MIT 5631 - MIT 4303 - MIT 6303 - MIT 6401 - MIT
Mass Plac Select C C C C C C C C C C C C C C C C C C C	Celect / emert in Non P4 Name Organization NOA Code ion Name Organization NoA Code ion Name Organization NOA Code ion No	vy Status / Fu KAC-MLFI 471 Deselect A sy Status / Fu KAC-MLF	Davit A CPIPE F Furlough SSN According to the second According to the second Davit A CPIPE F Furlough	2 7192013,72622 Effective Dat Organization Herarchy Effective Dat Effective D	H3. 8/22 H3. 8/22 Employment Type I I I I I I I I I I I I I I I I I I I	Position Tale MLT HUMAN RESO MLT MATERIALS MLT SECRETARY MLT-GS 0000 PRDA ASSISTANT HOSPI MLT ADMIN CLERK MLT ADMIN CLERK MLT ADMIN CLERK MLT ASSESECUTI MLT HUMAN RESO MLT GENERAL ENG	Position Number NRCE: NT 201 - MT 37025- MT 37025- MT 37025- MT 37025- MT 4201 - MT 55S1 - MT 55S1 - JIRCE MT 4201 MT 4201 - MT 55S1 - JIRCE MT 4201 MT 65G - S - V S GS -
Mass Place	Select / emert in Non P4 Name Organization NOA Code ION Name Organization NOA Code ION	vy Status / Fu KAC-MLFI 471 Deselect A sy Status / Fu KAC-MLF	Davit A CPIPE F Furlough SSN According to the second According to the second Davit A CPIPE F Furlough	2 7192013,72622	H3. 8/22	Position Tale MLT HUMAN RESO MLT MATERIALS MLT SECRETARY MLT-GS 0000 PRDA ASSISTANT HOSPI MLT ADMIN CLERK MLT ADMIN CLERK MLT ADMIN CLERK MLT ASSESECUTI MLT HUMAN RESO MLT GENERAL ENG	Position Number JIRCE: JIT 4201 MIT 4201 - MIT 4318 - MIT 4318 - MIT 4303 - MIT 4303 - MIT 5631 - MIT 4303 - MIT 6303 - MIT 6401 - MIT

Section 11 – Mass Non Pay Duty Status Process (NOA 471 and 472)

Mass Placer	nent in Non-Pa	vy Status / Furlough				CONTRACTOR DURING				
		KAC-MLFD-NV1	11.A.CPIPE.F		tive Date 264	NPR-2013				
	NCA Code	471 Fur	rlough	Organization I	nerarchy					
3										
	n Name		SSN	Occ Serie	Grade	Step	Pay Re	te SCD	-	Duty Statio
				0201	11	07	0	15-AP	in the second	062250053
				6907	05	00	J	01-DE		063558059
N N				0318	06	07	0 K	15 AP		512128013 062250053
				0201	11	01	0	15 AP		518100013
				1501	11	10	0	15-AP		062250053
				0303	06	02	0	12-SE		GQ0180000
				0303	06	10	0	15-AP	R.76	GQ010000
				0301	00	00	0	01-00	CT-09	151885083
~				0301	00	00	0	01-00		062250053
	8			0201	11	10	0	15-AP		062250053
1 2		-		0801	12	08	0	15-44	ч./ь	486090029
	Select / I	Deselect All								
Mass Placer	nent in Non-Pa	y Status / Furlough	(Preview) 000000	eorecocordeolo	000000000000	000000000000	00000000000	000000000000000000000000000000000000000	0000000	anna 1
		KAC-MLFD-NV1	1-A-CPIPE-F		NOT COMPANY	PR-2013				
		174 5.00	level	Organization H	ierarchy	_				
8		471 Fur	lough							
				Duty Stat	on Description		POI Co	de POI I	Descriptio	a
						Y / CALIFORN	and the second se			vest (2414)
					and the second second second	E / CALIFORNI		and the second se		vest (2414)
×				and the second se	ARLINGTO	N / VIRGINIA Y / CALIFORN	2414 IIA 2414			vest (2414) vest (2414)
						ON / VIRGINIA				vest (2414) vest (2414)
						Y / CALIFORN				vest (2414)
				AGANA /	GUAM		2414	HRS	C-Southw	vest (2414)
~				AGANA /			2414			vest (2414)
						NOLULU / HA				vest (2414)
				the second se		Y / CALIFORN				vest (2414) vest (2414)
				MONTER						
				A CONTRACTOR OF A CONTRACTOR	ONIO / BEXAF		2414			vest (2414)
8	ment in Non-Pa Name	Deselect All Systems / Fundough KAC-MLFD-NV1		G SAN ANT	ONIO / BEXAF				C-Southw	
8	ment in Non-Pr Name Organization	ay Status / Furlough KAC-MLFD-NV1	11-A-CPIPE-F	SAN ANT	ONIO / BEXAF	R/TEXAS			C-Southw	D
8	ment in Non-Pa Name	ay Status / Furlough KAC-MLFD-NV1		G SAN ANT	ONIO / BEXAF	R/TEXAS			C-Southw	D
Mass Place	ment In Non-Pa Name Organization NOA Code	ay Status / Furlough KAC-MLFD-NV1	11-A-CPIPE-F	Effer Organization I	onio / BEXAP tive Date 26 / tierarchy	APR-2013		HRS	C-Southw	gency Descr
Mass Place	ment in Non-Pa Name Organization NDA Code	ay Status / Furlough KAC-MLFD-NV1	11-A-CPIPE-F	C SAN ANT	onio / BEXAP	L/ TEXAS	2414	Agency Code	C-Southw	gency Descr nmediate O
Mass Place	ment in Non-Pa Name Organization NDA Code	ay Status / Furlough KAC-MLFD-NV1	11-A-CPIPE-F	Effec Organization 1 Organization 1 NAVAL PC	In ST GRADUAT	APR-2013 OF E SCHOOL E SCHOOL	2414	Agency Code NV11 NV11	C-Southw A In In	gency Descr nmediate O nmediate O
Mass Place	ment in Non-Pa Name Organization NDA Code	ay Status / Furlough KAC-MLFD-NV1	11-A-CPIPE-F	Effec Organization I NAVAL PC NAVAL PC NAVAL PC	onio / BEXAP	APR-2013	2414	Agency Code	C-Southw A A In In In	gency Descr nmediate O nmediate O nmediate O
Mass Place	ment in Non-Pa Name Organization NDA Code	ay Status / Furlough KAC-MLFD-NV1	11-A-CPIPE-F	Effer Organization I Organization NAVAL PC NAVAL PC NAVAL PC	onio / BEXAF the Date 26-4 terachy IST GRADUAT IST GRADUAT IST GRADUAT IST GRADUAT	APR-2013	2414	Agency Code NV11 NV11 NV11	C-Southw	gency Descri nmediate O nmediate O nmediate O nmediate O
Mass Place	ment in Non-Pa Name Organization NDA Code	ay Status / Furlough KAC-MLFD-NV1	11-A-CPIPE-F	Effec Organization I NAVAL PC NAVAL PC NAVAL PC NAVAL PC OFFEC OFFEC	In ST GRADUAT ST GRADUAT ST GRADUAT ST GRADUAT ST GRADUAT ST GRADUAT ST GRADUAT	L/ TEXAS	2414	HRS Agency Code NV11 NV11 NV11 NV11 NV11 NV11	C-Southw A A In In In In In In In In	gency Descr amediate O nmediate O nmediate O nmediate O nmediate O nmediate O
Mass Place	ment in Non-Pa Name Organization NDA Code	ay Status / Furlough KAC-MLFD-NV1	11-A-CPIPE-F	Crganization I Organization I NAVAL PC NAVAL PC NAVAL PC OFFICE 0 NAVAL PC OFFICE 0 NAVAL PC	INIO / BEXAR Inio / BEXAR Inio / Bexar Inio / Become Inio	APR 2013 APR 2013 E SCHOOL E SCHOOL E SCHOOL E SCHOOL E SCHOOL E SCHOOL E SCHOOL E SCHOOL E SCHOOL	2414	Agency Code NV11 NV11 NV11 NV11 NV11 NV11 NV11 NV1	C-Southweek	gency Descr nmediate O nmediate O nmediate O nmediate O nmediate O nmediate O nmediate O
Mass Place	ment in Non-Pa Name Organization NDA Code	ay Status / Furlough KAC-MLFD-NV1	11-A-CPIPE-F	Corganization Organization NavvaL PC NavvaL PC NavvaL PC NavvaL PC NavvaL PC NavvaL PC NavvaL PC NavvaL PC NavvaL PC NavvaL PC	In ST GRADUAT ST GRADUAT ST GRADUAT ST GRADUAT ST GRADUAT ST GRADUAT ST GRADUAT	APR2013	2414	Agency Code NV11 NV11 NV11 NV11 NV11 NV11 NV11 NV1	C-Southweek	gency Descr nmediate O nmediate O nmediate O nmediate O nmediate O nmediate O nmediate O nmediate O nmediate O
Mass Place	ment in Non-Pa Name Organization NDA Code	ay Status / Furlough KAC-MLFD-NV1	11-A-CPIPE-F	Cirganization I Corganization I NAVAL PC NAVAL PC NAVAL PC NAVAL PC NAVAL PC NAVAL PC NAVAL PC NAVAL PC	n Stoe Date 26.4 Genachy IST GRADUAT IST GRADUAT IST GRADUAT IST GRADUAT IST GRADUAT IST GRADUAT IST GRADUAT	I/ TEXAS APR 2013 E SCHOOL	2414	Agency Code NV11 NV11 NV11 NV11 NV11 NV11 NV11 NV1	C-Southweek	gency Descr mmediate O mmediate O mmediate O mmediate O mmediate O mmediate O mmediate O mmediate O mmediate O mmediate O
Mass Place	ment in Non-Pa Name Organization NDA Code	ay Status / Furlough KAC-MLFD-NV1	11-A-CPIPE-F	Corganization Organization NAVAL PC NAVAL PC	In Control of the con	I/ TEXAS APR.2013 E SCHOOL	2414	Agency Code NV11 NV11 NV11 NV11 NV11 NV11 NV11 NV1	C-Southweek	gency Descr nomediate O nomediate O
Mass Place	ment in Non-Pa Name Organization NDA Code	ay Status / Furlough KAC-MLFD-NV1	11-A-CPIPE-F	Corganization Organization NAVAL PC NAVAL PC	In the Date 26 J Herachy In the Standard Standar	I/ TEXAS APR.2013 E SCHOOL	2414	HRS Agency Code NV11 NV11 NV11 NV11 NV11 NV11 NV11 NV1	C-Southweek	gency Descr nmediate O nmediate O
Mass Place	ment in Non-P- Name Organization NOA Code	ay Status / Furlough KAC-MLFD-NV1	11-A-CPIPE-F	Corganization Organization NAVAL PC NAVAL PC	In Control of the con	I/ TEXAS APR.2013 E SCHOOL	2414	Agency Code NV11 NV11 NV11 NV11 NV11 NV11 NV11 NV1	C-Southweek	gency Descr nmediate O nmediate O
A las Place	mend in Non-Pa Name Organization NOA Code on Name	ay clabols / Fundoogn KAC MLED HVY 471 Fun Deselect <u>6</u> 8	11-A-CPIPE-F	Cirganization I Cirganization I NAVAL PC NAVAL P	In Control of the con	I/ TEXAS APR.2013 E SCHOOL	2414	Agency Code NV11 NV11 NV11 NV11 NV11 NV11 NV11 NV1	A In In In In In In In In In In In In In	gency Descr nmediate O nmediate O
A las Place	ment in Non-Po Name Organization NOA Code on Name Select / ment in Non-Po	ay clabols / Fundoogn KAC MLED HVY 471 Fun Deselect <u>6</u> 8	11 A CPPE F rlough SSN x (Prenew)	Crganization I Organization I NAVAL PC NAVAL PC	In Control of the con	APR 2013 APR 2013	2414	Agency Code NV11 NV11 NV11 NV11 NV11 NV11 NV11 NV1	A In In In In In In In In In In In In In	gency Descr nmediate O nmediate O
A las Place	ment in Non-Po Name Organization NOA Code an Name Select / ment in Non-Po Name Organization	ay Calaors / Fundoopt KAC MLED HV 471 Fun Deselect All M Status / Fundoopt KAC MLED HV	11 A CPIPE F Rough SSN 1 (Preven) 11 A CPIPE F	Crganization I Organization I NAVAL PC NAVAL PC	the Date 26.0	APR 2013 APR 2013	2414	Agency Code NV11 NV11 NV11 NV11 NV11 NV11 NV11 NV1	A In In In In In In In In In In In In In	gency Descr nmediate O nmediate O
Mass Place	ment in Non-P- Name Organization NOA Code on Name Select / ment in Non-P- Name	ay Calaors / Fundoopt KAC MLED HV 471 Fun Deselect All M Status / Fundoopt KAC MLED HV	11 A CPPE F rlough SSN x (Prenew)	Corganization Organization NAVAL PC NAVAL PC	the Date 26.0	APR 2013 APR 2013	2414	Agency Code NV11 NV11 NV11 NV11 NV11 NV11 NV11 NV1	A In In In In In In In In In In In In In	gency Descr nmediate O nmediate O
Mass Piece Selection Control of the selection Control of the selection	ment in Non-Po Name Organization NOA Code on Name Select / ment in Non-Po Name Organization NOA Code	ay Calaors / Fundoopt KAC MLED HV 471 Fun Deselect All M Status / Fundoopt KAC MLED HV	11 A CPIPE F Rough SSN 1 (Preven) 11 A CPIPE F	Crganization I Organization I NAVAL PC NAVAL PC	In the Date 26- in the	APR 2013 APR 2013 E SCHOOL A SCHOOL E SCHOOL E SCHOOL A SCHOOL E SCHOOL A	2111 fice Symbol	HRS Agency Code NV11 NV11 NV11 NV11 NV11 NV11 NV11 NV11 NV11	A in	gency Descri mmediate Of mmediate Of mmediate Of mmediate Of mmediate Of mmedi
Mass Place	ment in Non-P- Name Organization NOA Code on Name Select / Mans in Noo-P- Name NOA Code	ay Calaors / Fundoopt KAC MLED HV 471 Fun Deselect All M Status / Fundoopt KAC MLED HV	11 A CPIPE F Rough SSN 1 (Preven) 11 A CPIPE F	Effec Organization I NAVAL PC NAVAL PC	n ST GRADUAT IST GRADUAT	APR-2013 APR-2013 APR-2013 E SCHOOL	2414	HRS Agency Code NV11 NV11 NV11 NV11 NV11 NV11 NV11 NV11 NV11	A A IIIIIIIIIIIIIIIIIIIIIIIIIIIIIIIIII	gency Descri nmediate Of nmediate Of nmedi
Mass Piece Selection Mass Piece Annotation A	ment in Non-Po Name Organization NOA Code on Name Select / ment in Non-Po Name Organization	ay Calaors / Fundoopt KAC MLED HV 471 Fun Deselect All M Status / Fundoopt KAC MLED HV	11 A CPIPE F Rough SSN 1 (Preven) 11 A CPIPE F	Cirganization I Cirganization I NAVAL PC NAVAL P	the Date 26- denachy 26- st GRADUAT IST G	APR-2013 APR-2013 APR-2013 Contemporation School Schol School School School School School Scho	EDDAC1	Agency Code NV11 NV11 NV11 NV11 NV11 NV11 NV11 NV1	A in the second	gency Descri mmediate Of mmediate Of mmediate Of mmediate Of mmediate Of mmedi
A Construction of the second s	ment in Non-Po Name Organization NOA Code on Name Select / ment in Non-Po Name Organization	ay Calaors / Fundoopt KAC MLED HV 471 Fun Deselect All M Status / Fundoopt KAC MLED HV	11 A CPIPE F Rough SSN 1 (Preven) 11 A CPIPE F	Effec Organization I NAVAL PC NAVAL PC	n ST GRADUAT IST GRADUAT	APR-2013 APR-2013 APR	EDDAC1	Agency Code NV11 NV11 NV11 NV11 NV11 NV11 NV11 NV1	A In	gency Descri mmediate Of mmediate Of mmediate Of mmediate Of mmediate Of mmedi
Mass Piece Selection Control of the selection Control of the selection	ment in Non-Po Name Organization NOA Code on Name Select / ment in Non-Po Name Organization	ay Calaors / Fundoopt KAC MLED HV 471 Fun Deselect All M Status / Fundoopt KAC MLED HV	11 A CPIPE F Rough SSN 1 (Preven) 11 A CPIPE F	Cirganization I Cirganization I NAVAL PC NAVAL P	onito / BEXAF derarchy in the second	APR-2013	EDDAC1	Agency Code NV11 NV11 NV11 NV11 NV11 NV11 NV11 NV1	A A I I I I I I I I I I I I I I I I I I	gency Descri mmediate Of mmediate Of mmediate Of mmediate Of mmediate Of mmedi
Mass Piece Selection Mass Piece Control of the Control of the Cont	ment in Non-Po Name Organization NOA Code on Name Select / ment in Non-Po Name Organization	ay Calaors / Fundoopt KAC MLED HV 471 Fun Deselect All M Status / Fundoopt KAC MLED HV	11 A CPIPE F Rough SSN 1 (Preven) 11 A CPIPE F	Effec Organization I NAVAL PC NAVAL PC	n ST GRADUAT ST	APR 2013	EDDAC1	Agency Code NY11 NY11 NY11 NY11 NY11 NY11 NY11 NY1	A. In	gency Descri mmediate Of mmediate Of mmediate Of mmediate Of mmediate Of mmedi
Mass Piece Selection Constraints Constrain	ment in Non-Po Name Organization NOA Code on Name Select / ment in Non-Po Name Organization	ay Calaors / Fundoopt KAC MLED HV 471 Fun Deselect All M Status / Fundoopt KAC MLED HV	11 A CPIPE F Rough SSN 1 (Preven) 11 A CPIPE F	Effec Organization I NAVAL PC NAVAL PC	n ST GRADUAT ST GRADUAT	APR-2013 APR-2013 APR-2013 APR-2013 E SCHOOL	EDDAC1	Agency Code NV11 NV11 NV11 NV11 NV11 NV11 NV11 NV1	A A Internet of the second sec	gency Descri mmediate Of mmediate Of mmediate Of mmediate Of mmediate Of mmedi
Mass Piece Selection Mass Piece Control of the Control of the Cont	ment in Non-Po Name Organization NOA Code on Name Select / ment in Non-Po Name Organization	ay Calaors / Fundoopt KAC MLED HV 471 Fun Deselect All M Status / Fundoopt KAC MLED HV	11 A CPIPE F Rough SSN 1 (Preven) 11 A CPIPE F	Cirganization I Cirganization I NAVAL PC NAVAL P	In the second se	APR-2013 APR-2014 APR-2014 APR-2014 APR-2014 APR-2014 APR-20	EDDAC1	Agency Code NV11 NV11 NV11 NV11 NV11 NV11 NV11 NV1	A A International Internationa	gency Descri mmediate Of mmediate Of mmediate Of mmediate Of mmediate Of mmedi
Mass Piece	ment in Non-Po Name Organization NOA Code on Name Select / ment in Non-Po Name Organization	ay Calaors / Fundoopt KAC MLED HV 471 Fun Deselect All M Status / Fundoopt KAC MLED HV	11 A CPIPE F Rough SSN 1 (Preven) 11 A CPIPE F	Creanization I Creanization I NAVAL PC NAVAL PC	n ist GRADUAT IST GRADUAT IS	APR 2013 APR 2013 APR 2013 E SCHOOL C SCHO	EDDAC1	Agency Code NV11 NV11 NV11 NV11 NV11 NV11 NV11 NV1	A. in	gency Descri mmediate Of mmediate Of mmediate Of mmediate Of mmediate Of mmedi
Mass Piece Selection Control of the selection Control of the selection	ment in Non-Po Name Organization NOA Code on Name Select / ment in Non-Po Name Organization	ay Calaors / Fundoopt KAC MLED HV 471 Fun Deselect All M Status / Fundoopt KAC MLED HV	11 A CPIPE F Rough SSN 1 (Preven) 11 A CPIPE F	Cirganization I Cirganization I NAVAL PC NAVAL P	In the second se		EDDAC1	Agency Code NV11 NV11 NV11 NV11 NV11 NV11 NV11 NV1	A In The International Interna	gency Descri mmediate Of mmediate Of mmediate Of mmediate Of mmediate Of mmedi
Mass Place	ment in Non-Po Name Organization NOA Code on Name Select / ment in Non-Po Name Organization	ay Calaors / Fundoopt KAC MLED HV 471 Fun Deselect All M Status / Fundoopt KAC MLED HV	11 A CPIPE F dough SSN 1 (Preven) 11 A CPIPE F	Creanization I Creanization I NAVAL PC NAVAL PC	n ST GRADUAT ST	APR 2013 E SCHOOL E SCHO	EDDACI	Agency Code NY11 NY11 NY11 NY11 NY11 NY11 NY11 NY1	A In The International Interna	gency Descri mmediate Of mmediate Of mmediate Of mmediate Of mmediate Of mmedi
Mass Piece Selection Control of the selection Control of the selection	ment in Non-Po Name Organization NOA Code on Name Select / ment in Non-Po Name Organization	ay Calaors / Fundoopt KAC MLED HV 471 Fun Deselect All M Status / Fundoopt KAC MLED HV	11 A CPIPE F dough SSN 1 (Preven) 11 A CPIPE F	Creanization I Creanization I NAVAL PC NAVAL PC	n ST GRADUAT ST		EDDACI	Agency Code NY11 NY11 NY11 NY11 NY11 NY11 NY11 NY1	A In The International Interna	gency Descri mmediate Of mmediate Of mmediate Of mmediate Of mmediate Of mmedi

- (3) Select/deselect records
 - (a) default is set to select all records
 - (b) to deselect records click the select/deselect button twice, then click in the selection box to select records you want.

Page 88 As of February 27, 2024

Section 11 – Mass Non Pay Duty Status Process (NOA 471 and 472)

iss Placement in Non-Pa	y Status /	Furlough (Preview) 200000	65666666666666666666	xooxidaaaaaxaaa	00000000000000000	ana sana ana ana ana ana ana ana ana ana
	KAC-MI	FD-NV11-A-CPIPE-F	Effective Date	26-APR-2013		
			Organization Hierarchy			
	471	Furlough				
Selection Name			Furlough Start Date	Furlough End Date	Furlough Hours	Furlough Dates - Insertion
2			26-APR-2013	30-SEP-2013	176	4/26/2013, 5/3/2013, 5/10
2			26-APR-2013	30-SEP-2013	176	4/26/2013, 5/3/2013, 5/10
2			26-APR-2013	30-SEP-2013	176	4/26/2013, 5/3/2013, 5/10
~			26 APR-2013	30-SEP-2013	176	4/26/2013, 5/3/2013, 5/10
2			26-APR-2013	30-SEP-2013	176	4/26/2013, 5/3/2013, 5/10
2			26-APR-2013	30-SEP-2013	176	4/26/2013, 5/3/2013, 5/10
			26 APR-2013	30-SEP-2013	176	4/26/2013, 5/3/2013, 5/10
2			26-APR-2013	30-SEP-2013	176	4/26/2013, 5/3/2013, 5/10
2			26-APR-2013	30-SEP-2013	176	4/26/2013, 5/3/2013, 5/10
X			26-APR-2013	30-SEP-2013	176	4/26/2013, 5/3/2013, 5/10
X			26-APR-2013	30-SEP-2013	176	4/26/2013, 5/3/2013, 5/10
2			26 APR 2013	30-SEP-2013	176	4/26/2013, 5/3/2013, 5/10

- (4) Updateable Data Elements
 - (a) Furlough Start Date
 - 1. Required input if NOA = 471
 - 2. Documents the start date of a non-continuous furlough period
 - 3. Autopopulated from the Main Screen if input, however, can be changed if necessary
 - 4. If Remark M75 is selected, the information contained in this data element will be automatically populated into the Remark once the action is processed.
 - (b) Furlough End Date
 - 1. Required input if NOA = 471
 - 2. Documents the end date of a non-continuous furlough period
 - 3. Autopopulated from the Main Screen if input, however, can be changed if necessary
 - 4. If Remark M75 is selected, the information contained in this data element will be automatically populated into the Remark once the action is processed.
 - (c) Furlough Hours
 - 1. Required input if NOA = 471
 - 2. Documents the number of total furlough hours
 - 3. Autopopulated from the Main Screen if input, however, can be changed if necessary
 - 4. If Remark M75 is selected, the information contained in this data element will be automatically populated into the Remark once the action is processed.

Page 89 As of February 27, 2024

Section 11 – Mass Non Pay Duty Status Process (NOA 471 and 472)

- (d) Furlough Dates Insertion 1 M73 Remark
 - Automatically updated if the user created the Mass Non Pay Duty Status Process using the Mass Load Non-Continuous Furlough Dates Process
 - The values contained in the column will be used to populate the 1st of 3 insertion values associated with M73 Remark dealing with furlough dates
 - 3. Length is limited to 150 characters
- (e) Furlough Dates Insertion 2 M73 Remark
 - Automatically updated if the user created the Mass Non Pay Duty Status Process using the Mass Load Non-Continuous Furlough Dates Process
 - The values contained in the column will be used to populate the 1st of 3 insertion values associated with M73 Remark dealing with furlough dates
 - 3. Length is limited to 150 characters
- (f) Furlough Dates Insertion 3 M73 Remark
 - Automatically updated if the user created the Mass Non Pay Duty Status Process using the Mass Load Non-Continuous Furlough Dates Process
 - The values contained in the column will be used to populate the 1st of 3 insertion values associated with M73 Remark dealing with furlough dates
 - 3. Length is limited to 150 characters
- (g) Furlough Hours M73 Remark
 - Automatically updated if the user created the Mass Non Pay Duty Status Process using the Mass Load Non-Continuous Furlough Dates Process
 - 2. The value in this column will be used to populate the total furlough hours associated with M73 Remark
 - 3. Length is limited to 8 characters
- (h) NTE Date

NTE Date

- 1. The NTE Date column is only available for NOA 472 Furlough NTE.
- 2. The data element is auto-populated from the Main Screen, however, can be updated individually
- (i) Employment Type

Page 90 As of February 27, 2024

Section 11 – Mass Non Pay Duty Status Process (NOA 471 and 472)

Employment Type

 "Employment Type" – There are three values associated with Furlough. Users will need to change the Employment Type to meet the length of furlough.

- a. F Emp on LWOP/Furl/Susp in Non-Pay Stat for 31/More Cons Days
- b. S Emp on LWOP/Susp/Non Pay/Furl for 1-14 Days
- c. T Emp on LWOP/Susp/Non Pay/Furl for 15-30 Days

nd <mark>%</mark>		
_ookup_Code	Meaning	
	Full Time Employee In Pay Status	
2	Part Time Employee In Pay Status	
}	Paid Consult/Expert Who Did Not Work During Mo	onth Rptd
1	Intermittent Employee-Did Not Work During Month	n Rptd
5	On-Call Employee Who Did Not Work During Rep	orted Mo
,	Consultant W0 Compen (WOC) Who Didnt Work	During M
2	Paid Consultant/Expert Who Worked During Mont	h Reporte
)	Intermittent Employee Who Worked During Month	Reporte
	On-Call Employee Who Worked During Reported	Month
-	Emp On LWOP/Furl/Susp in Non-Pay Stat for 31/M	/lore Con
Э	Consultant Without Compen (WOC) Who Worked	During N
4	LWP Pending Disability/Opt Rtmt (On Extended S	ick Leave
I	Emp Carried on Ann/Sick Lv After Last Day of Duty	/ in RIF N
3	Emp on LWOP/Susp/Non Pay/Furl for 1-14 Days	
Г	Emp on LWOP/Susp/Non Pay/Furl for 15-30 Days	;
J	Employee in Absent - Uniformed Service Status	
N	Emp Dtl to State/Local Gov or Inst of Higher Ed - F	Rmbrs Ag

(5) Once all records have been updated/selected/deselected, click the yellow floppy disk icon and then the gray X in the upper right corner to return to the Mass Placement in Non-Pay Status/Furlough (Preview) Window.

$\leq \boxtimes \times$

(6) If changes are made to the employee records within DCPDS after the preview is built, you will need to delete the preview using the DELETE PREVEIW Button and re-execute the preview (PREVIEW Button) in order for records to be updated.

Page 91 As of February 27, 2024

f.

Section 11 – Mass Non Pay Duty Status Process (NOA 471 and 472)

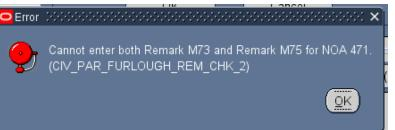


Mass Non Pay Duty Status Process Execute Button

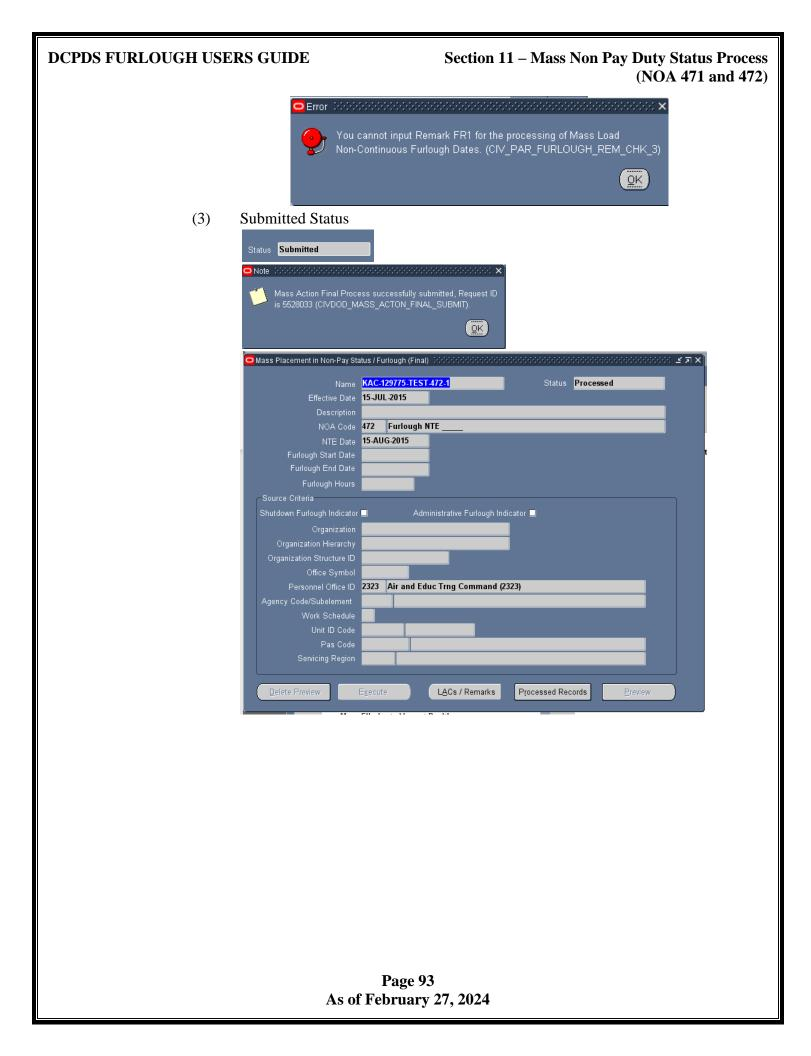
(1) Once you have reviewed all changes, you are now ready to process the mass furlough. Click on the on gray X in the upper right corner to return to the Mass Placement in Non-Pay Status/Furlough (Final) window.

(2) Error Messages

(a) **CIV_PAR_FURLOUGH_REM_CHK_1 Error Message** – The following error message will be displayed if either Remark M73 or Remark M75 are not selected.



(b) CIV_PAR_FURLOUGH_REM_CHK_3 Error Message – The following error message will be displayed if Remark M75 is selected and the user used the Mass Load Non-Continuous Furlough Dates Process to create the Mass Non Pay Duty Status Process.

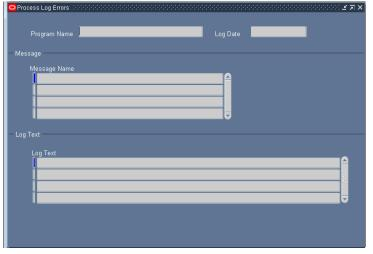


Section 11 – Mass Non Pay Duty Status Process (NOA 471 and 472)

Mass Name	kacmassnonpayst	atus1			
Mass Process Type	Mass Non Pay Dt	Stat			
Mass Non Pay Dt Stat					
Employee Name	SSAN	Effective Date	NTE Date	Employment Type	Position Title
		15-0CT-12	15-NOV-2012	F	MAINTENANCE WORKER
		15-0CT-12	15-NOV-2012	F	STUDENT TRAINEE (REGULATOR
1		15-0CT-12	15-NOV-2012	F	STUDENT TRAINEE (REGULATO
					1
					1
	_	1		1	
	_				
	_				
		- •	1		

g. Mass Non Pay Duty Status Process Log

- (1) Once the process has been executed, a process log number is assigned to the process. The user can query the process log to determine which records an RPA was created and which records failed to create an RPA (if any). Note: Once the process has been executed, futures must be run in order for the RPAs to consummate.
- In the US Federal HR Manager responsibility, select Federal Maintenance Forms → Process Log(Federal)
- (3) To query, click F11 and type in a portion of the process name or the process log number and click Cntrl F11.



(4) To view the entries in the Process Log:

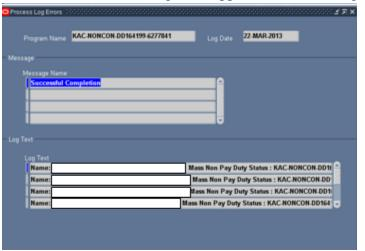
Page 94 As of February 27, 2024

Section 11 – Mass Non Pay Duty Status Process (NOA 471 and 472)

5

?

(a) To view the records, click on the Message Name, the records associated with the message will appear in the Text Log



(b) To view the individual message, click on the individual record in the Log Text and then the Edit Field Icon

- (c) To export the process log:
 - 1. Click on the first record in the Log Text
 - 2. Click File/Export

<mark>Eile</mark> Edit Yiew Polder Too New	File Download
Open Save Saye and Proceed	Do you want to open or save this file? Name: fnd_gfm_606899.tsv
Next Step Export Place on Navigator Log on as a Different User	Type: tsv_auto_file From: warlock.dcpds.cpms.osd.mil
Switch Responsibility Print	While files from the Internet can be useful, some files can potentially
<u>C</u> lose Form Exit Oracle Applications	ham your computer. If you do not trust the source, do not open or save this file. What's the risk?

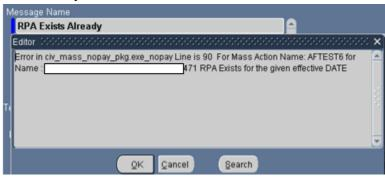
- 3. Click either Open or Save.
- (4) Following are the different entries that may appear on the process log.
 - (1) Successful Completion An entry is created for each RPA that successfully was created.

Page 95 As of February 27, 2024

Section 11 – Mass Non Pay Duty Status Process (NOA 471 and 472)



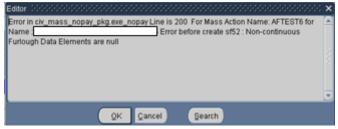
(2) RPA Exists Already – An entry is created for each record where an RPA already exists for the same effective date with the same NOA



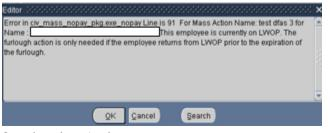
(3) Unable to Create RPA – An entry is created for each record where the following conditions are met:

Message Name

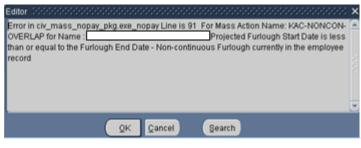
a. Non-continuous Furlough Data Elements are null



b. This employee is currently on LWOP. The furlough action is only needed if the employee returns from LWOP prior to the expiration of the furlough.



c. Overlapping Actions



Page 96 As of February 27, 2024

DCPDS FURLOUGH USERS GUIDE Section 11 – Mass Non Pay Duty Status Process (NOA 471 and 472) **CURRENT RECORD PROJECTED RPA ACTION** Further Assignment Information Mass Placement in Non-Pay Status / Furlough (Final) 💈 Furlough Indicator F - Furlough Eligible Name KAC-NONCON-BUSRUL-AF1L-2058-1 Effective Date 19-MAR-2013 NOA Code 471 Furlough Furlough Start Date - Non-continuous Furlough 15-MAR.2013 NTE Date Furlough End Date - Non-continuous Surlough 30-MAR-2013 Furlough Hours - Non-continuous Furlough Furlough Start Sate 19-MAR-2013

h. Mass Non Pay Duty Status Process Consummation of RPAs

Cancel

QK

(1) Futures must be executed for the NPAs to be consummated and HR updated. Futures will normally process overnight. See your system's administrative, if the NPAs are needed prior to normal overnight processing.

Furlough End Date 06-APR-2013

Furlough Hours 42

- (2) Once futures has run, check the process log to those RPAs that were processed successfully and those that failed to be consummated. RPAs that failed to processed will be routed to the Group Inbox.
- (3) To access the process log, go to US Federal HR Manager → Process Log (Federal) – Click F11 and type in GHR% in the Program Name the Log Date and click Cntrl F11.



DCPDS FURLOUGH USERS GUIDE Section 12 – Mass Return to Duty (NOA 292) 12. Mass Return to Duty (NOA 100) Image: Contraining Register in Processed Returns to Duty (Intal) Status Image: Contraining Register in Processed Returns to Duty (Intal) Status Image: Contraining Register in Processed Returns to Duty (Intal) Status Image: Contraining Register in Processed Returns to Duty (Intal) Status Image: Contraining Register in Processed Returns to Duty (Intal) Status Image: Contraining Register in Processed Returns to Duty (Intal) Status Image: Contraining Register in Processed Returns to Duty (Intal) Status Image: Contraining Register in Processed Returns to Duty (Intal) Status Image: Contraining Register in Processed Returns to Duty (Intal) Status Image: Contraining Register in Processed Returns to Duty (Intal) Status Image: Contraining Register in Processed Returns to Duty (Intal) Status Image: Contraining Register in Processed Returns to Duty (Intal) Status

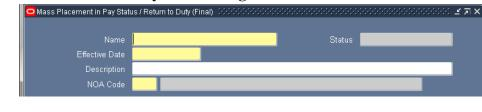
a. Mass Return to Duty (NOA 292) General Information

- (1) The Mass Return to Duty allows the user to generate mass actions for NOA 280 AND 292. This user's guide will deal only with returning an employee to duty (NOA 292) from a furlough (NOA 472).
- (2) Responsibilities this mass update is available through the following responsibilities:
 - (a) US Federal HR Manager
 - (b) CIVDOD Personnelist
- (3) There are two menu items that can be used to begin the Mass Return to Duty Process – Preview and Final – This guide is written with the user accessing the process from the Final Mass Return to Duty. To access the Mass Return to Duty, click on the Final Mass Return to Duty link from the Navigator screen.

Mass Actions : Mass Return to Duty

- Preview Mass Return to Duty
- Final Mass Return to Duty

b. Mass Return to Duty Process Region



Page 98 As of February 27, 2024

Section 12 – Mass Return to Duty (NOA 292)

- (1) Name required field input a unique name for the "Preview Mass Non Pay Status". Make a note of the name you type in as you will use it later in the querying the process.
- (2) Effective Date required field input the effective date of the return to duty
- (3) Description optional
- (4) NOA Code select one of the available NOA codes

Nature of A	Actions Decoder decoder decoder $ imes$
Find 2%	
Code	Description
280	Placement in Pay Status
292	RTD (Return To Duty)
	D
	Eind <u>OK</u> Cancel

c. Mass Return to Duty Process Source Criteria Region

- (1) Use any field identified in this area to further define which records will be used within the organization.
- (2) Selecting more than one field serves as an "AND" function.
- (3) Required fields one of the following fields is required

Source Criteria	
Organization	
Organization Hierarchy	
Organization Structure ID	
Office Symbol	
Personnel Office ID	
Agency Code/Subelement	
Assignment Status	
Work Schedule	
Unit ID Code	
Pas Code	
Servicing Region	
Delete Preview	Execute LACs / Remarks Processed Records Preview

- (a) Organization only one organization can be selected at a time
- (b) Organization Structure ID
- (c) Office Symbol
- (d) Personnel Office ID
- (e) Agency Code/Subelement
- (f) Assignment Status required

Page 99 As of February 27, 2024

ystem Statuses (PrinterPrinterPrinter)		>
ind <mark>%</mark>		
User Status	Personnel System Stat	Payroll System Status
Furlough	Suspend Assignment	Do not process
Furlough NTE	Suspend Assignment	Do not process
LWOP Workers' Compensation	Suspend Assignment	Do not process
Leave Without Pay Mil	Suspend Assignment	Do not process
Leave Without Pay NTE	Suspend Assignment	Do not process
Leave Without Pay US	Suspend Assignment	Do not process
Military Furlough	Suspend Assignment	Do not process
Non Pay	Suspend Assignment	Do not process
Suspend Assignment	Suspend Assignment	Do not process
Suspension Indefinite	Suspend Assignment	Do not process
Suspension NTE	Suspend Assignment	Do not process
•		
	Eind OK Car	ncel

(g) If one of the required fields is not selected the following error message will be displayed:



(4) Optional fields

- (a) Organizational Hierarchy
- (b) Work Schedule
- (c) PAS Code
- (d) UIC
- (e) Servicing Region

d. Mass Return to Duty Process LAC/Remarks

- Click the LACs/Remarks button to enter Legal Authority and Remarks. The Legal Authority Codes and Remarks window is displayed.
- (2) Enter any appropriate Remarks.
- (3) Save information by clicking on the floppy icon on the top of menu.

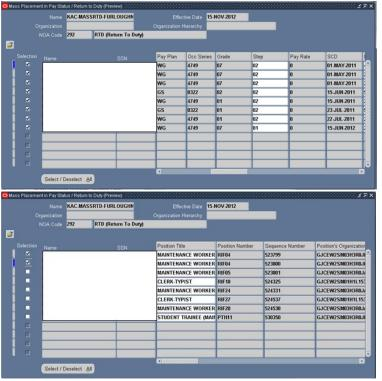
🛃 🏷 🗘 I 🧳			। 🌽 🗐 🏐 🧷 🦂 i 🛐 (
Legal Autho				
	de 1 DAM		Reg 630.101	
Co	de 2			
Remarks				Required
Code	Description	_		

Page 100 As of February 27, 2024

Section 12 – Mass Return to Duty (NOA 292)

e. Mass Return to Duty Process Preview Button

- (1) Click on "Preview" button in the lower right corner of the screen to review the records to make sure you have the correct data.
- (2) Select/deselect records
 - (a) default is set to select all records
 - (b) to deselect records click the select/deselect button twice, then click in the selection box to select records you want.



- (3) You can only change 3 columns in preview page
 - (a) "Position Title" changing the position title will automatically change all of the columns attributed to the position
 - 1. To change the Position Title, click in the Position Title field of the record you wish to change
 - 2. Key in the position title name and select from the available positions



Page 101 As of February 27, 2024

- (3) Step
- (4) Duty Station Code
- (4) Once all records have been updated/selected/deselected, click the yellow floppy disk icon and then the gray X in the upper right corner to return to the Mass Placement in Non-Pay Status/Furlough (Preview) window.

 \preceq \rtimes \times

(5) If changes are made to the employee records within DCPDS after the preview is built, you will need to delete the preview using the DELETE PREVEIW Button and re-execute the preview (PREVIEW Button) in order for records to be updated.

f. Mass Return to Duty Process Execute Button

Once you have reviewed all changes, you are now ready to process the mass furlough. Click on the on gray X in the upper right corner to return to the Mass Placement in Pay Status/Return to Duty (Final) window.

Name	KAC-MASSRTD-FURLOUGHNTE Status
Effective Date	15-NOV-2012
Description	
NOA Code	292 RTD (Return To Duty)
⊂Source Criteria	
Organization	
Organization Hierarchy	
Organization Structure ID	
Office Symbol	
Personnel Office ID	2228 1st Infantry Div Mech Ft Riley (2228)
Agency Code/Subelement	
Assignment Status	Furlough NTE
Work Schedule	
Unit ID Code	
Pas Code	
Servicing Region	
Delete Preview	Execute LACs / Remarks Processed Records Preview
Submitted Status	S
Status <mark>Submitted</mark>	
Note - 00000000000000000000000000000000000	
Note Dootdoopoodoood Mass Action Final F	Process successfully submitted, Request ID
Note Dootdoopoodoood Mass Action Final F	
Note Dootdoopoodoood Mass Action Final F	Process successfully submitted, Request ID

Section 12 – Mass Return to Duty (NOA 292)

Name	KAC-MASSRTE	-FURLOUGHNT	E Status	Processed	
Effective Date	15-NOV-2012				
Description					
NOA Code	<mark>292</mark> RTD (Re	eturn To Duty)			
Source Criteria					
Organization					
Organization Hierarchy					
Organization Structure ID					
- Office Symbol					
Personnel Office ID	2228 1st Infar	itry Div Mech F	t Riley (2228)		
gency Code/Subelement					
Assignment Status	Furlough NTE				
Work Schedule					
Unit ID Code					
Pas Code					
Servicing Region					
Servicing Region	Execute		Remarks Processed Rec	ords Preview	
Delete Preview	Egecute KAC-MASSRTD-FU		Remarks Processed Rec	ords Preview	
Delete Preview ss Executed Processes (Preview)	10000000000000	RLOUGHNTE	Remarks Processed Rec	ords Ereview	
Delete Preview ss Executed Processes (Preview) Mass Name	KAC-MASSRTD-FU	RLOUGHNTE	Remarks Processed Rec	ords Preview	
Delete Preview ss Executed Processes (Preview) Mass Name Mass Process Type	KAC-MASSRTD-FU	RLOUGHNTE	Remarks Processed Rec	ords Preview	
Delete Preview ss Executed Processes (Preview) Mass Name Mass Process Type Mass Return To Duty	KAC-MASSRTD-FU Mass Return To Du	IRLOUGHNTE Ity Effective Date 15-NOV-12	Position Tale MAINTENANCE WORKER	Position Number	Posit 5237
Delete Preview ss Executed Processes (Preview) Mass Name Mass Process Type Mass Return To Duty	KAC-MASSRTD-FU Mass Return To Du	IRLOUGHNTE	Position Tale	Position Number	Posi
Delete Preview ss Executed Processes (Preview) Mass Name Mass Process Type Mass Return To Duty	KAC-MASSRTD-FU Mass Return To Du	IRLOUGHNTE Ity Effective Date 15-NOV-12	Position Tale MAINTENANCE WORKER	Position Number	Posit 5237
Delete Preview ss Executed Processes (Preview) Mass Name Mass Process Type Mass Return To Duty	KAC-MASSRTD-FU Mass Return To Du	IRLOUGHNTE Ity Effective Date 15-NOV-12	Position Tale MAINTENANCE WORKER	Position Number	Posit 5237
Delete Preview ss Executed Processes (Preview) Mass Name Mass Process Type Mass Return To Duty	KAC-MASSRTD-FU Mass Return To Du	IRLOUGHNTE Ity Effective Date 15-NOV-12	Position Tale MAINTENANCE WORKER	Position Number	Posit 5237
Delete Preview ss Executed Processes (Preview) Mass Name Mass Process Type Mass Return To Duty	KAC-MASSRTD-FU Mass Return To Du	IRLOUGHNTE Ity Effective Date 15-NOV-12	Position Tale MAINTENANCE WORKER	Position Number	Posit 5237
Delete Preview ss Executed Processes (Preview) Mass Name Mass Process Type Mass Return To Duty	KAC-MASSRTD-FU Mass Return To Du	IRLOUGHNTE Ity Effective Date 15-NOV-12	Position Tale MAINTENANCE WORKER	Position Number	Posit 5237
Delete Preview ss Executed Processes (Preview) Mass Name Mass Process Type Mass Return To Duty	KAC-MASSRTD-FU Mass Return To Du	IRLOUGHNTE Ity Effective Date 15-NOV-12	Position Tale MAINTENANCE WORKER	Position Number	Posit 5237
Delete Preview ss Executed Processes (Preview) Mass Name Mass Process Type Mass Return To Duty	KAC-MASSRTD-FU Mass Return To Du	IRLOUGHNTE Ity Effective Date 15-NOV-12	Position Tale MAINTENANCE WORKER	Position Number	Posit 5237

g. Mass Return to Duty Process Log

h. Mass Return to Duty Process Consummation of RPAs_– Futures must be executed for the NPAs to be consummated and HR updated. Futures will normally process overnight. See your system's administrative, if the NPAs are needed prior to normal overnight processing.

Page 103 As of February 27, 2024

13. CRT/SCR/PR

Type & #			Delivery	
(SCR/CRT/PR)	Component #	Title	Date	Remarks
SCR 11-125227-DLA	DLA-11-0075	Mass Furlough Indicator	12/4/2011	(1) Remove Pay Cap code from the
		Code Process		Mass Non Pay Duty Status Process
				(2) Remove dbug code/main cursor
				(3) Process Log changes
				(4) Pay Plan requirements
				(5) Add new interfaces
				(6) Exclude specific records
				(7) Add UIC/PAS and Servicing Region
				to the selection criteria
				(8) Do not create an RPA for employees
				in a LWOP Status.
CRT 11-125014-DoD	CPMS-11-0061 - 03/08/2011	Mass Non Duty Status	3/16/2011	(1) Create a new DDF and Data
		(Furlough) Process Update		Elements to identify Furlough
				Indicator Codes
				(2) Create a mass process called "Mass
				Furlough Indicator Process"
CRT 12-126187-DoD	CPMS-12-0006 - 01/05/2012	Mass Furlough Indicator	5/13/2012	(1) Furlough Indicator Code Value
		Code Update		Change
				(2) Mass Furlough Indicator Process
				Change

Type & #			Delivery	
(SCR/CRT/PR)	Component #	Title	Date	Remarks
CRT 12-127082-DoD	CPMS-12-0218 - 09/10/2012	New Furlough Indicator Functionality	11/11/2012	 Hide the Oracle Furlough Indicator Changes to the Furlough Indicator EIT Change the Mass Furlough Indicator Process Create a mass process called "Mass Furlough Indicator Update Process" Self Service Updates Change the Mass Non Pay Duty Status Process
CRT 13-127268-DoD	CPMS-12-0257-10/23/2012	CSU - Furlough Indicator	12/30/2012	Modified CSU as a result of 11-125227- DLA, 12-126187-DoD and 12-127082- DoD
CRT 13-127296-DoD	CPMS-12-0262 – 11/1/2012	Furlough Indicator Modifications	12/2/2012	 Add the ability to process a correction to the 472 through the Mass Furlough Indicator – Pay500 Process Modify the Mass Furlough Indicator – Pay500 to exclude non-pay status records Remove the Furlough Action Effective Date from the employee record when processing a Mass Furlough Indicator – Pay500 Cancellation or Return to Duty Action Change the location of the Preview and Execute Buttons Change the order of appears in the Navigation Screen

Type & #			Delivery	
(SCR/CRT/PR)	Component #	Title	Date	Remarks
CRT 13-127432-DoD	CPMS-12-0298 - 12/10/2012	Modify the Pay500 to	2/11/2013	
		Exclude NOA 471		Pay500 when processing a NOA
				471, correction to a NOA 471 or
				cancellation NOA 471
CRT 13-127555-DoD	CPMS-13-0015 - 01/18/2013	Furlough Indicator – New	2/1/2013	(1) Add a new value to the
		Lookup Value		GHR_US_FURLOUGH_IND
				Lookup Table
CRT 13-127570-DoD	CPMS-13-0017 - 01/25/2013	Non-continuous Furlough	4/7/2013	(1) Add three data elements used to
		Modifications		track a non-continuous furlough
				(2) Add the data elements to the manual
				NOA 471
				(3) Modify Remark M73 from a date to
				a three insertion fields – 150
				characters each
				(4) Change the Mass Non Pay Duty
				Status Process
				(5) Create a new mass process called
				"Mass Load Non-Continuous
				Furlough Dates"
CRT 13-127682-DoD	CPMS-13-0039 - 02/26/2013	Modify PAD Interface and	4/7/2013	
		Additional Leave Info DDF		Furlough Used PP
				(2) Add Furlough Used PP to the
				Additional Leave Info DDF
				(3) Create new data element called
				Furlough Accumulated Hours to the
				Additional Leave Info DDF

Type & #			Delivery	
(SCR/CRT/PR)	Component #	Title	Date	Remarks
CRT 13-127711-DoD	CPMS-13-0046 - 3/5/2013	Non-continuous Furlough New Remark	4/7/2013	Table (FR1)
				(2) Associate the new remark with NOA 471
				(3) Apply business rules in the Mass Non Pay Duty Status Process
CRT 13-127712-DoD	CPMS-13-0047 – 3/5/2013	Modify Self-Service – Furlough	4/7/2013	(1) Add Furlough Hours & Furlough Accumulated Hours
				(2) Add Furlough Start Date, Furlough End Date and Furlough Hours
CRT 13-127816-DoD	CPMS-13-0068 - 3/29/2013	Non-Pay/Non Duty Status	4/7/2013	
		Remark Modifications		Remarks B71 and B72
				(2) GPPA Update 62 – Adds reference to Remark M75
TD 18129		Hide Furlough Indicator	6/28/2013	Hid the Furlough Indicator Region from
		Region from My Workplace		My Workplace
CRT 13-128192-DoD	CPMS-13-0165-7/1/2013	Mass Non-Pay Non Duty	7/3/2013	
		Status – Furlough DCIPS		Mass Non Pay Duty Status process, if the
		LAC		Intel Position Ind = "2", when the RPA is created and the NPA processed, update
				the LAC to "USM" and the LAC
				description to "10 U.S.C. 1601".
CRT 13-127920-DoD		Upload DCPDS Furlough Users Guide into Tnkerbell		
CRT 13-127291-DoD	CPMS-13-0167-7/2/2013	Replace the DCPDS Furlough	7/19/2013	Replaced the DCPDS Furlough Users
		Users Guide on Tnkrbell		Guide on Tnkrbell with current version
				dated 7/7/2013
CRT 13-128275-DoD		Hide Oracle Non-Continuous	9/29/2013	
		Furlough Data Elements		Furlough data elements added by Oracle.
				DoD has created a special DDF to store

Section 13 – CRT/SCR/PR

Type & # (SCR/CRT/PR)	Component #	Title	Delivery Date	Remarks
				the furlough data elements. Please forward to Lockheed
CRT 13-128469-DoD		Modify the Pay500 to Exclude NOA 472 and NOA 292 following a NOA 472		
CRT 14-128489-DoD	CPMS-13-0269-10/28/2013	Modify the CIVDOD_FURLOUGH_EX CEPTED_IND Lookup Table to include POMA 2014	10/11/2013	Modify the CIVDOD_FURLOUGH_EXCEPTED_I ND Lookup Table to add the following lookup code: 3 – Pay our Military Act (POMA) - 2014
CRT 14-128513-DoD	CPMS-13-0280-10/16/2013	Update Furlough Processing Documentation on Tnkrbell	10/17/2013	
CRT 13-128477-LM	Patch 17467702	Oracle September 2013 Legislative Patch 17467702	12/1/2013	DCPDS modified to no longer change the Assignment Effective Start Date when NOA 471 is processed.
CRT 13-128201-DoD		Replace the DCPDS Furlough Users Guide in Tinkerbell		
CRT 13-128469-DoD		Modify the Pay500 to Exclude NOA 472 and NOA 292 following a NOA 472		
CRT 15-129929-DoD	DCPAS-14-0295-12/5/2014	Furlough Remarks – FR1 and M75 Changes	3/29/2015	(1) End-Date Remark FR1 effective 9/30/2013

As of February 27, 2024

Type & #			Delivery	
(SCR/CRT/PR)	Component #	Title	Date	Remarks
				(2) Modify the manual Non-Pay Duty
				Status RPA Process to use Remark
				M75 instead of FR1
				(3) Modify the Mass Non-Pay Duty
				Status RPA Process to use Remark
				M75 instead of Remark FR1
CRT 15-131613-DoD	DCPAS-15-0313-9/25/2015	Furlough - Change Furlough		Change the Furlough Accumulated Hours
		Accumulated Hours to Zero		to Zero for PP Ending 22Mar2014 and all
		for PP Ending 19Oct2013		pay periods forward to current pay period
CRT 15-131614-DoD	DCPAS-15-0314-9/25/2015	Furlough - End Date Furlough		End-date the Furlough Excepted
		Exception Code for POMA		Indicator Code for Furlough on the
		2014		CIVDOD_FURLOUGH_EXCEPTED_I
		-		ND Lookup Table
CRT 15-129833-DoD		SSN Reduction in DCPDS		
		Mass Processes – Task #2 –		
		Update 10 Mass Processes		
SCR 15-131258-DoD	DCPAS-15-0193-6/25/2015	Furlough Indicator –	8/21/2016	
		Shutdown vs Administrative		
		Furlough		
SCR 16-131785-ARM		ARM-Add Furlough Indicator		
		DDF to CIVDOD Reconstruct		
		History		
CRT 21-140464-DoD	DMDC-21-0149-09/27/2021	Shutdown Furlough Excepted	10/8/2021	
		Indicator Table Update		

Section 14 – Glossary of Changes

14. Glossary of Changes

Section 14 – Glossary of Changes

Page 111 As of February 27, 2024

DCPDS FURLOUGH USERS GUIDE INDEX

Title	Section #	Page #
DCPDS Furlough General Information	1.	4
Purpose	1.a.	4
Furlough Resources	1.b.	4
Reasons for Furlough	1.c.	4
Guide to Processing Personnel Actions (GPPA) Instructions	1.d.	6
DCPDS Functionality	1.e.	8
Steps to Processing a Furlough	1.f.	10
DCPDS Employee Statuses	2.	13
Assignment Effective Start Date	3.	13
Furlough Indicator EIT	4.	14
Furlough Indicator EIT General Information	4.a.	15
Furlough Indicator EIT Tables	4.b.	14
Shutdown Furlough Indicator Data Element	4.c.	17
Shutdown Furlough Excepted Indicator Data Element	4.d.	18
Shutdown Furlough Exempt Indicator Data Element	4.e.	19
Administrative Furlough Indicator Data Element	4.f.	21
Administrative Furlough Excepted Indicator Data Element	4.g.	22
Furlough Indicator – Pay500 Data Element	4.h.	23
Furlough Action Effective Date Data Element	4.i.	24
Furlough NTE Date Data Element	4.j.	24
Furlough Start Date – Non-continuous Furlough Data Element	4.k.	25
Furlough End Date – Non-continuous Furlough Data Element	4.1.	25
Furlough Hours – Non-continuous Furlough Data Element	4.m.	26
Additional Leave Info EIT	5.	27
Additional Leave Info EIT General Information	5.a.	27
Furlough Used PP	5.b.	27
Furlough Accumulated Hours	5.c.	27
Furlough Indicator RPA Update EIT	6.	28
Furlough Indicator RPA Update EIT	6.a.	28
RPA Families	6.b.	28
Furlough Indicator RPA Update EIT Business Rules	6.c.	28
Mass Furlough Process	7.	32
Mass Furlough Process General Information	7.a.	32
Furlough Indicator Mass Update Process General Information	7.b.	32
Furlough Indicator Mass Upload Process	7.c.	33
Furlough Indicator Mass Upload Process General Information	7.c.(1)	33
Mass Furlough Indicator Process File Format	7.c.(2)	33

Index

Page 112 As of February 27, 2024

Title	Section #	Page #
Mass Furlough Indicator Mass Upload Page	7.c.(3)	34
Executing the Process	7.c.(4)	34
Process Log Entries	7.c.(5)	35
Population of the Furlough Indicator Mass Update Process	7.c.(6)	38
Preview Screen		
Furlough Indicator Mass Update Process	7.d.	39
Furlough Indicator Mass Update Process General Information	7.d.(1)	39
Furlough Indicator Mass Update Process Region	7.d.(2)	39
Furlough Indicator Mass Update Process Selection Criteria Region	7.d.(3)	41
Furlough Indicator Mass Update Process Preview Button	7.d.(4)	42
Furlough Indicator Mass Update Process Execute Button	7.d.(5)	47
Furlough Indicator Mass Update Process Log	7.d.(6)	47
Non Pay/Duty RPA (Manual RPA Process)	8.	50
Legal Authority Codes that apply to both NOA 471 and 472	8.a.	50
NOA 471 – Furlough (Non-continuous Furlough)	8.b.	50
NOA 472 – Furlough (Continuous Furlough)	8.c.	54
Remarks for NOA 471 and NOA 472	8.d.	56
Mass Furlough Process – Pay500 Only	9.	57
Mass Furlough Process – Pay500 Only General Information	9.a.	57
Purpose of the Mass Furlough Process – Pay500 Only	9.a.(1)	57
Cancellation/Return to Duty Action (RTD)	9.a.(2)	57
Automatic Record Selection	9.a.(3)	57
Types of Actions	9.a.(4)	58
Navigation Screen for the Mass Furlough Process – Pay500 Only	9.a.(5)	58
Mass Furlough Process – Pay 500 Region	9.b.	59
Mass Furlough Process – Pay500 Only Selection Criteria Region	9.c.	60
Mass Furlough Process – Pay500 Only Preview Button	9.d.	61
Mass Furlough Process – Pay500 Only Execute Button	9.e.	64
Mass Furlough Process – Pay00 Only Process Log	9.f.	67
Pay500 Screenshots	9.g.	68
Mass Load Non-Continuous Furlough Dates Process	10.	70
Mass Load Non-Continuous Furlough Dates Process General	10.a.	70
Information		
Mass Load Non-Continuous Furlough Dates Upload File	10.b.	70
Mass Load Non-Continuous Furlough Dates Page	10.c.	71
Mass Non Pay Duty Status Process (NOA 471 and 472)	11.	76
Mass Non Pay Duty Status Process General Information	11.a	76
Mass Non Pay Duty Status Process Region	11.b.	78
Mass Non Pay Status Process Source Criteria Region	11.c.	81
Mass Non Pay Duty Status Process LACs/Remarks	11.d.	83
Mass Non Pay Duty Status Preview Button	11.e.	86
Mass Non Pay Duty Status Execute Button	11.f.	92
Mass Non Pay Duty Status Process Log	11.g.	94
Mass Non Pay Duty Status Process Consummation of RPAs	11.h.	97

Page 113 As of February 27, 2024

Title	Section #	Page #
Mass Return to Duty (NOA 292)	12.	98
Mass Return to Duty (NOA 292) General Information	12.a.	98
Mass Return to Duty Process Region	12.b.	98
Mass Return to Duty Source Criteria Region	12.c.	99
Mass Return to Duty LACs/Remarks	12.d.	100
Mass Return to Duty Preview Button	12.e.	101
Mass Return to Duty Execute Button	12.f.	102
Mass Return to Duty Process Log	12.g.	103
Mass Return to Duty Consummation of RPAs	12.h.	103
CRT/SCR/PR	13.	104
Glossary of Changes	14.	110

Page 114 As of February 27, 2024

Index